

ELECTRIC VEHICLE DATA ANALYSIS

TOTAL VEHICLES
150,416

AVG ELECTRIC RANGE
67.83 Miles

TOTAL BEV VEHICLES
116,746
% of Total : 77.6%

Total PHEV Vehicles
33,670
% of Total : 22.4%



(CAFV) Eligibility
All

EV Type
All

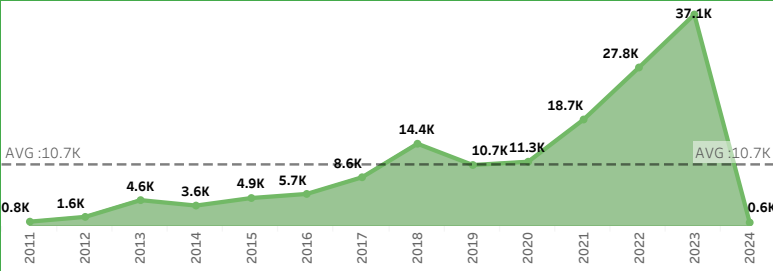
Model
All

State
All

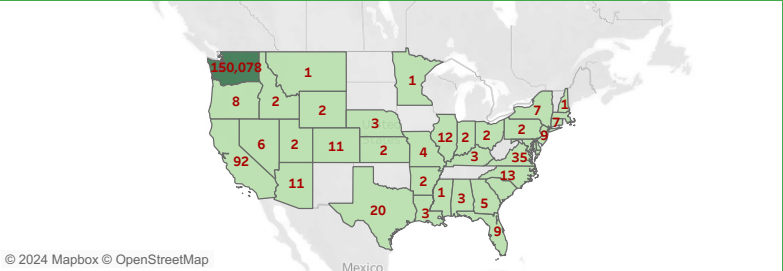
Model Year
All

DASHBOARD 2

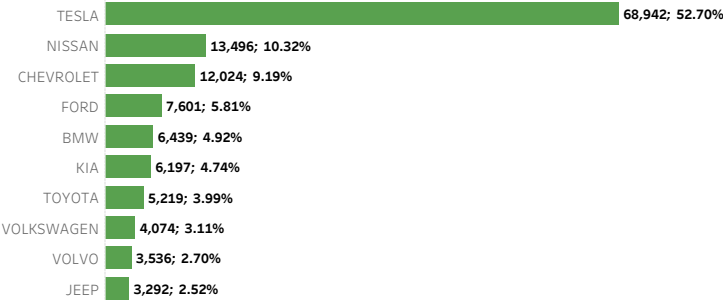
Total Vehicles by Model Year



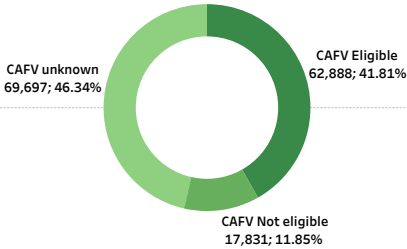
Total Vehicles by State



Top 10 Total Vehicles by Make



Total Vehicles by CAFV Eligibility



ELECTRIC VEHICLE DATA ANALYSIS

TOTAL VEHICLES
150,416

AVG ELECTRIC RANGE
67.83 Miles

TOTAL BEV VEHICLES
116,746
% of Total : 77.6%

Total PHEV Vehicles
33,670
% of Total : 22.4%



(CAFV) Eligibility
All

EV Type
All

Model
All

State
All

DASHBOARD 1

Top 10 Total Vehicles by Model

Model	Make	EV Type	Total Vehicles	% of Total Vehicle
MODEL Y	TESLA	Battery Electric Vehicle	28,502	18.95%
MODEL 3	TESLA	Battery Electric Vehicle	27,708	18.42%
LEAF	NISSAN	Battery Electric Vehicle	13,186	8.77%
MODEL S	TESLA	Battery Electric Vehicle	7,611	5.06%
BOLT EV	CHEVROLET	Battery Electric Vehicle	5,732	3.81%
MODEL X	TESLA	Battery Electric Vehicle	5,114	3.40%
VOLT	CHEVROLET	Hybrid Electric Vehicle	4,890	3.25%
ID.4	VOLKSWAGEN	Battery Electric Vehicle	2,999	1.99%
NIRO	KIA	Battery Electric Vehicle	1,854	1.23%
		Hybrid Electric Vehicle	1,022	0.68%
PACIFICA	CHRYSLER	Hybrid Electric Vehicle	2,642	1.76%
WRANGLER	JEEP	Hybrid Electric Vehicle	2,629	1.75%
MUSTANG MACH-E	FORD	Battery Electric Vehicle	2,619	1.74%
PRIUS PRIME	TOYOTA	Hybrid Electric Vehicle	2,526	1.68%
X5	BMW	Hybrid Electric Vehicle	2,068	1.37%
I3	BMW	Battery Electric Vehicle	592	0.39%
		Hybrid Electric Vehicle	1,325	0.88%
FUSION	FORD	Hybrid Electric Vehicle	1,829	1.22%
EV6	KIA	Battery Electric Vehicle	1,644	1.09%
IONIQ 5	HYUNDAI	Battery Electric Vehicle	1,638	1.09%
C-MAX	FORD	Hybrid Electric Vehicle	1,546	1.03%
RAV4 PRIME	TOYOTA	Hybrid Electric Vehicle	1,525	1.01%
R1T	RIVIAN	Battery Electric Vehicle	1,357	0.90%



EV STORY

EV Story

DASHBOARD 1	DASHBOARD 2	TOTAL VEHICLES	AVG ELECTRIC RANGE	TOTAL BEV VEHICLES	TOTAL PHEV VEHICLES
-------------	-------------	----------------	--------------------	--------------------	---------------------

ELECTRIC VEHICLE DATA ANALYSIS

TOTAL VEHICLES 150,416	AVG ELECTRIC RANGE 67.83 Miles	TOTAL BEV VEHICLES 116,746 % of Total : 77.6%	Total PHEV Vehicles 33,670 % of Total : 22.4%
---------------------------	-----------------------------------	---	---



(CAFV) Eligibility
All

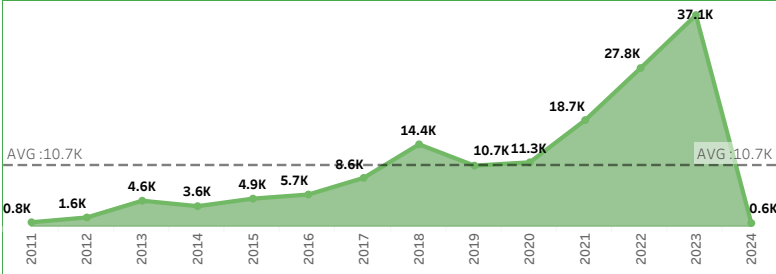
EV Type
All

Model
All

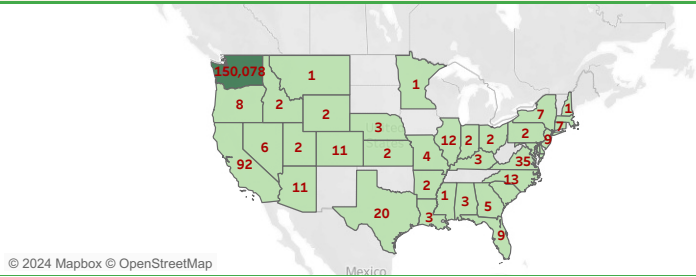
State
All

Model Year
All


Total Vehicles by Model Year



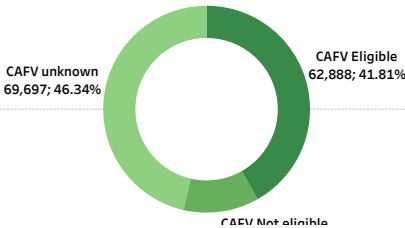
Total Vehicles by State



Top 10 Total Vehicles by Make



Total Vehicles by CAFV Eligibility



EV Story

DASHBOARD 1

DASHBOARD 2

TOTAL VEHICLES

AVG ELECTRIC RANGE

TOTAL BEV VEHICLES

TOTAL PHEV VEHICLES

ELECTRIC VEHICLE DATA ANALYSIS

TOTAL VEHICLES
150,416

AVG ELECTRIC RANGE
67.83 Miles

TOTAL BEV VEHICLES
116,746
% of Total : 77.6%

Total PHEV Vehicles
33,670
% of Total : 22.4%



(CAFE) Eligibility
All

EV Type
All

Model
All

State
All

Top 10 Total Vehicles by Model

Model	Make	EV Type	Total Vehicles	% of Total Vehicle
MODEL Y	TESLA	Battery Electric Vehicle	28,502	18.95%
MODEL 3	TESLA	Battery Electric Vehicle	27,708	18.42%
LEAF	NISSAN	Battery Electric Vehicle	13,186	8.77%
MODEL S	TESLA	Battery Electric Vehicle	7,611	5.06%
BOLT EV	CHEVROLET	Battery Electric Vehicle	5,732	3.81%
MODEL X	TESLA	Battery Electric Vehicle	5,114	3.40%
VOLT	CHEVROLET	Hybrid Electric Vehicle	4,890	3.25%
ID.4	VOLKSWAGEN	Battery Electric Vehicle	2,999	1.99%
NIRO	KIA	Battery Electric Vehicle	1,854	1.23%
		Hybrid Electric Vehicle	1,022	0.68%
PACIFICA	CHRYSLER	Hybrid Electric Vehicle	2,642	1.76%
WRANGLER	JEEP	Hybrid Electric Vehicle	2,629	1.75%
MUSTANG MACH-E	FORD	Battery Electric Vehicle	2,619	1.74%
PRIUS PRIME	TOYOTA	Hybrid Electric Vehicle	2,526	1.68%
X5	BMW	Hybrid Electric Vehicle	2,068	1.37%
I3	BMW	Battery Electric Vehicle	592	0.39%
		Hybrid Electric Vehicle	1,325	0.88%
FUSION	FORD	Hybrid Electric Vehicle	1,829	1.22%
EV6	KIA	Battery Electric Vehicle	1,644	1.09%
IONIQ 5	HYUNDAI	Battery Electric Vehicle	1,638	1.09%
C-MAX	FORD	Hybrid Electric Vehicle	1,546	1.03%
RAV4 PRIME	TOYOTA	Hybrid Electric Vehicle	1,525	1.01%
R1T	RIVIAN	Battery Electric Vehicle	1,357	0.90%



EV STORY

EV Story

DASHBOARD 1	DASHBOARD 2	TOTAL VEHICLES	AVG ELECTRIC RANGE	TOTAL BEV VEHICLES	TOTAL PHEV VEHICLES
-------------	-------------	----------------	--------------------	--------------------	---------------------

TOTAL VEHICLES
150,416

EV Story

DASHBOARD 1	DASHBOARD 2	TOTAL VEHICLES	AVG ELECTRIC RANGE	TOTAL BEV VEHICLES	TOTAL PHEV VEHICLES
-------------	-------------	----------------	--------------------	--------------------	---------------------

AVG ELECTRIC RANGE
67.83 Miles

EV Story

DASHBOARD 1	DASHBOARD 2	TOTAL VEHICLES	AVG ELECTRIC RANGE	TOTAL BEV VEHICLES	TOTAL PHEV VEHICLES
-------------	-------------	----------------	--------------------	--------------------	---------------------

TOTAL BEV VEHICLES
116,746
% of Total : 77.6%

EV Story

DASHBOARD 1	DASHBOARD 2	TOTAL VEHICLES	AVG ELECTRIC RANGE	TOTAL BEV VEHICLES	TOTAL PHEV VEHICLES
-------------	-------------	----------------	--------------------	--------------------	---------------------

Total PHEV Vehicles

33,670

% of Total : 22.4%