

# OLA Data Analysis Dashboard

AVG Cost/Km

11.24

AVG Commission

38.11

AVG Distance

15.52

Total Revenue

10.16M

Net Revenue

8.64M

Cash

Online

Vehicle Type

Auto

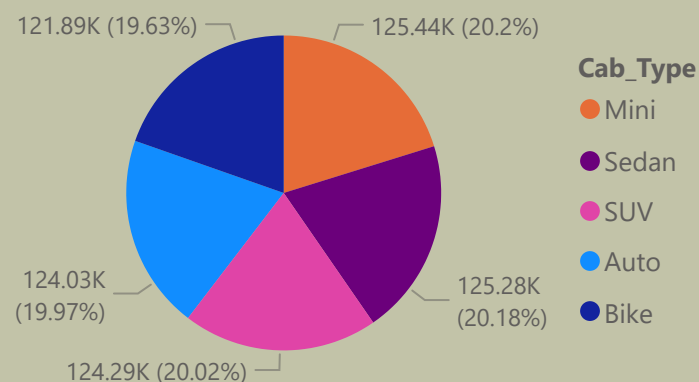
Bike

Mini

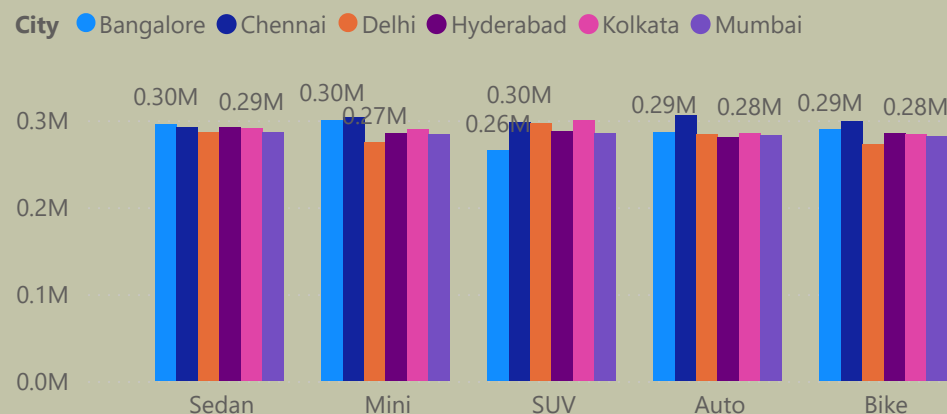
Sedan

SUV

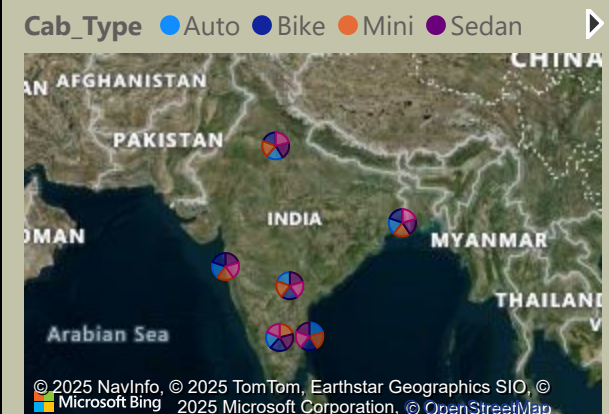
## Distance by Cab\_Type



## Net Revenue by Cab\_Type and City



## Total Revenue by City and Cab\_Type



## Cost per km by City



## Net Revenue by Time\_of\_Day and Cab\_Type

