

# HR ANALYTICS DASHBOARD

Count of  
Employee  
1416

Attrition Count  
229

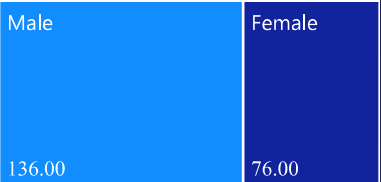
Attrition Rate  
16.2%

Average Age  
37

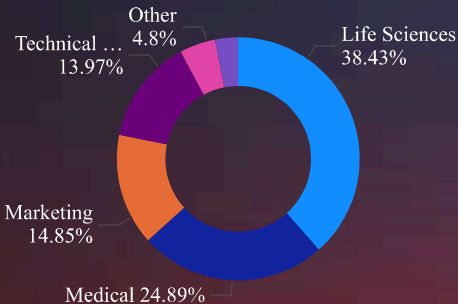
Average Income  
6.5K

Years at Company  
7

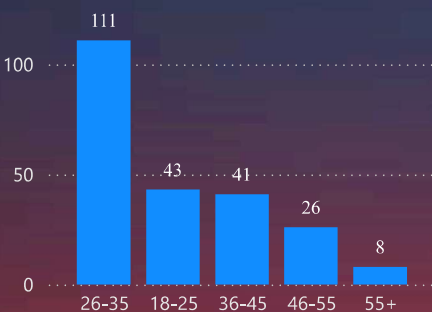
## Attrition By Gender



## Sum of AttritionCount by EducationField




## Attrition By Age Group



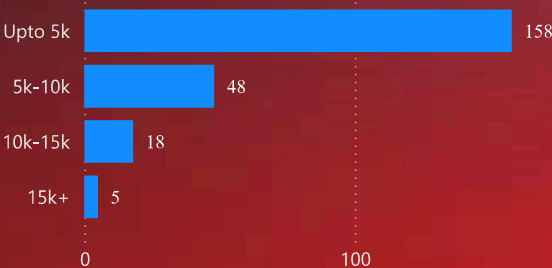
## Attrition by Job Role

JobRole	1	2	3	4
Healthcare Representative	2.00	2.00	1.00	4.00
Human Resources	5.00	2.00	3.00	2.00
Laboratory Technician	18.00	8.00	21.00	13.00
Manager	1.00	2.00	1.00	1.00
Manufacturing Director	2.00	2.00	3.00	2.00
Research Director	0.00	1.00	1.00	0.00
Research Scientist	11.00	10.00	14.00	9.00
Total	62.00	46.00	71.00	50.00

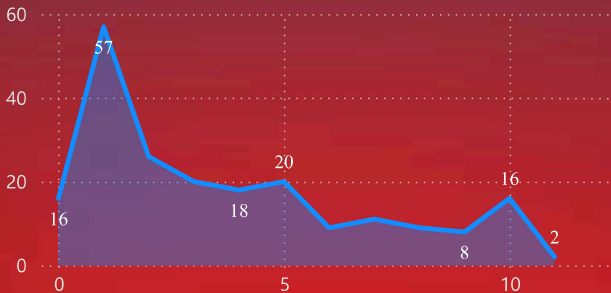
## Department



## Attrition By Salary Slab



## Attrition By Years at company



## Attrition By Job Role

