

INVENTORY AND SUPPLY CHAIN MANAGEMENT

34.1

Warehouse Utilization

15.6

DAYS SALES OF INV...

23.5

INVENTORY TURN ...

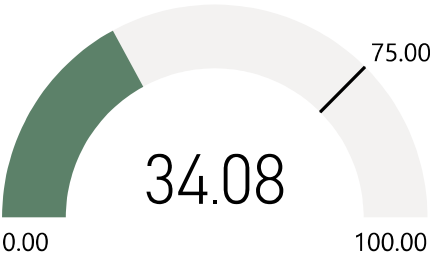
Region

All

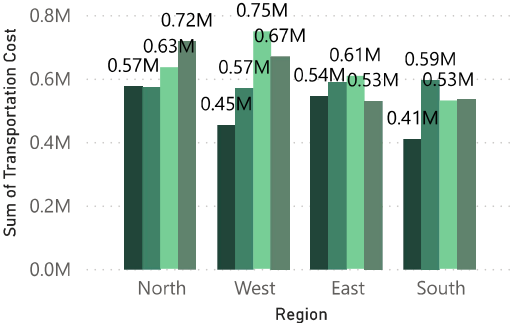
Category

All

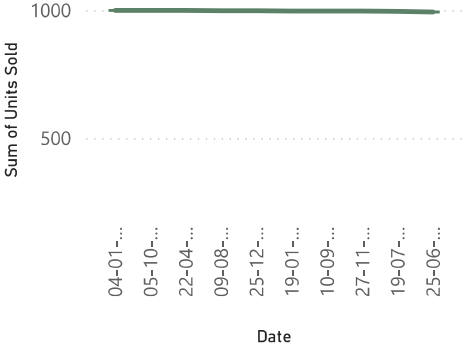
Warehouse Utilization



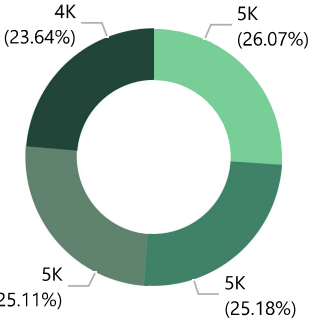
Sum of Transportation Cost by Region and Category



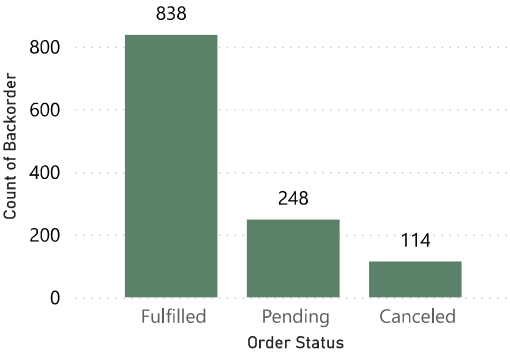
Sum of Units Sold by Date



Sum of Lead Time (Days) by Category



Count of Backorder by Order Status



Sum of Inventory Level by Category

