

# Credit Card Transaction Report

Q4

Q3

Q2

Q1

Week Start Date

All

Revenue

55M

Total  
Transaction

45M

Interest Earned

7.84M

Transactions  
Count

656K

Card_Category	Sum of Revenue	Sum of Total_Trans_Amt	Sum of Interest_Earned
Blue	46139398	36957875	64,95,887.74
Silver	5586332	4586746	8,12,081.28
Gold	2454072	2024078	3,73,784.16
Platinum	1135608	953314	1,61,629.05
Total	55315410	44522013	78,43,382.23

QTR Revenue and Sum of Total\_Trans\_Amt by Qtr

Sum of Revenue Sum of Total\_Trans\_Amt



F

M

Silver

Blue

Gold

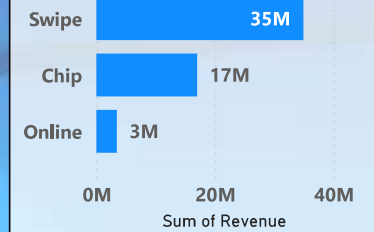
Platinum

Low

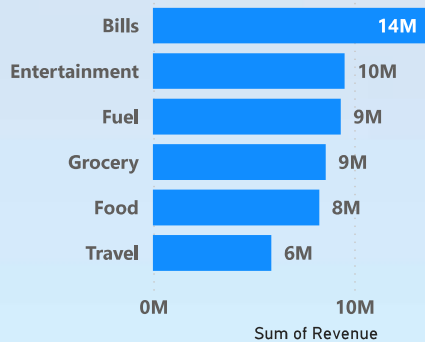
Med

High

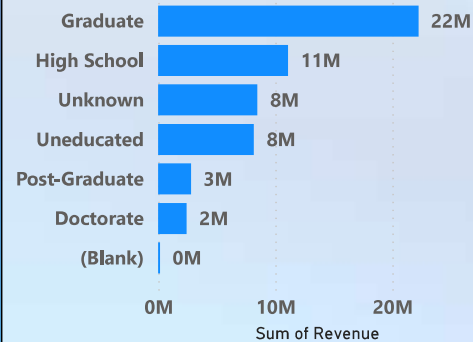
Revenue by Chip Use



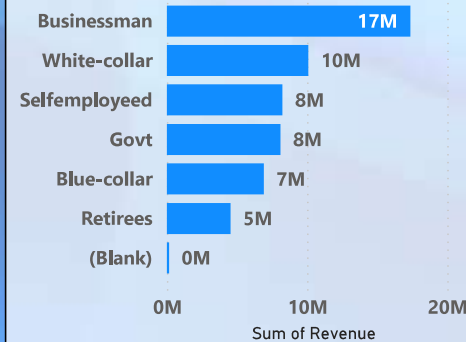
Revenue by ExpenditureType



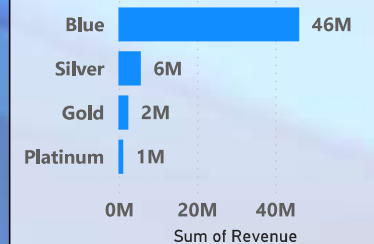
Revenue by Education\_Level



Revenue by Customer\_Job



Revenue by Card Type



# Credit Card Customer Report

Revenue

55M

Total Transaction

45M

Income

575M

Cust. Satisfaction

3.19

Q4

Q3

Q2

Q1

Week Start Date

All

M

F

F

M

Low

Med

High

Silver

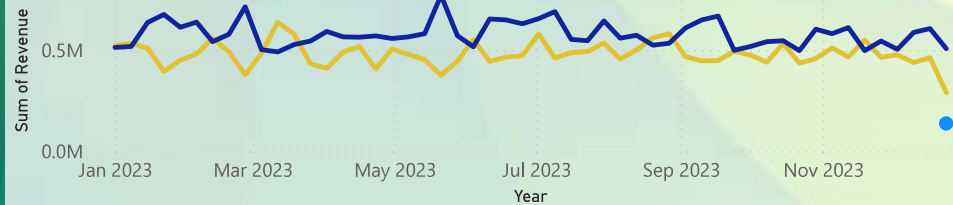
Blue

Gold

Platinum

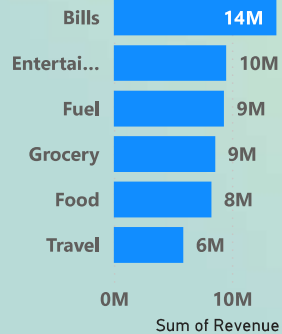
Sum of Revenue by Year, Quarter, Month, Day and Gender

Gender ● (Blank) ● F ● M

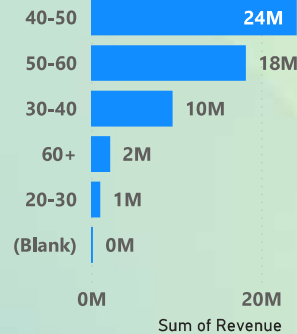


Card_Category	Sum of Revenue	Sum of Total_Trans_Amt	Sum of Interest_Earned
Blue	46139398	36957875	64,95,887.74
Silver	5586332	4586746	8,12,081.28
Gold	2454072	2024078	3,73,784.16
Platinum	1135608	953314	1,61,629.05
<b>Total</b>	<b>55315410</b>	<b>44522013</b>	<b>78,43,382.23</b>

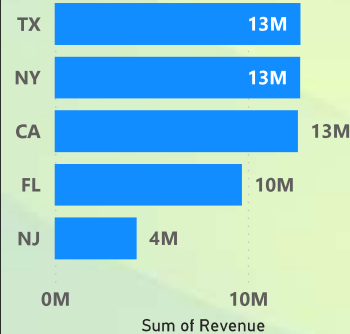
Revenue by ExpenditureType



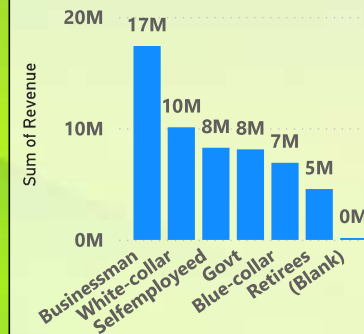
Revenue by Age Group



Revenue by State



Revenue by Job



Revenue by Education

