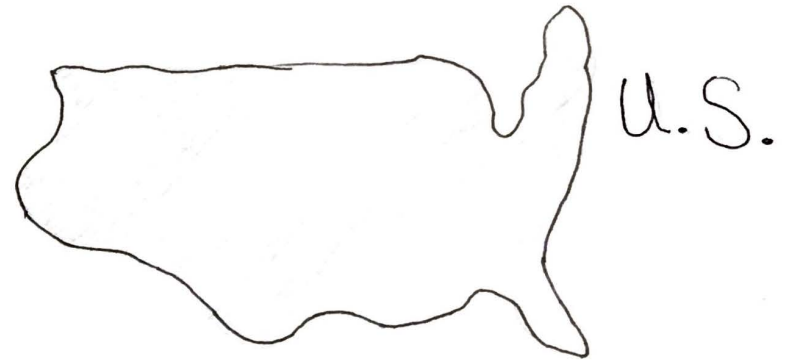



Major Studio - Option #2


Access to Electricity 1990 vs 2015



Afghanistan



U.S.




Data variable used: "Access to Electricity (% of total pop.)"

Major Studio Option 3

G8 energy consumption VS Renewable Output 2015

% of energy Consumed % of Renewable Output

France



Germany



Russia



Italy



Canada



United Kingdom



Japan



U.S.



↗ Different
↖ Colours

Data Source: worldbank