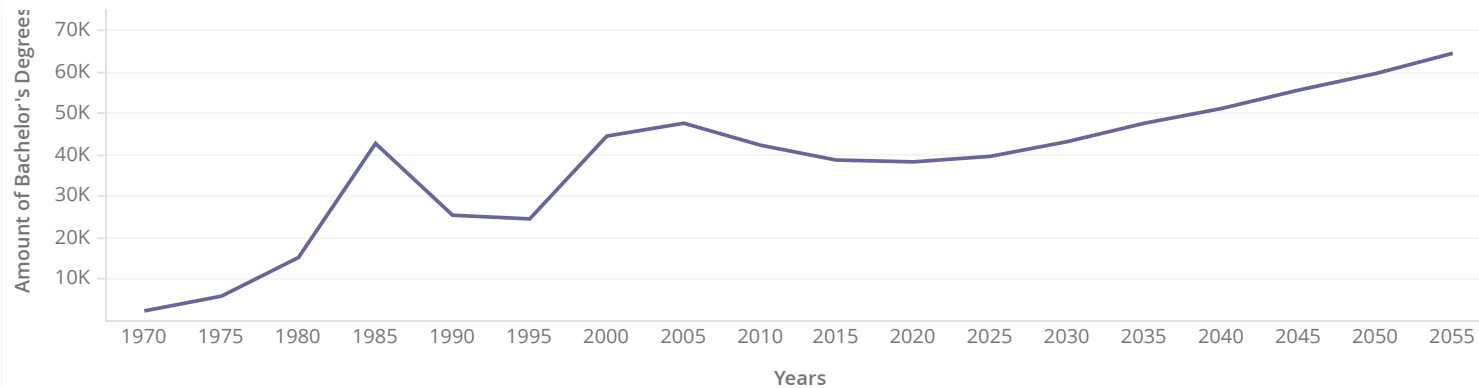
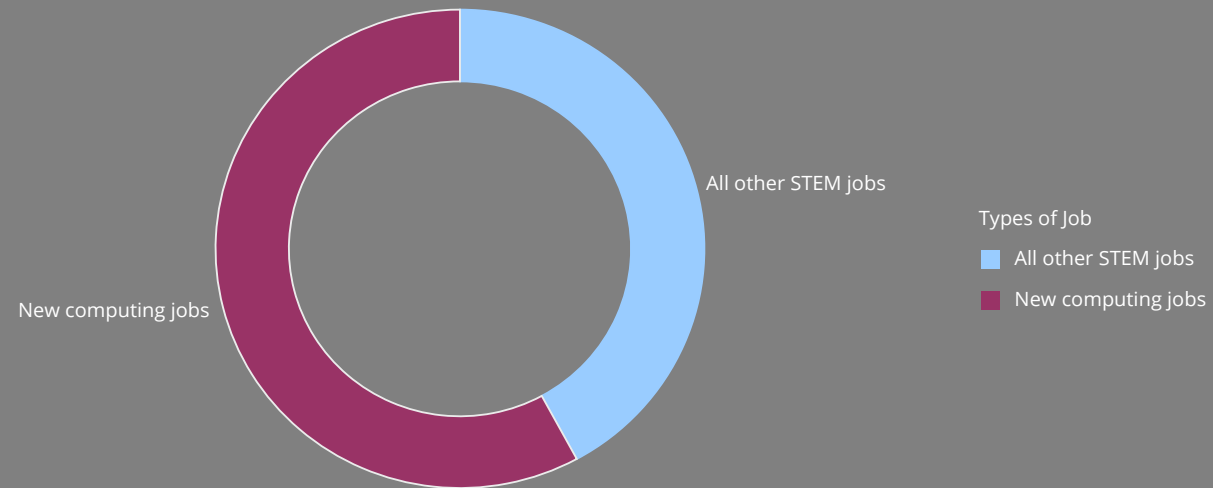


Increase of employment by 2026

13.7%

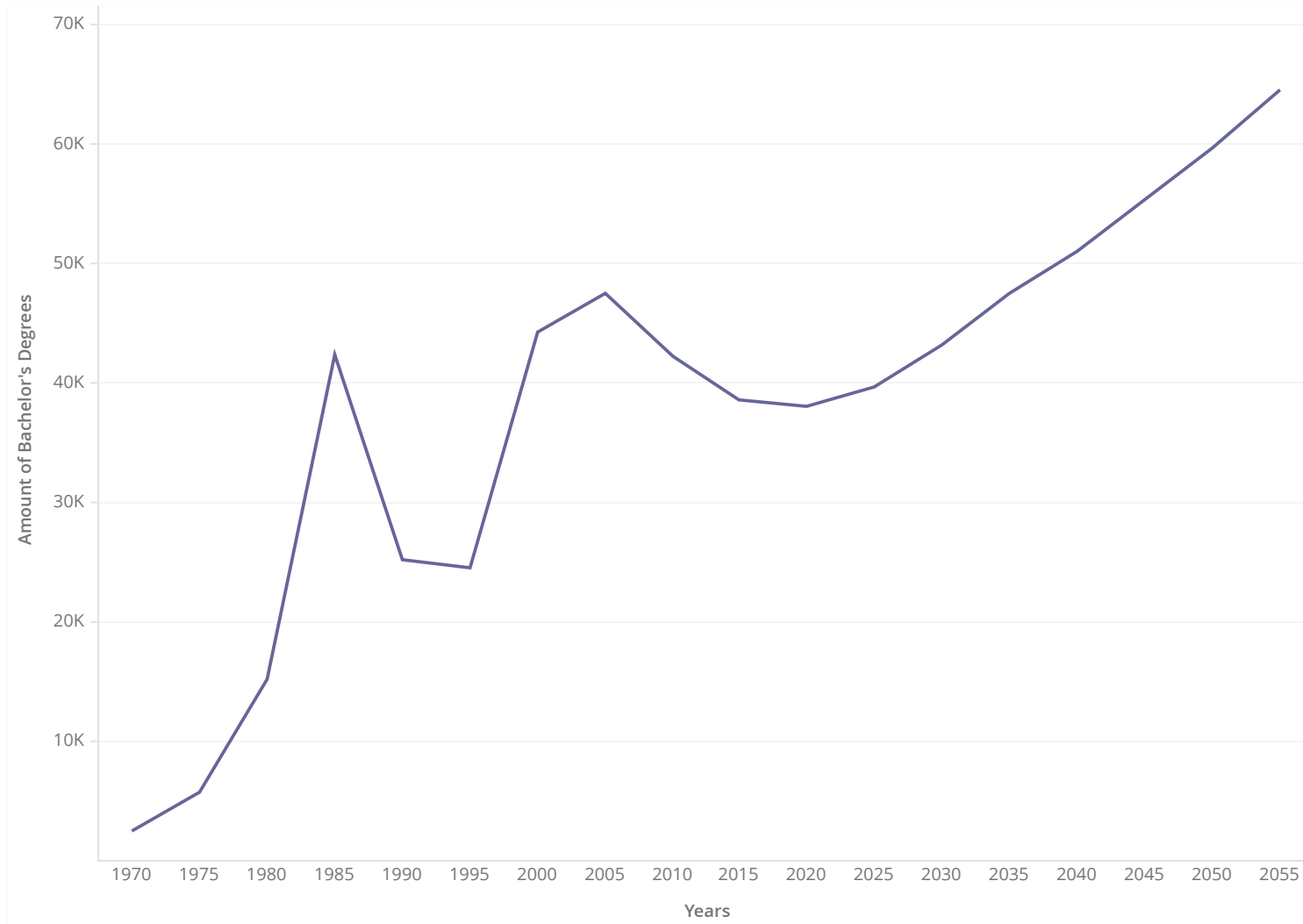
CS Graduates




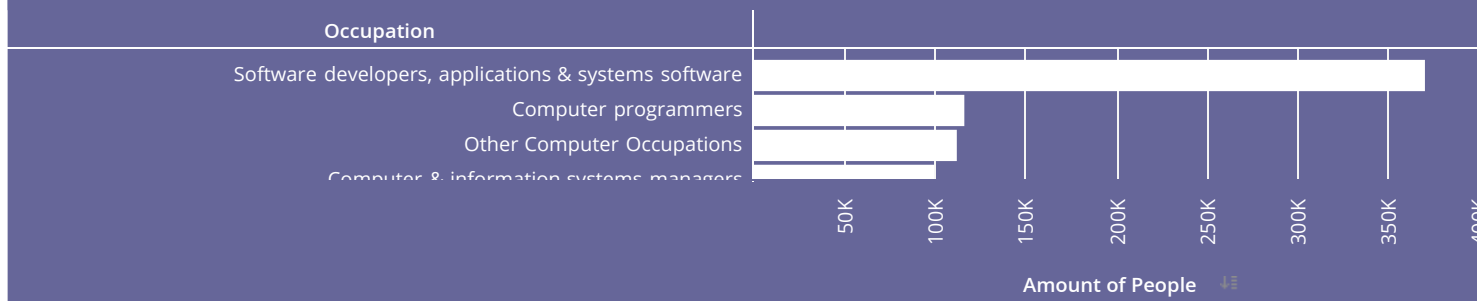


Increase of employment by 2026

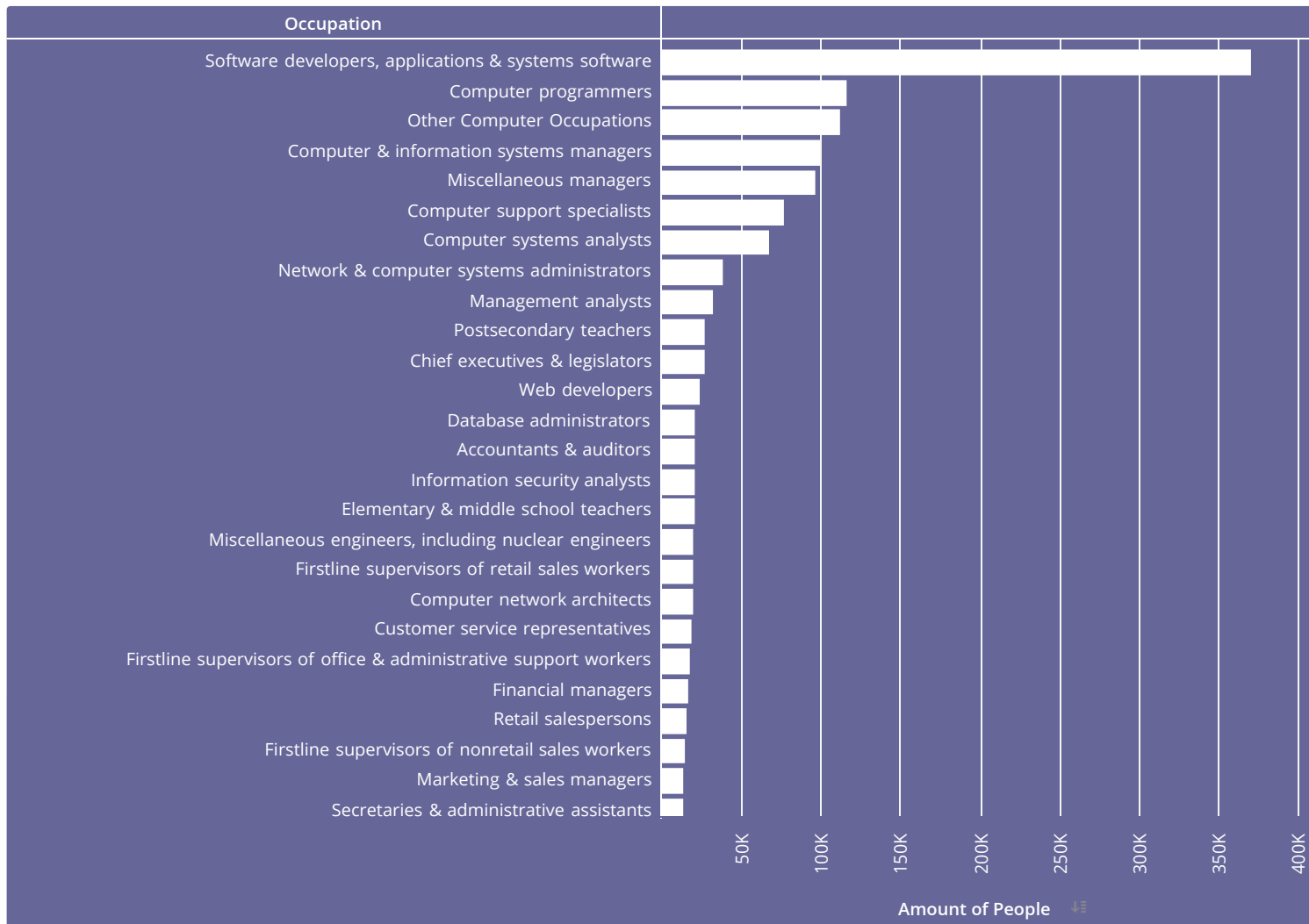
13.7%



Most Common CS Jobs in 2016



Occupation	Amount of People	Average Wage
Software developers, applications & systems software	369804	\$108,786
Computer programmers	115362	\$90,742
Other Computer Occupations	111140	\$84,420
Computer & information systems managers	99199	\$127,323



















Occupation	Amount of People	Average Wage
Software developers, applications & systems software	369804	\$108,786
Computer programmers	115362	\$90,742
Other Computer Occupations	111140	\$84,420
Computer & information systems managers	99199	\$127,323
Miscellaneous managers	95441	\$122,074
Computer support specialists	75707	\$74,450
Computer systems analysts	66475	\$91,138
Network & computer systems administrators	37113	\$80,893
Management analysts	31133	\$102,752
Postsecondary teachers	26386	\$66,505
Chief executives & legislators	25498	\$192,053
Web developers	22957	\$76,313
Database administrators	19904	\$99,121
Accountants & auditors	19685	\$84,143
Information security analysts	19383	\$105,699
Elementary & middle school teachers	19314	\$49,689
Miscellaneous engineers, including nuclear engineers	19210	\$106,401
Firstline supervisors of retail sales workers	18922	\$87,304

Occupation	Amount of People	Average Wage
Computer network architects	18253	\$109,686
Customer service representatives	17691	\$50,278
Firstline supervisors of office & administrative support workers	16185	\$81,246
Financial managers	15862	\$111,362
Retail salespersons	14298	\$42,526
Firstline supervisors of nonretail sales workers	13958	\$126,935
Marketing & sales managers	12697	\$119,768
Secretaries & administrative assistants	12396	\$38,432
Computer, automated teller, & office machine repairers	12073	\$49,363
Sales representatives, services, all other	11817	\$148,069
Computer hardware engineers	10898	\$100,026
Designers	9508	\$80,439
Lawyers, & judges, magistrates, & other judicial workers	8823	\$176,844
General & operations managers	8498	\$98,454
Education administrators	8173	\$73,260
Registered nurses	8168	\$79,703
Sales representatives, wholesale & manufacturing	8094	\$121,532
Architectural & engineering managers	7294	\$195,916

Occupation	Amount of People	Average Wage
Operations research analysts	6925	\$87,694
Business operations specialists, all other	6641	\$83,164
Stock clerks & order fillers	6564	\$26,027
Other Physical Scientists	6045	\$136,331
Electrical & electronics engineers	5974	\$100,399
Driver/sales workers & truck drivers	5856	\$41,700
Human resources workers	5836	\$86,558
Computer operators	5720	\$61,520
Secondary school teachers	5497	\$51,963
Miscellaneous office & administrative support workers, including desktop publishers	5256	\$43,991
Security guards & gaming surveillance officers	5183	\$41,846
Market research analysts & marketing specialists	5059	\$103,244
Property, real estate, & community association managers	5024	\$71,127
Inspectors, testers, sorters, samplers, & weighers	4954	\$57,563
Data entry keyers	4868	\$41,683
Human resources managers	4819	\$112,683
Producers & directors	4761	\$76,388
Architects, except naval	4414	\$109,525

Occupation	Amount of People	Average Wage
Cashiers	4386	\$25,502
Other teachers & instructors	4379	\$50,574
Financial analysts	4377	\$98,282
Laborers & freight, stock, & material movers, hand	4279	\$30,641
Food service managers	4267	\$59,799
Engineering technicians, except drafters	4258	\$64,720
Computer & information research scientists	4257	\$119,497
Office clerks, general	4163	\$35,821
Civil engineers	3982	\$110,983
Medical & health services managers	3901	\$98,297
Firstline supervisors of production & operating workers	3846	\$80,011
Waiters & waitresses	3838	\$24,492
Physicians & surgeons	3808	\$196,298
Insurance sales agents	3740	\$73,727
Police officers	3734	\$63,248
Personal financial advisors	3679	\$123,327
Janitors & building cleaners	3670	\$22,006
Electricians	3563	\$35,282

Occupation	Amount of People	Average Wage
Clergy	3521	\$48,282
Real estate brokers & sales agents	3479	\$95,277
Industrial engineers, including health & safety	3433	\$91,916
Aircraft pilots & flight engineers	3402	\$129,575
Cooks	3329	\$18,001
Teacher assistants	3238	\$14,942
Bookkeeping, accounting, & auditing clerks	3210	\$36,306
Military, rank not specified	3158	\$63,912
Maintenance & repair workers, general	3141	\$56,415
Counselors	3047	\$47,432
Social workers	3041	\$38,411
Taxi drivers & chauffeurs	2972	\$38,677
Mechanical engineers	2956	\$92,337
Sales engineers	2886	\$174,787
Securities, commodities, & financial services sales agents	2876	\$194,614
Insurance claims & policy processing clerks	2804	\$36,891
Artists & related workers	2743	\$76,969
Miscellaneous mathematical science occupations, including mathematicians & statisticians	2684	\$89,059

Occupation	Amount of People	Average Wage
Aerospace engineers	2667	\$122,974
Credit counselors & loan officers	2592	\$83,868
Compliance officers	2588	\$82,075
Industrial production managers	2572	\$103,217
Miscellaneous production workers, including semiconductor processors	2566	\$38,635
Nursing, psychiatric, & home health aides	2489	\$31,894
Receptionists & information clerks	2442	\$24,463
Other Sales Workers	2329	\$83,360
Telecommunications line installers & repairers	2289	\$60,740
Construction laborers	2279	\$37,925
Training & development specialists	2270	\$108,648
Information & record clerks, all other	2263	\$67,935
Construction managers	2255	\$112,483
Transportation, storage, & distribution managers	2195	\$99,652
Bailiffs, correctional officers, & jailers	2150	\$40,826
Production, planning, & expediting clerks	2121	\$80,467
Miscellaneous legal support workers	2114	\$60,749
Preschool & kindergarten teachers	2086	\$18,115

Occupation	Amount of People	Average Wage
Firstline supervisors of mechanics, installers, & repairers	2065	\$78,333
Pharmacists	2049	\$110,428
Miscellaneous assemblers & fabricators	2006	\$36,268
Claims adjusters, appraisers, examiners, & investigators	1989	\$61,253
Shipping, receiving, & traffic clerks	1967	\$25,826
Recreation & fitness workers	1964	\$24,416
Radio & telecommunications equipment installers & repairers	1904	\$55,056
Billing & posting clerks	1882	\$48,298
Detectives & criminal investigators	1872	\$99,896
Miscellaneous metal workers & plastic workers, including multiple machine tool setters	1858	\$32,442
Bartenders	1853	\$25,195
Paralegals & legal assistants	1813	\$78,161
Technical writers	1810	\$83,040
Television, video, & motion picture camera operators & editors	1761	\$62,367
Purchasing managers	1726	\$117,968
Bus drivers	1724	\$20,820
Farmers, ranchers, & other agricultural managers	1684	\$71,589

Occupation	Amount of People	Average Wage
Advertising sales agents	1668	\$99,056
Firefighters	1644	\$60,710
Librarians	1637	\$44,974
Firstline supervisors of construction trades & extraction workers	1633	\$81,747
Military enlisted tactical operations & air/weapons specialists & crew members	1630	\$57,211
Purchasing agents, except wholesale, retail, & farm products	1630	\$56,322
Public relations specialists	1626	\$108,286
Heating, air conditioning, & refrigeration mechanics & installers	1621	\$25,413
Firstline supervisors of food preparation & serving workers	1619	\$31,249
Editors	1596	\$30,697
Other healthcare practitioners & technical Occupations	1590	\$51,826
Carpenters	1551	\$39,126
Grounds maintenance workers	1536	\$86,840
Firstline enlisted military supervisors	1527	\$86,804
Personal care aides	1524	\$19,455
Tax preparers	1518	\$66,994
Automotive service technicians & mechanics	1511	\$46,172

Occupation	Amount of People	Average Wage
Licensed practical & licensed vocational nurses	1501	\$38,806
Athletes, coaches, umpires, & related workers	1484	\$48,366
Couriers & messengers	1478	\$34,200
Writers & authors	1470	\$79,557
Logisticians	1469	\$59,647
Other financial clerks	1413	\$103,488
Diagnostic related technologists & technicians	1397	\$80,616
Medical scientists, & life scientists, all other	1382	\$99,879
Firstline supervisors of police & detectives	1351	\$54,099
Other education, training, & library workers	1347	\$51,390
Photographic process workers & processing machine operators	1282	\$62,450
Physical therapists	1263	\$63,365
Postal service mail carriers	1263	\$83,052
Social & community service managers	1253	\$48,118
Dispatchers	1250	\$78,773
Social & human service assistants	1247	\$63,765
Miscellaneous personal appearance workers	1117	\$23,660
Clinical laboratory technologists & technicians	1110	\$75,564

Occupation	Amount of People	Average Wage
Drafters	1100	\$104,947
Advertising & promotions managers	1082	\$75,449
Supervisors of transportation & material moving workers	1078	\$127,743
Health practitioner support technologists & technicians	1044	\$25,655
Private detectives & investigators	1034	\$81,888
Chefs & head cooks	1024	\$36,061
Baggage porters, bellhops, & concierges	1022	\$34,908
Word processors & typists	1019	\$43,821
Packers & packagers, hand	1017	\$16,841
Firstline supervisors of housekeeping & janitorial workers	1004	\$39,668
Eligibility interviewers, government programs	957	\$62,116
Administrative services managers	950	\$121,648
Industrial & refractory machinery mechanics	947	\$61,043
Payroll & timekeeping clerks	932	\$40,139
Meeting, convention, & event planners	926	\$47,618
Security & fire alarm systems installers	897	\$39,134
Miscellaneous food preparation & serving related workers, including dining room & cafeteria attendants & bartender helpers	889	\$5,275
Electrical, electronics, & electromechanical assemblers	878	\$25,849

Occupation	Amount of People	Average Wage
Physician assistants	876	\$116,872
Doortodoor sales workers, news & street vendors, & related workers	871	\$56,841
Broadcast & sound engineering technicians & radio operators, & media & communication equipment workers, all other	853	\$39,923
Medical assistants	844	\$39,306
Flight attendants	841	\$29,967
Miscellaneous life, physical, & social science technicians, including social science research assistants	821	\$46,190
Lodging managers	815	\$54,169
Chemical engineers	799	\$63,174
News analysts, reporters & correspondents	796	\$77,932
Bill & account collectors	768	\$37,205
Speechlanguage pathologists	766	\$50,495
Psychologists	758	\$80,909
Materials engineers	727	\$77,676
Miscellaneous installation, maintenance, & repair workers, including wind turbine service technicians	706	\$48,945
Printing press operators	704	\$36,531
Photographers	699	\$27,094

Occupation	Amount of People	Average Wage
Wholesale & retail buyers, except farm products	698	\$32,002
Maids & housekeeping cleaners	695	\$17,244
Aircraft mechanics & service technicians	676	\$38,001
Postal service clerks	670	\$40,346
Environmental scientists & geoscientists	662	\$86,681
Firstline supervisors of landscaping, lawn service, & groundskeeping workers	660	\$36,655
Training & development managers	656	\$116,126
Miscellaneous health technologists & technicians	651	\$59,408
Statistical assistants	643	\$68,214
Tellers	640	\$22,400
Gaming services workers	630	\$38,587
Insurance underwriters	630	\$68,911
Interviewers, except eligibility & loan	628	\$39,352
Agents & business managers of artists, performers, & athletes	622	\$72,742
Firstline supervisors of personal service workers	619	\$25,248
Miscellaneous agricultural workers, including animal breeders	604	\$25,721
Probation officers & correctional treatment specialists	602	\$59,963

Occupation	Amount of People	Average Wage
Cost estimators	586	\$57,677
File clerks	581	\$13,730
Correspondence clerks & order clerks	573	\$69,152
Other financial specialists	558	\$130,587
Special education teachers	558	\$46,420
Machinists	557	\$59,838
Loan interviewers & clerks	543	\$51,639
Public relations & fundraising managers	535	\$82,161
Miscellaneous entertainment attendants & related workers	529	\$147,275
Food preparation workers	528	\$7,679
Childcare workers	523	\$15,842
Tax examiners & collectors, & revenue agents	517	\$43,976
Biological scientists	502	\$42,917
Announcers	497	\$51,311
Massage therapists	480	\$15,763
Sheet metal workers	474	\$50,741
Emergency medical technicians & paramedics	468	\$30,876
Military officer special & tactical operations leaders	463	\$79,688

Occupation	Amount of People	Average Wage
Medical records & health information technicians	375	\$46,607
Pipelayers, plumbers, pipefitters, & steamfitters	367	\$50,273
Firstline supervisors of protective service workers, all other	356	\$82,447
Industrial truck & tractor operators	243	\$47,916