



AMAZON SUPERSTORE DASHBOARD

Sum of Profit

286....

Sum of Sales

2.31M

Sum of Quantity

38K

Sum of Discount

1.56K

Quarter

Qtr 1

Qtr 2

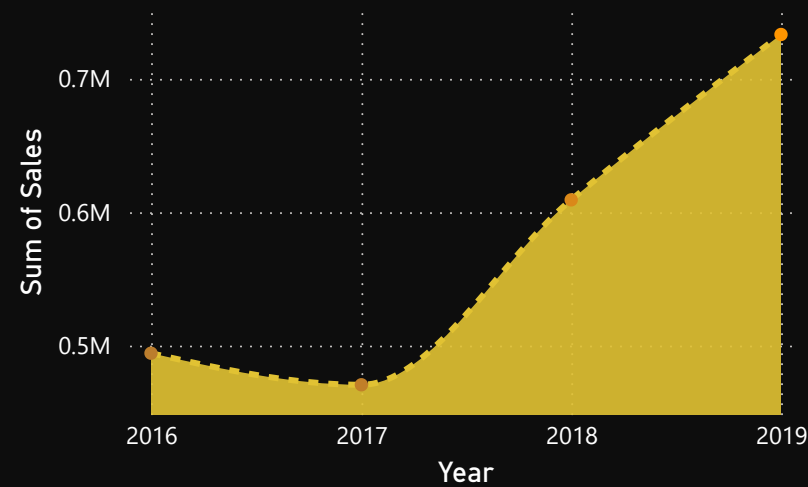
Qtr 3

Qtr 4

State

- ☐ Alabama
- ☐ Arizona
- ☐ Arkansas
- ☐ California
- ☐ Colorado
- ☐ Connecticut
- ☐ Delaware
- ☐ District of Columbia
- ☐ Florida
- ☐ Georgia
- ☐ Idaho
- ☐ Illinois
- ☐ Indiana
- ☐ Iowa
- ☐ Kansas
- ☐ Kentucky
- ☐ Louisiana
- ☐ Maine
- ☐ Maryland
- ☐ Massachusetts
- ☐ Michigan
- ☐ Minnesota
- ☐ Mississippi
- ☐ Missouri
- ☐ Montana
- ☐ Nebraska
- ☐ Nevada
- ☐ New Hampshire
- ☐ New Jersey
- ☐ New Mexico
- ☐ New York
- ☐ North Carolina

Sum of Sales by Year



Region

Central

East

South

West

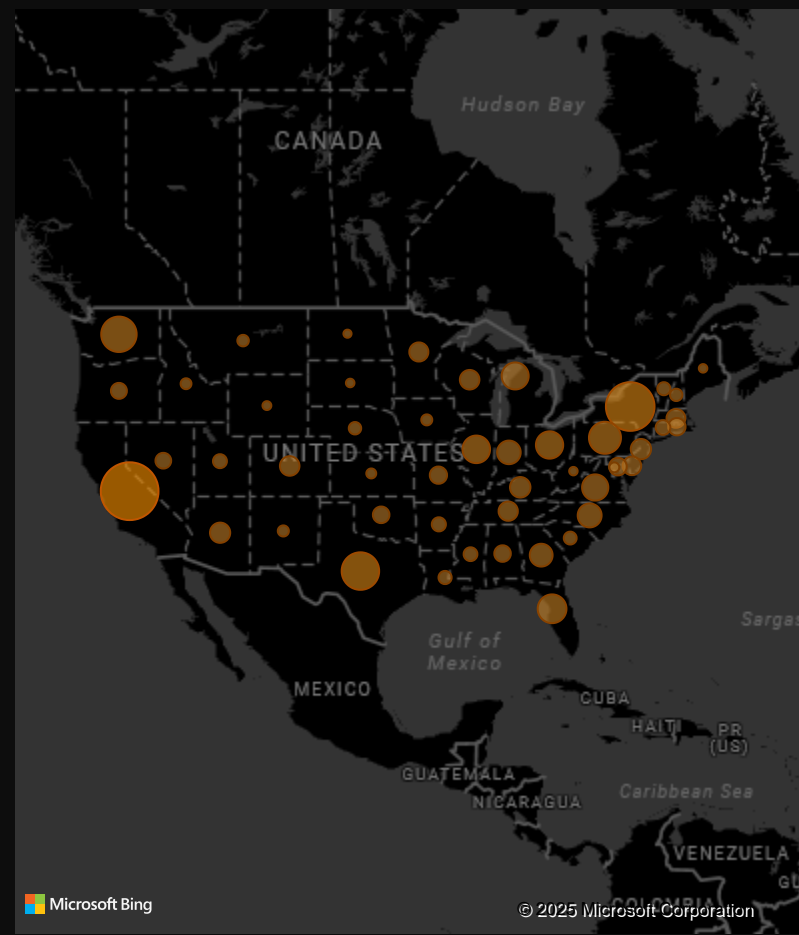
Sum of Sales by Region



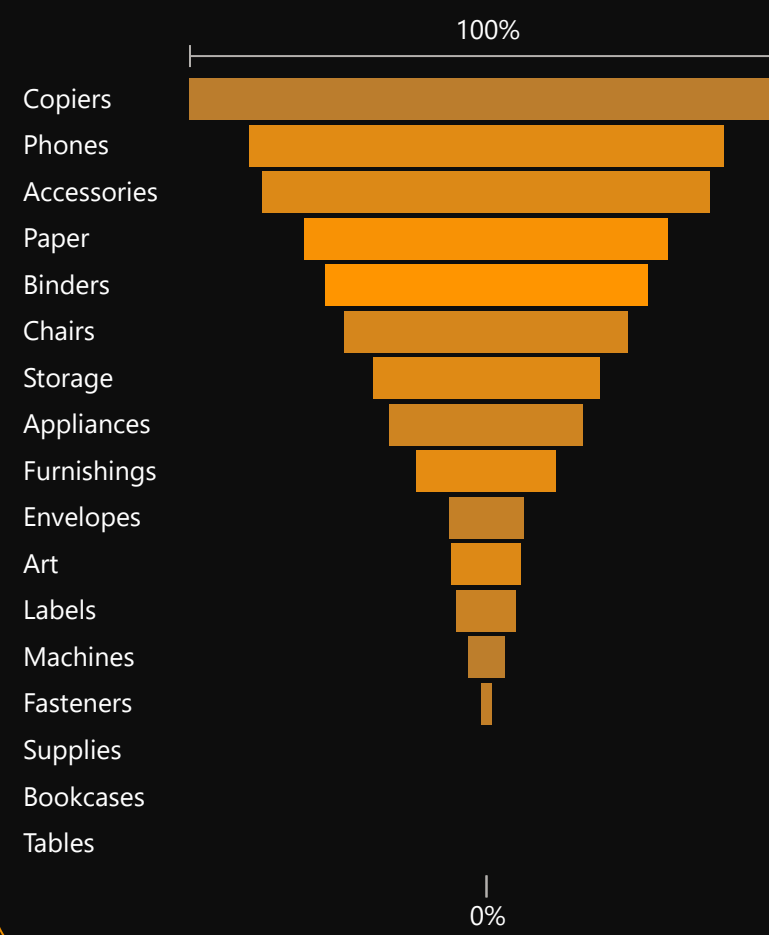
Sum of Quantity by Ship Mode



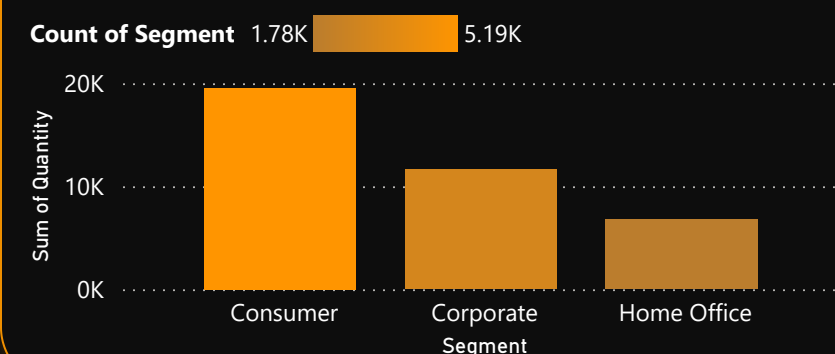
Sum of Sales by State



Sum of Profit by Sub-Category



Sum of Quantity by Segment



Sum of Sales and Sum of Profit by Region

