

Attrition Dashboard

Human Resources

Research & Development

Sales

Attrition by Gender

Male

Female

145

84

Workforce
1416

Attrition
229

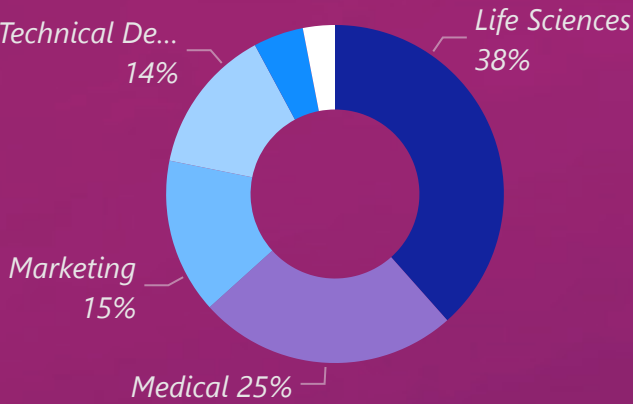
Attrition rate
16.2%

Avg Age
36.9

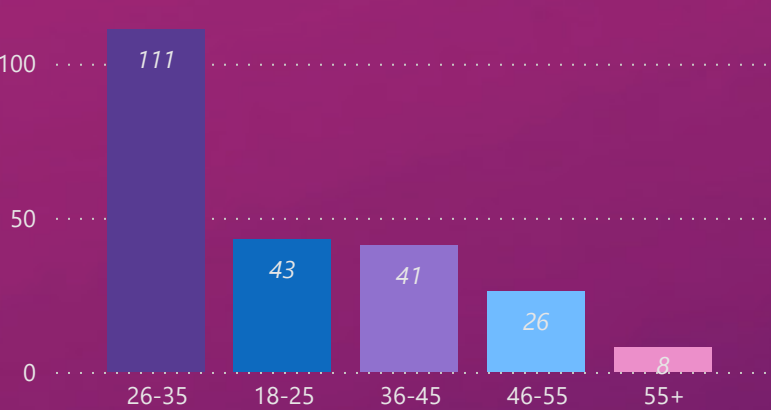
Avg Salary
6.5K

Avg years worked
7.0

Attrition by Education




Attrition by age group

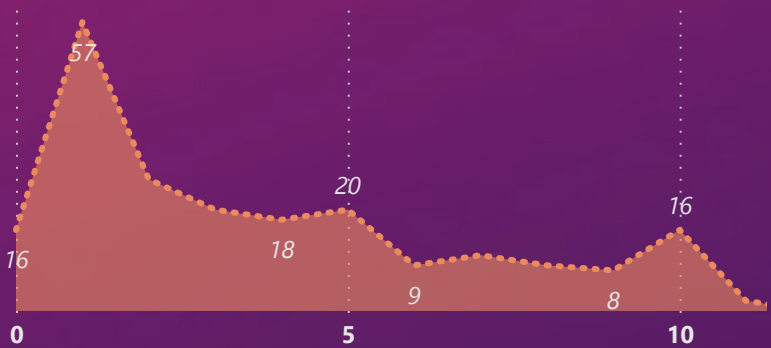


JobRole	1	2	3	4	Total
Healthcare Representative	2	2	1	4	9
Human Resources	5	2	3	2	12
Laboratory Technician	18	8	21	13	60
Manager	1	2	1	1	5
Manufacturing Director	2	2	3	2	9
Research Director	0	1	1	0	2
Research Scientist	11	10	14	9	44
Sales Executive	16	9	18	12	55
Sales Representative	7	10	9	7	33
Total	62	46	71	50	229

Attrition by Salary Slab



Attrition by Years at Company



Attrition by Job Role

