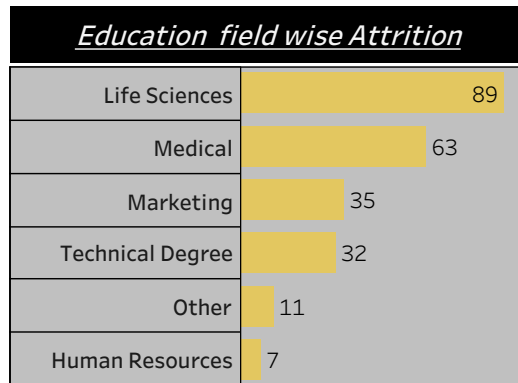
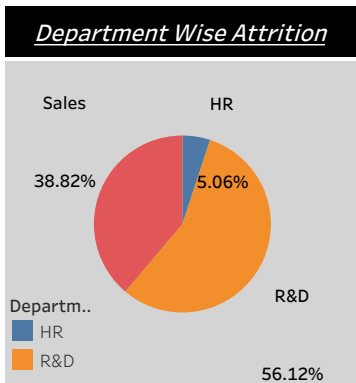
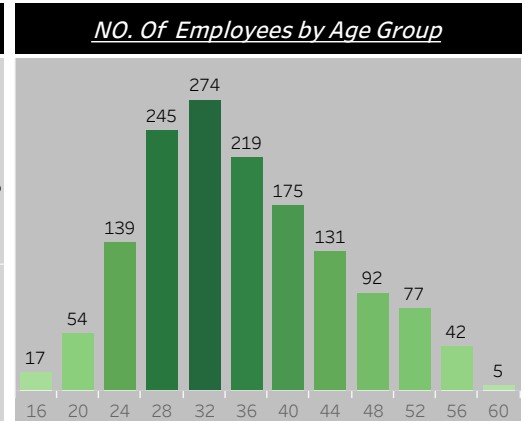
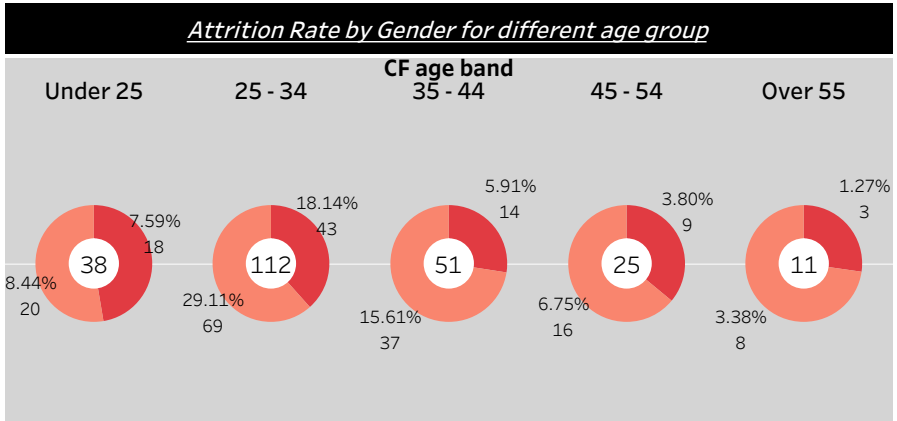
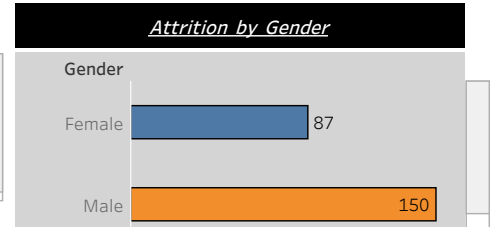


HR ANALYTICS DASHBOARD

Employee Count	Attrition Count	Avg. Attrition Rate	Active Employees	Avg. Age
1,470	237	16.122448980	1,233	36.9238



Job Satisfaction Rating

Job Role	Job Satisfaction				
	1	2	3	4	Grand Total
Healthcare	26	19	43	43	131
Human Resources	10	16	13	13	52
Laboratory	56	48	75	80	259
Manager	21	21	27	33	102
Manufacturing	26	32	49	38	145
Research	15	16	27	22	80
Research & Development	54	53	90	95	292
Sales Executive	69	54	91	112	326
Sales Representative	12	21	27	23	83
Grand Total	289	280	442	459	1,470