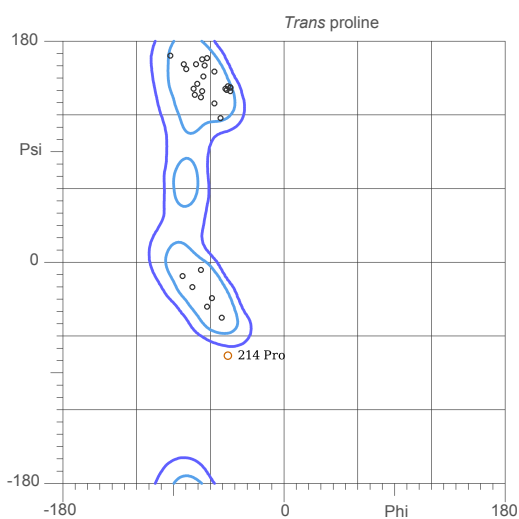
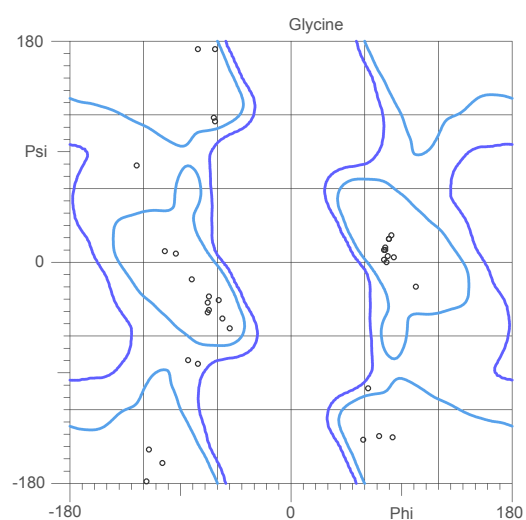
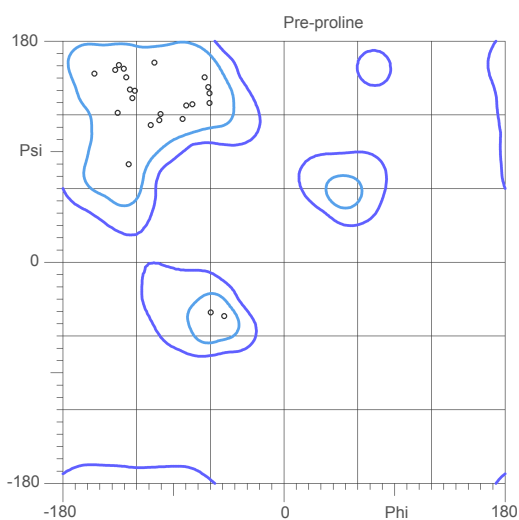
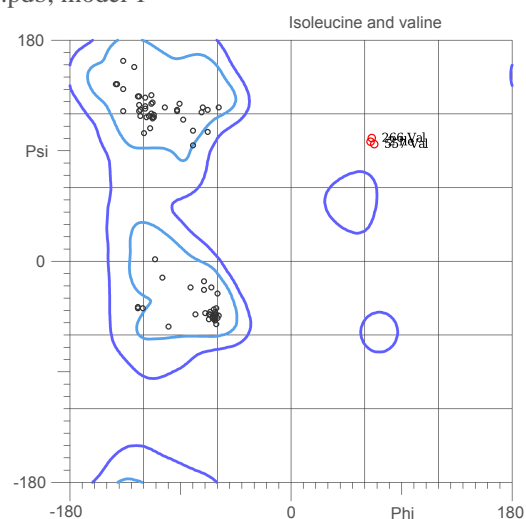
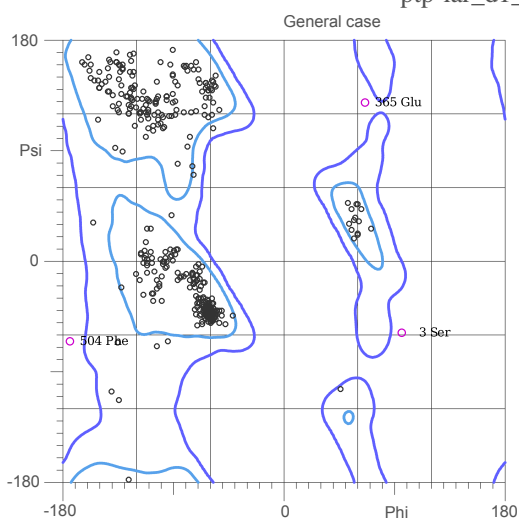


MolProbity Ramachandran analysis

ptp-lar_d1_d2domains.pdb, model 1



95.8% (550/574) of all residues were in favored (98%) regions.
98.8% (567/574) of all residues were in allowed (>99.8%) regions.

There were 7 outliers (phi, psi):

2 Ile (65.8, 98.7)
3 Ser (96.9, -58.3)
214 Pro (-46.1, -76.8)
266 Val (66.7, 101.3)
365 Glu (66.7, 130.7)
504 Phe (-175.4, -65.2)
557 Val (69.0, 96.4)