


Tab 1

Average Revenue

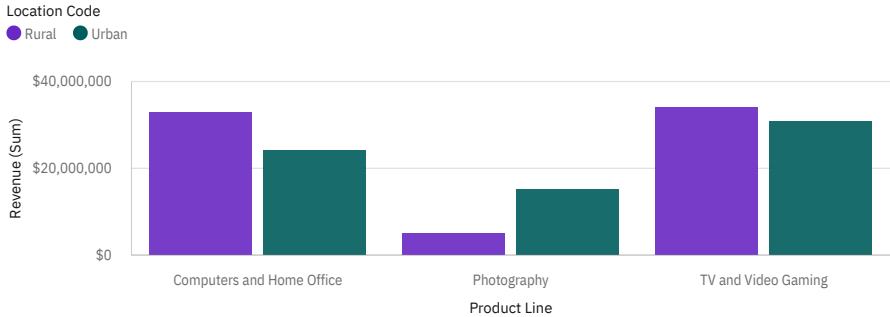


1 Average Margin

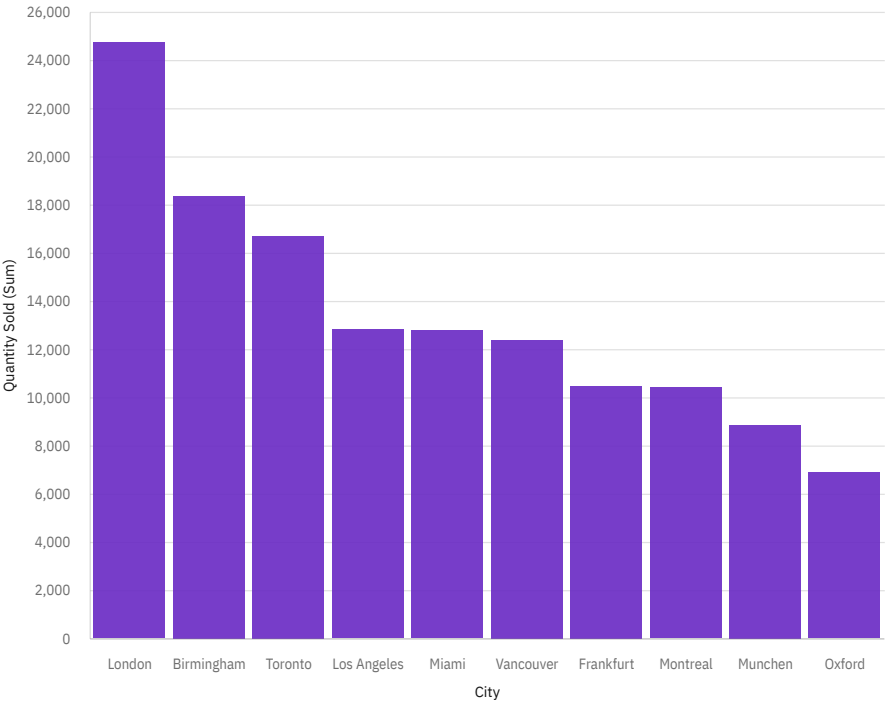
\$93.31
Margin

2

Revenue by Product Line colored by Location Code

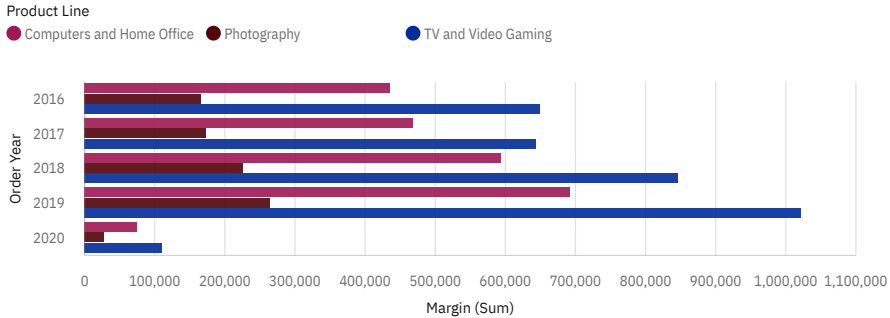


3 Top 10 Quantity Sold by City



4

Margin by Order Year colored by Product Line



5

Filter(s) applied to the visualization(s) on the previous page:**Widget 1**

Product Line Includes: Computers and Home Office, Photography, TV and Video Gaming

Widget 2

Product Line Includes: Computers and Home Office, Photography, TV and Video Gaming

Widget 3

Location Code Excludes: Suburban

Product Line Includes: Computers and Home Office, Photography, TV and Video Gaming

Widget 4

Product Line Includes: Computers and Home Office, Photography, TV and Video Gaming

Quantity Sold Top 10

Widget 5

Product Line Includes: Computers and Home Office, Photography, TV and Video Gaming