



## G7 COUNTRIES TRADE PREFORMANCE

**\$26.61B**

United States

**\$10.75B**

Germany

**\$7.68B**

United Kingdom

**\$5.86B**

Japan

**\$5.56B**

France

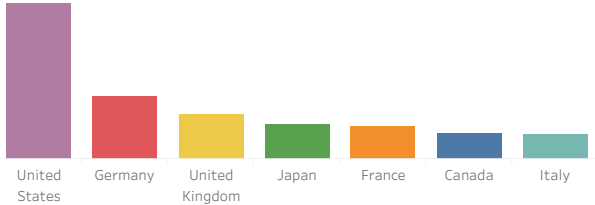
**\$4.41B**

Canada

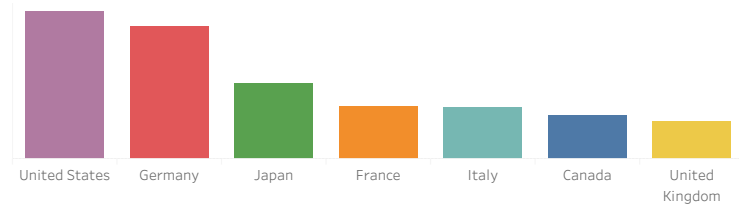
**\$4.24B**

Italy

### EXPORT VALUE FROM 2019 - 2021



### IMPORT VALUE FROM 2019 - 2021



**\$14.03B**

United States

**\$12.59B**

Germany

**\$7.10B**

Japan

**\$5.02B**

France

**\$4.89B**

Italy

**\$4.14B**

Canada

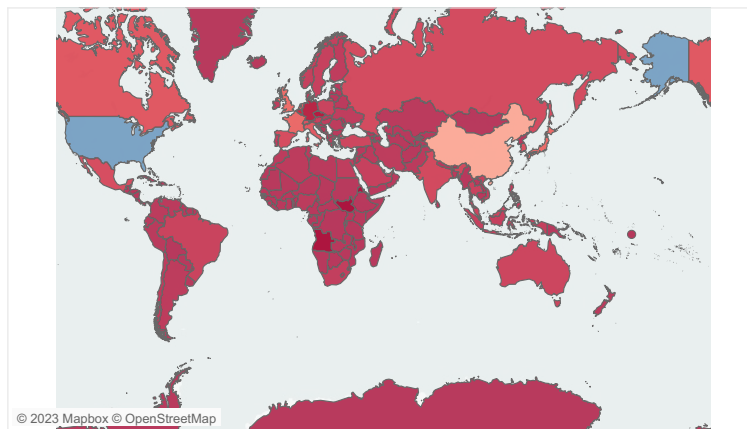
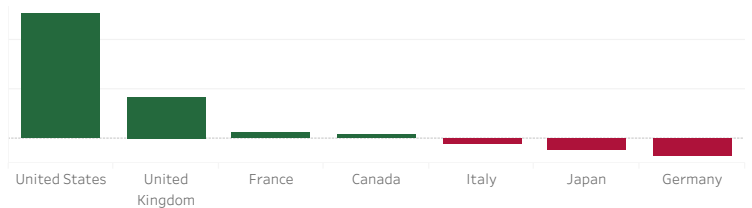
**\$3.58B**

United Kingdom

### TRADE BALNCE FOR G7 COUNTRIES

Country	
United States	\$12,572.24M
United Kingdom	\$4,100.04M
France	\$549.44M
Canada	\$275.19M
Italy	(\$647.37M)
Japan	(\$1,241.97M)
Germany	(\$1,840.97M)

### TRADE BALANCE



### USA EXPORT GROWTH FROM YEAR 2002- 2021

