

Credit Card Customer Report

Q4

Q3

Q2

Q1

Week_Start_Date

All

Total Revenue

55.3M

Total Interest

7.8M

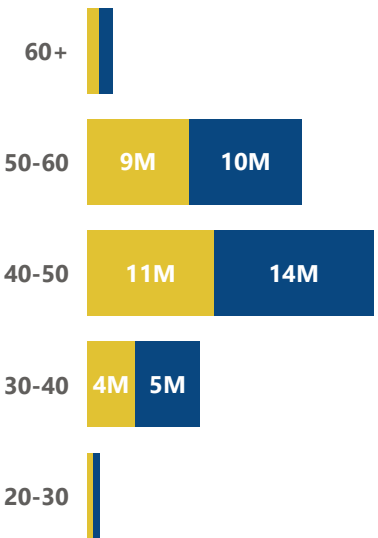
Income

576M

CSS

3.19

Age Group



M

30.2M

F

25.1M

Blue

Gold

Silver

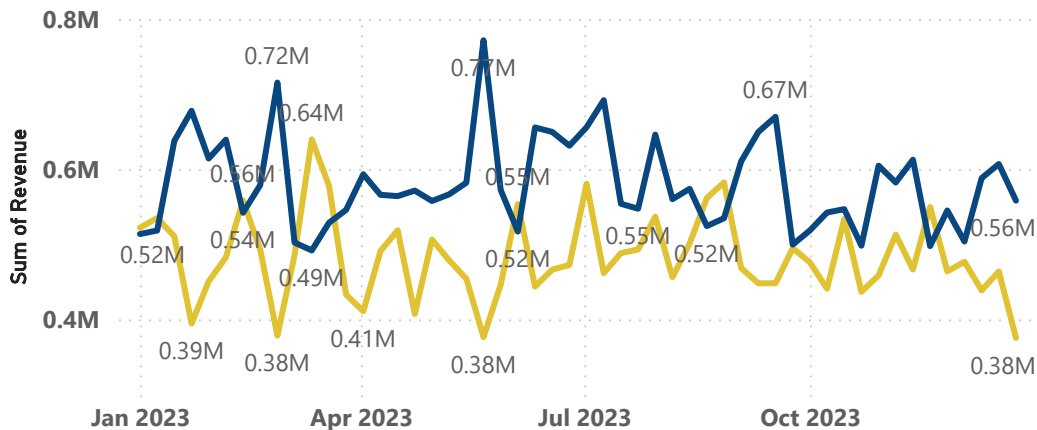
Platinum

Med

Low

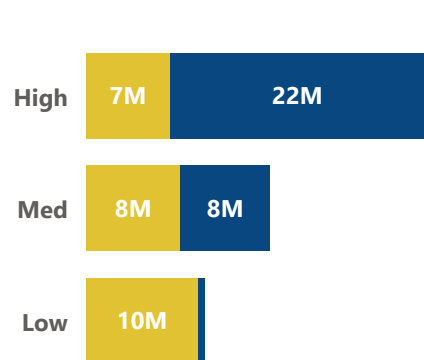
High

Revenue v/s Gender

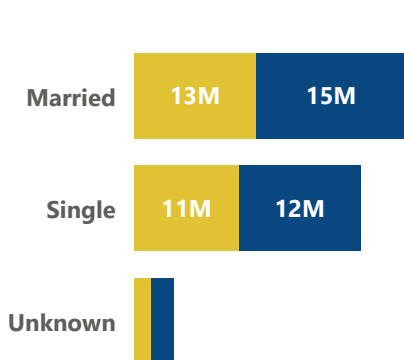


Customer_Job	Sum of Revenue	Sum of Interest_Earned	Sum of Income
Businessman	17387832	2539390	186959919
White-collar	10114656	1441074	103930055
Selfemployeed	8261758	1119742	75313288
Govt	8111701	1160016	88773989
Blue-collar	6904279	952801	72262158
Retirees	4535184	630359	48675030
Total	55315410	7843382	575914439

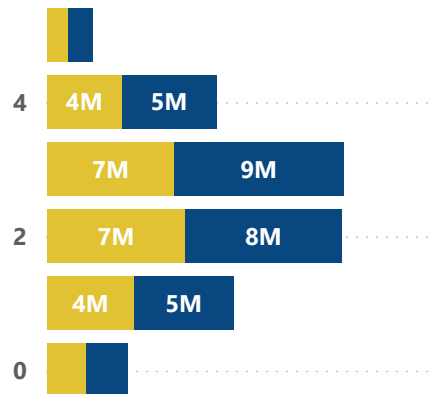
Salary Group



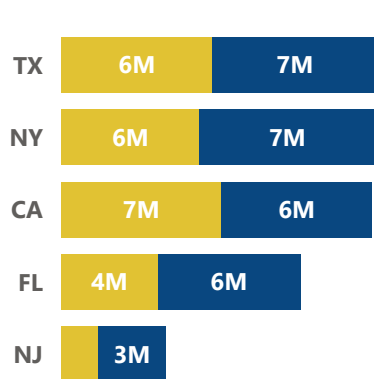
Marital Status



Dependent Count



Top 5 State



Education Level

