

Diversity & Inclusion

Clear all Slicers



Department

All

Job Level

All

Region

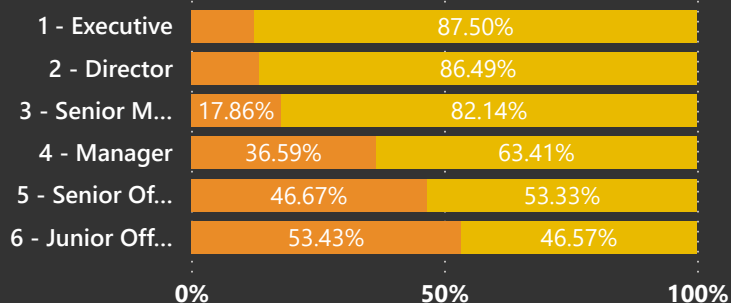
All

Age group

All

Hiring Percent

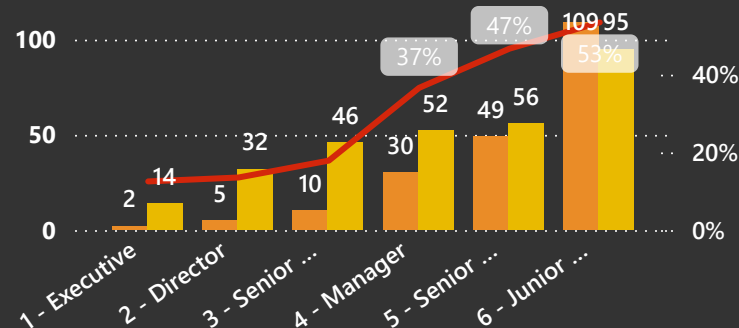
Gender ● Female ● Male



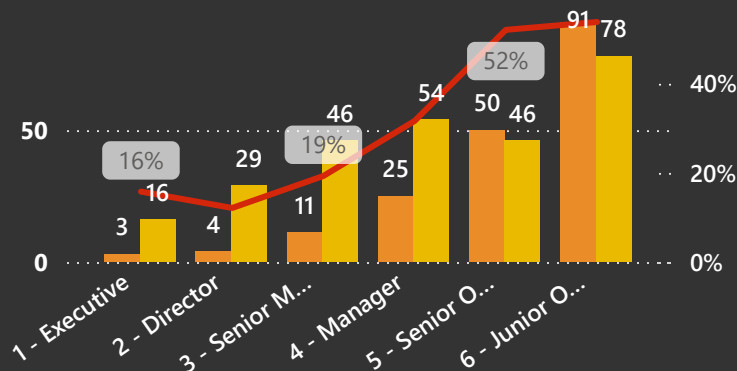
59%
% men hire

41%
% women hire

Gender ● Female ● Male ● % women hire

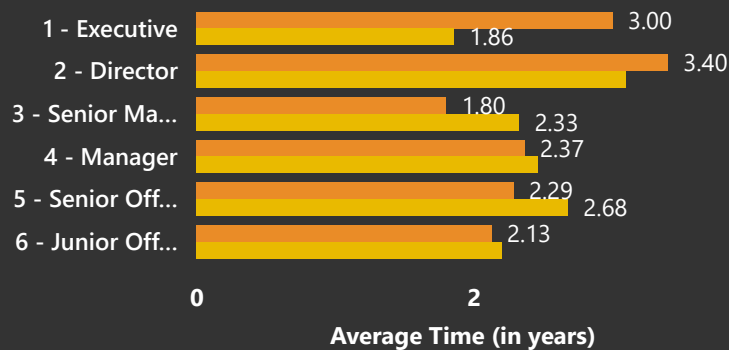


Gender ● Female ● Male ● Women promotees



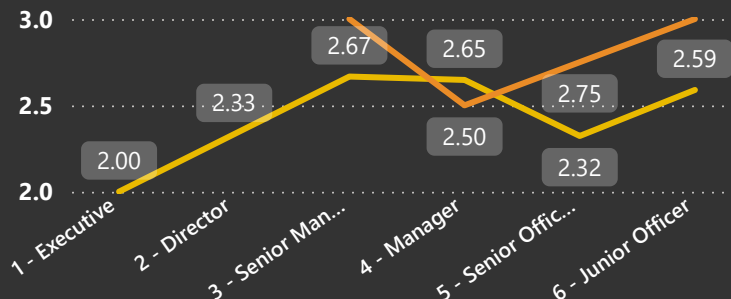
Average of Time of Employees promoted FY21 (in Years)

Gender ● Female ● Male



Average Performance Rating of Leavers Vs Non Leaver (Women)

FY20 leaver? ● No ● Yes



Average Performance Rating of Leavers Vs Non Leaver (Men)

FY20 leaver? ● No ● Yes





Diversity & Inclusion

Clear all Slicers

Department

All

Job Level

All

Region

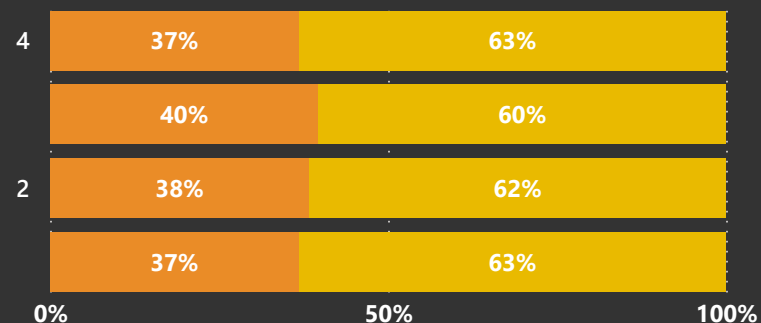
All

Age group

All

Performance Rating

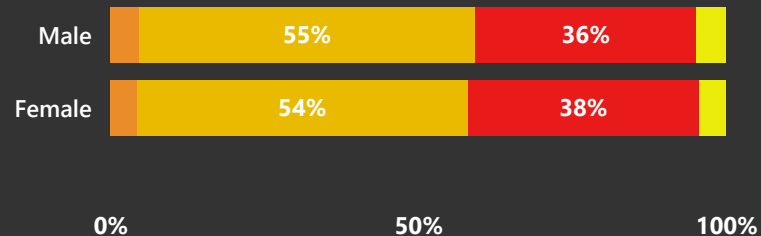
Gender ● Female ● Male



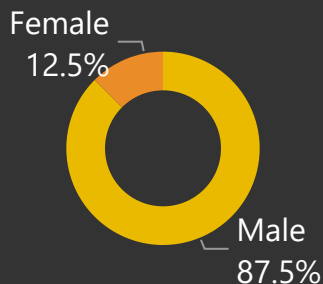
2.41
Avg Rating Men

2.42
Avg Rating Women

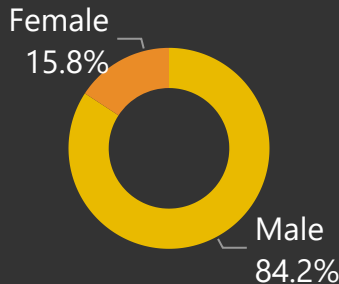
FY20 Perf Rat... ● 1 ● 2 ● 3 ● 4



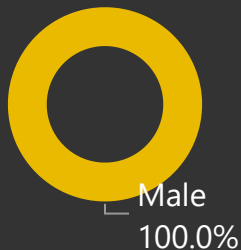
Executive split FY20



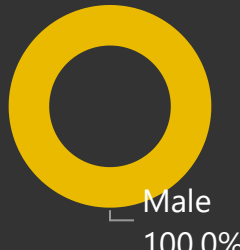
Executive split FY20



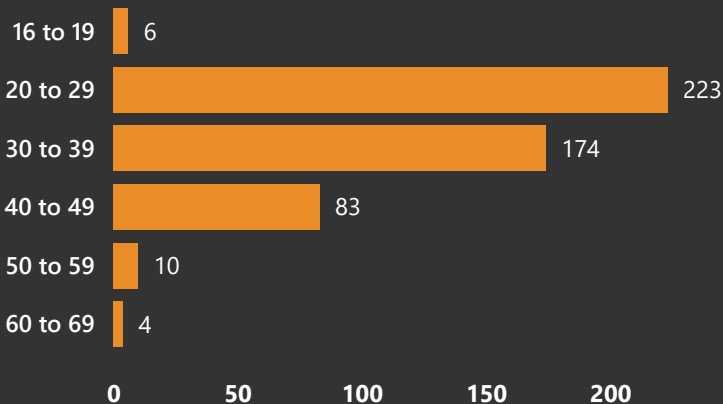
Executive split FY20



Executive split FY20



Count of Employee ID by Age group



Age group ● 16 to 19 ● 20 to 29 ● 30 to 39 ● 40 to 49 ● 50 to 59

