

Credit Card Transaction Report

Revenue

55M

Amount

45M

Total Interest


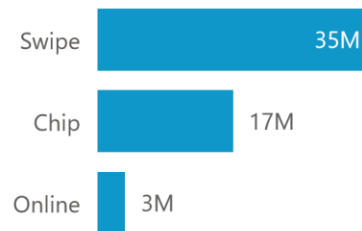
7.84M

Transaction Count


656K

Card_Category	Sum of Revenue	Sum of Total_Trans_Amt	Sum of Interest_Earned
Blue	46139398	36957875	64,95,887.74
Gold	2454072	2024078	3,73,784.16
Platinum	1135608	953314	1,61,629.05
Silver	5586332	4586746	8,12,081.28
Total	55315410	44522013	78,43,382.23

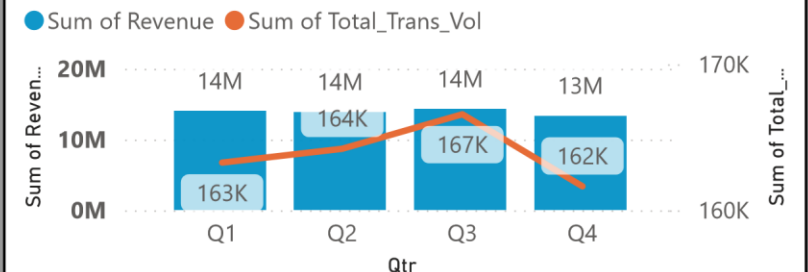
Revenue By Expenditure type



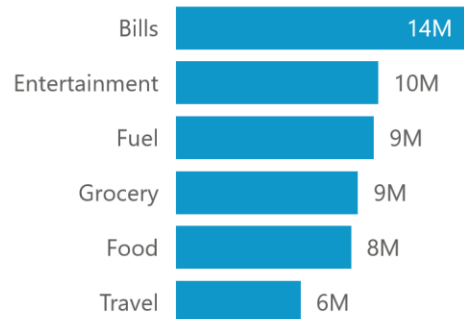
Week_Start_Date
All



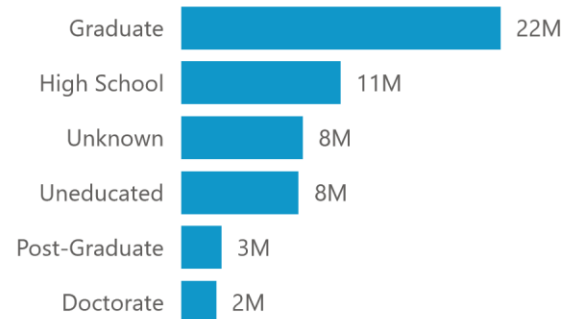
QTR Revenue and total trans count



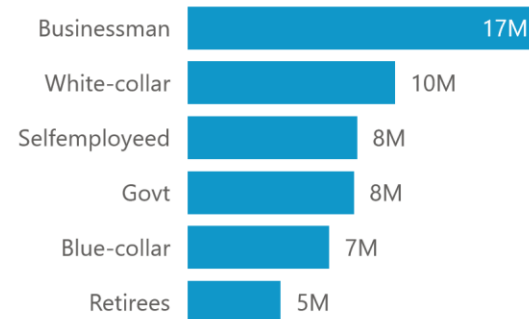
Revenue By Expenditure type



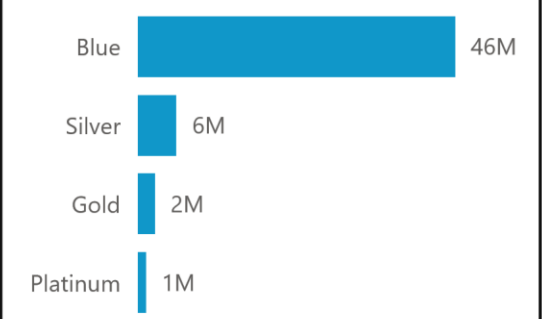
Revenue By Expenditure type



Revenue By Expenditure type



Revenue By Expenditure type



Quick measure

Credit Card Customer Report

Revenue

55M

Avg Income

56.98K

Total Interest

7.84M

CSS

3.19

Q4

Q3

Q2

Q1

Week_Start_Date

All

M

30M

F

25M

Silver

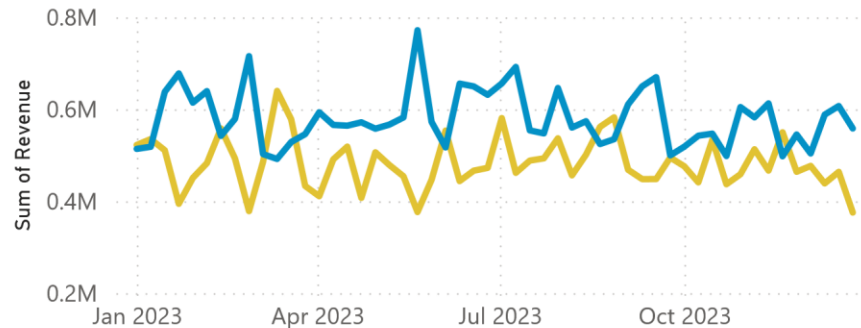
Blue

Gold

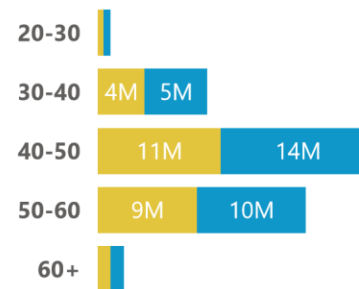
Platin...

Quick measure

Revenue by Week

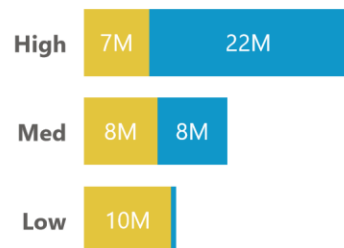


Revenue By Age Group

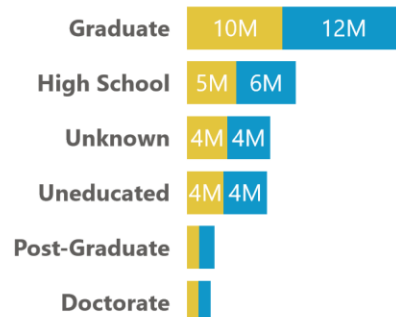


Customer_Job	Sum of Revenue	Sum of Interest_Earned	Sum of Income
Blue-collar	6904279	9,52,800.57	72262158
Businessman	17387832	25,39,390.31	186959919
Govt	8111701	11,60,016.37	88773989
Retirees	4535184	6,30,359.24	48675030
Selfemployed	8261758	11,19,741.81	75313288
White-collar	10114656	14,41,073.93	103930055
Total	55315410	78,43,382.23	575914439

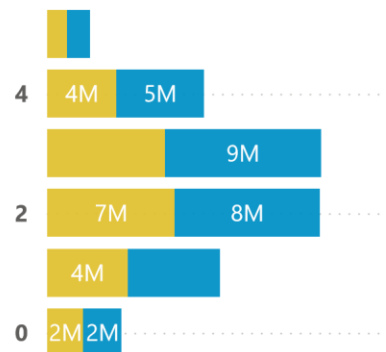
Revenue By Income Group



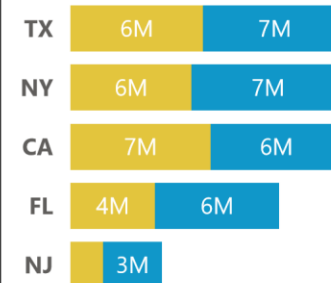
Revenue By Education



Revenue By Dependent



Revenue By State



Revenue By Marital Status

