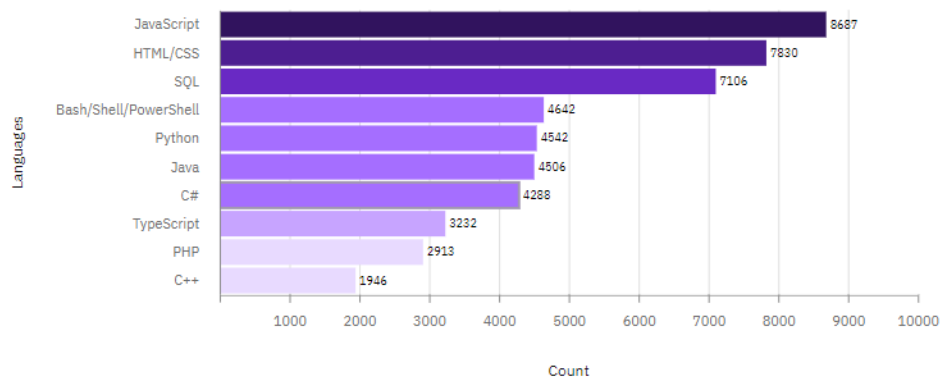


Top 10 Languages Worked With



Respondent (Sum)

24,456,246 108,371,442

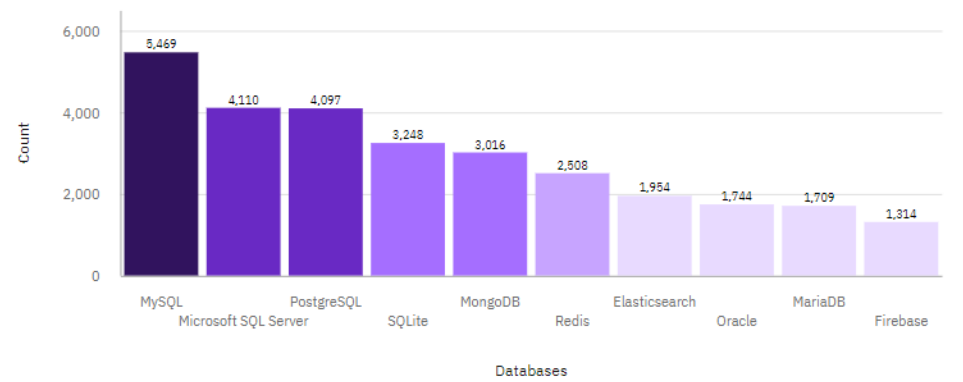


Top 10 Databases Worked With



Respondent (Sum)

16,227,799 68,301,883



Most Used Platforms



PlatformWorkedW...

215 5,811

Respondent (Sum)

2,532,293 72,858,619



Top 10 Web Frames Worked With

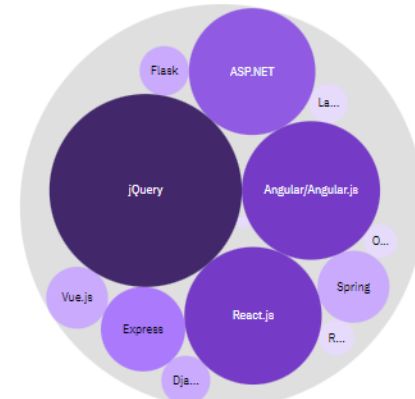


WebFrameWorked...

291 4,629

Respondent (Sum)

3,768,592 57,310,840

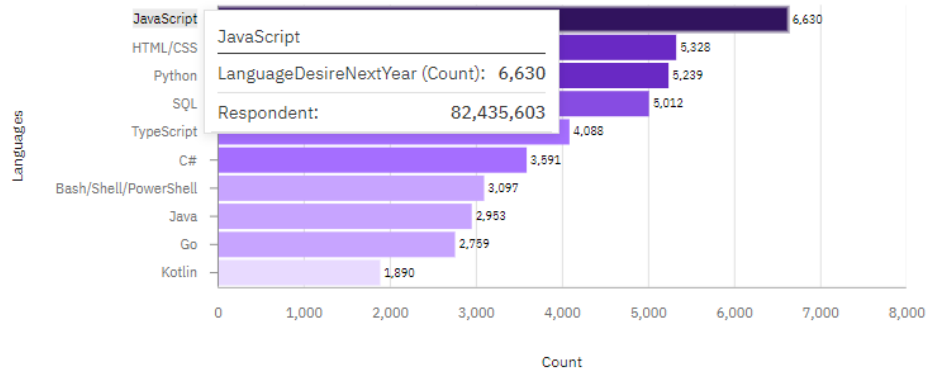


Top 10 Languages Desired Next Year



Respondent (Sum)

23,464,961 82,435,603

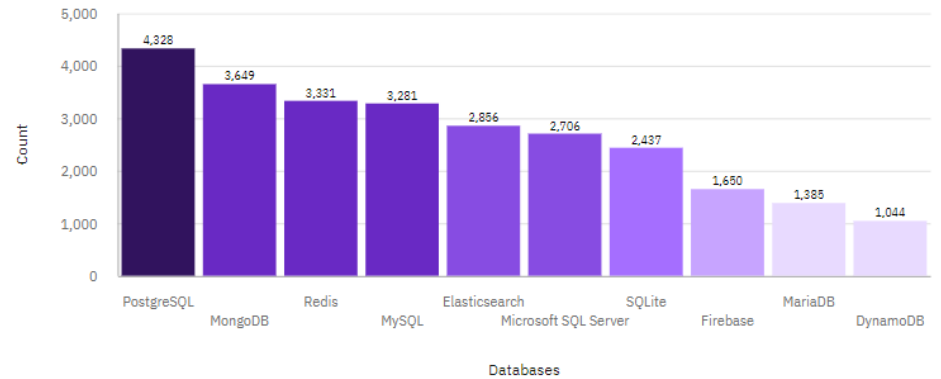


Databases Desired Next year



Respondent (Sum)

12,995,539 55,804,386



Platforms Desired Next Year



PlatformDesireNe...

Respondent (Sum)

307 5,865 3,752,980 73,486,491



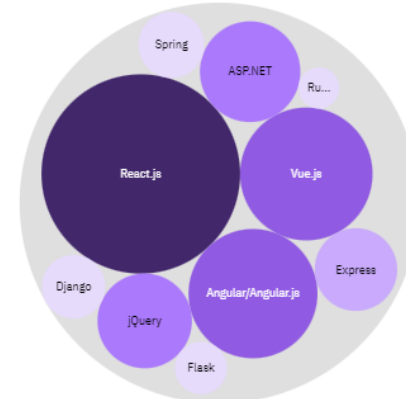
Top 10 Web Frames Desired Next Year



WebFrameDesire...

Respondent (Sum)

970 4,714 11,886,651 55,321,909





All tabs

Drag and drop data here to filter all tabs.



This tab

Gender

Man, Woman 2

Current Technology Usage

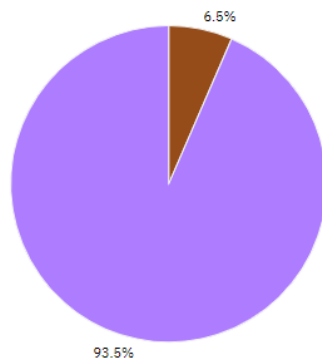
Future Technology Trend

Demographics



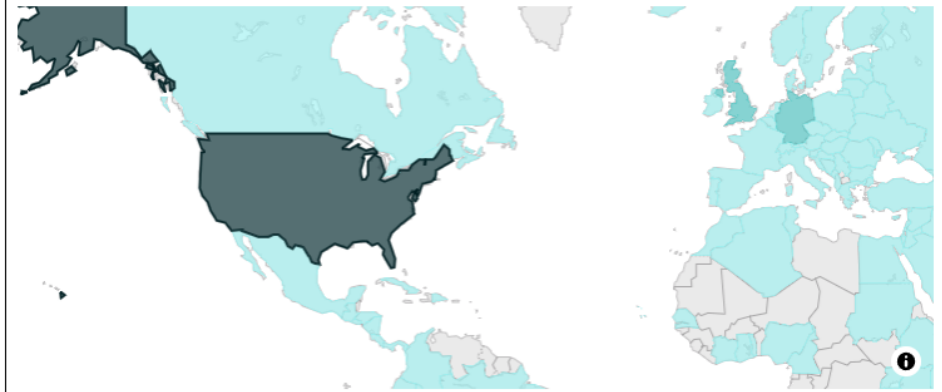
Respondent by Gender

Gender
● Woman ● Man

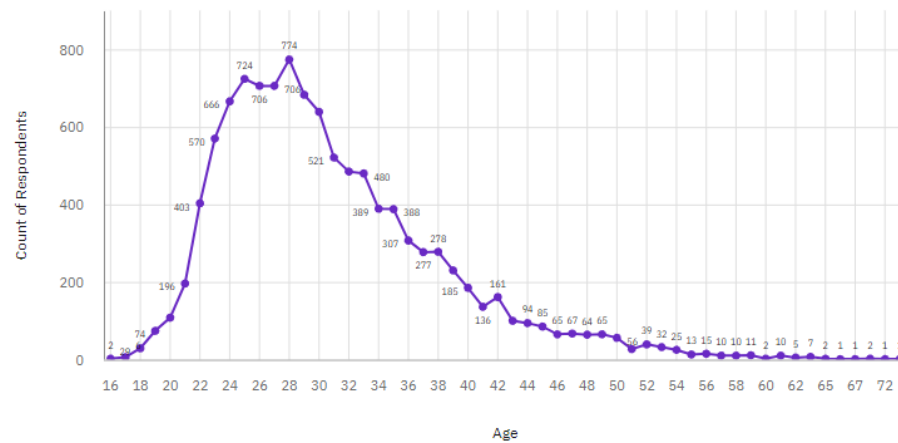


Respondent Regions

Respondent (Count)
1 3,068



Respondent Count by Age



Respondent by Gender colored by Education Level

EdLevel

● Associate degree ● Bachelor's degree (BA, BS, B.Eng., ... ● I never completed any formal edu...
● Master's degree (MA, MS, M.Eng., ... ● Other doctoral degree (Ph.D, Ed.D.... ● Primary/elementary school
● Professional degree (JD, MD, etc.) ● Secondary school (e.g. American ... ● Some college/university study wit...

