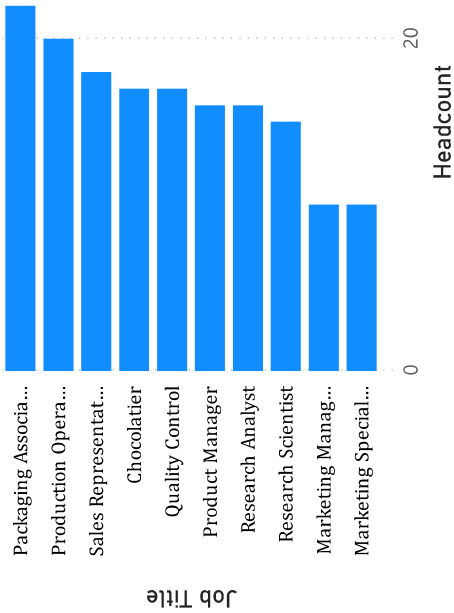
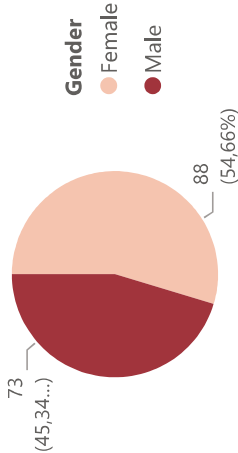


# Workforce Insights Dashboard: Visualizing Staff Metrics and Trends

Count of Individuals in Each Job Role



Gender Distribution: Breakdown of Staff Composition



- Job Title
- ☐ Chocolatier
  - ☐ Marketing Manager
  - ☐ Marketing Specialist
  - ☐ Packaging Associate
  - ☐ Product Manager
  - ☐ Production Operator
  - ☐ Quality Control
  - ☐ Research Analyst
  - ☐ Research Scientist
  - ☐ Sales Representative

HEADCOUNT

161

Average Salary

\$54K

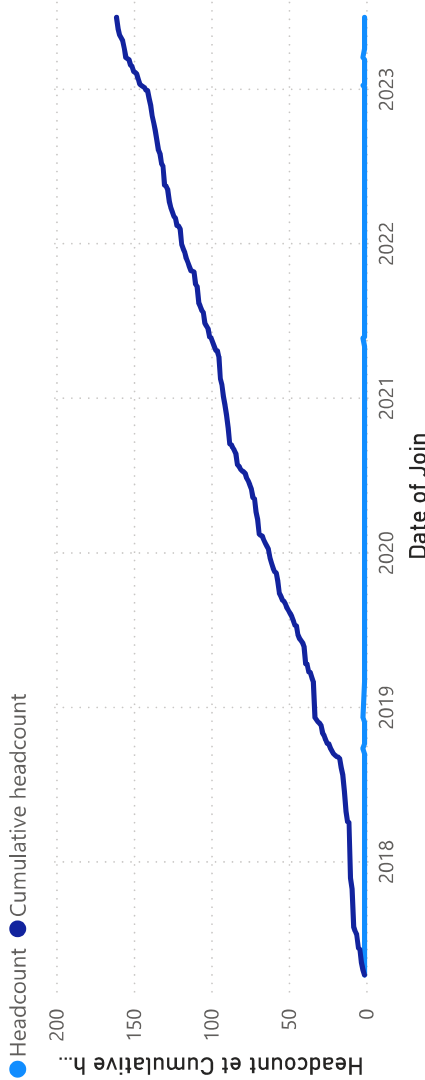
Average Leave Balance

16,42

Comparing Pay Across Job Titles

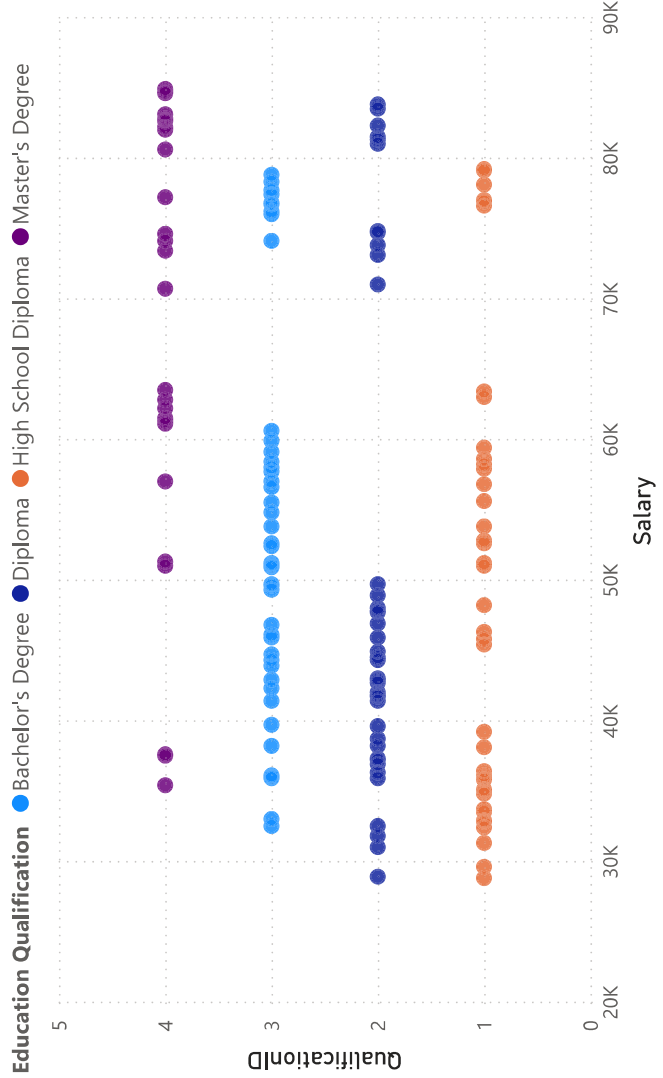
Job Title	AVGSalary	Headcount
Packaging Associate	\$33 409	22
Production Operator	\$37 500	20
Quality Control	\$43 135	17
Sales Representative	\$47 511	18
Chocolatier	\$52 176	17
Research Analyst	\$57 813	16
Marketing Specialist	\$62 170	10
Marketing Manager	\$73 530	10
Research Scientist	\$77 567	15
Product Manager	\$82 825	16
Total	\$54 231	161

Staff growth trend over time



# Workforce Insights Dashboard: Visualizing Staff Metrics and Trends

## Salary by Qualification

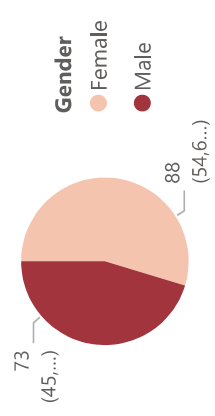


HEADCOUNT

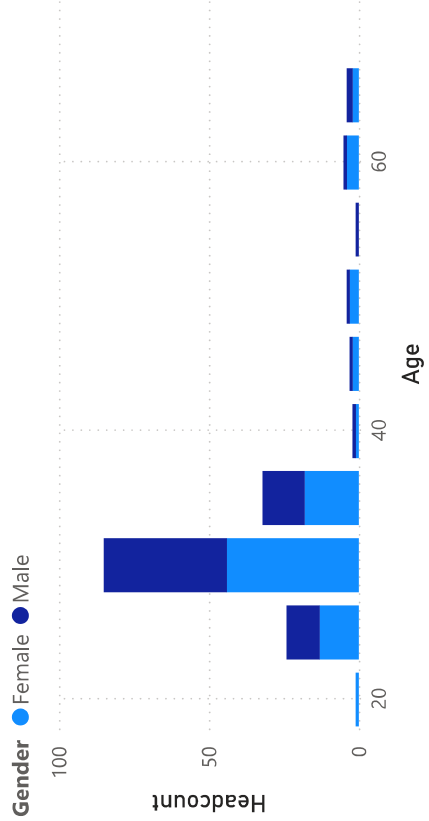
161

Average Salary

\$54K



## Age Distribution Across the Team



## Leave Balance Insights

