

blinkit

India's Last Minute App

FILTER PANEL

Outlet Location Type

All

Outlet Size

All

Item Type

All

\$1.20M

TOTAL SALES



\$141.0

Avg Sales



8523

NO OF ITEMS



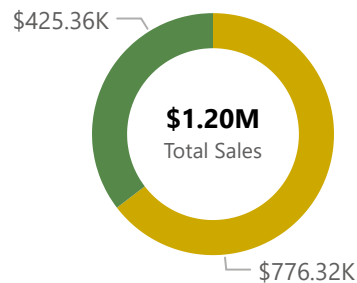
3.9

AVG RATING



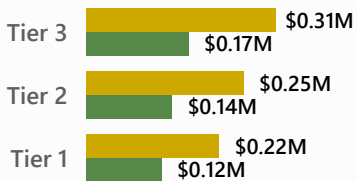
FAT CONTENT

Item F... ● Low Fat ● Regular

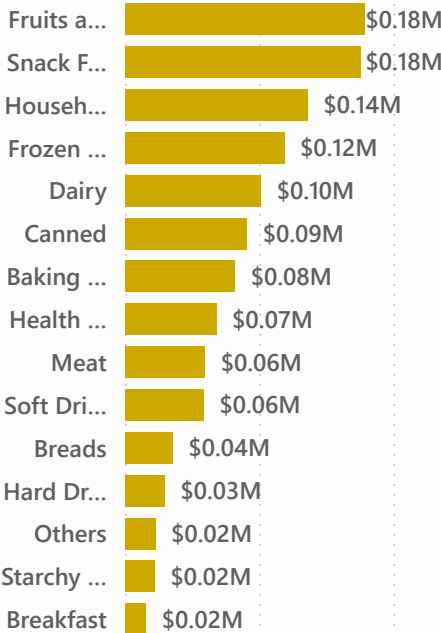


FAT BY OUTLET

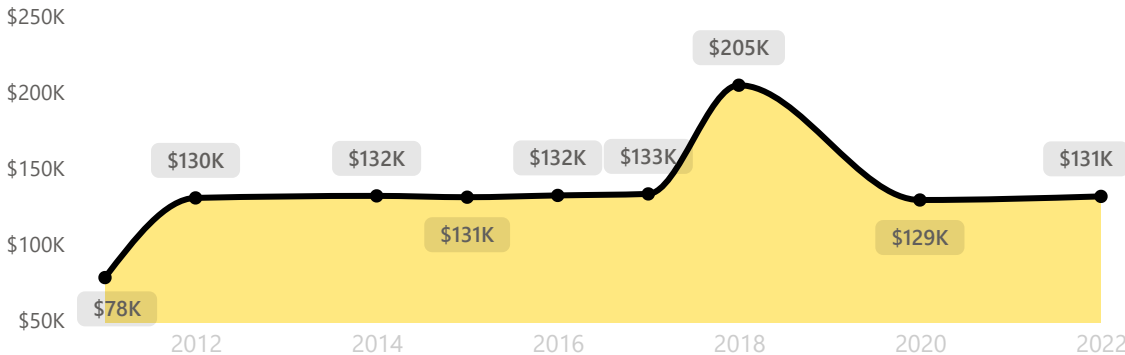
Ite... ● Low Fat ● Regular



ITEM TYPE

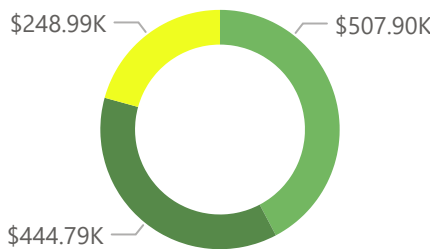


OUTLET ESTABLISHMENT

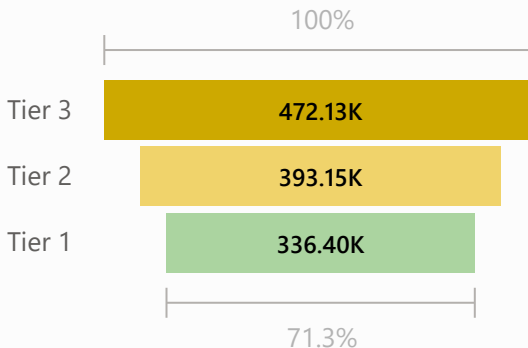


OUTLET SIZE

Outlet Size ● Medium ● Small ● High



OUTLET LOCATION



OUTLET TYPE

Outlet Type	Total Sales	No of items	Avg Sales	Avg rating	Item Visibility
Supermarket Type2	\$131.48K	928	\$142	4	0.06
Supermarket Type1	\$787.55K	5577	\$141	4	0.06
Grocery Store	\$151.94K	1083	\$140	4	0.10
Supermarket Type3	\$130.71K	935	\$140	4	0.06