

blinkit

India's Last Minute App

\$1.20M

TOTAL SALES



\$141

AVG SALES



8523

NO OF ITEMS



3.9

AVG RATING



Outlet Location Type

All

Outlet Size

All

Item Type

All

Total Sales

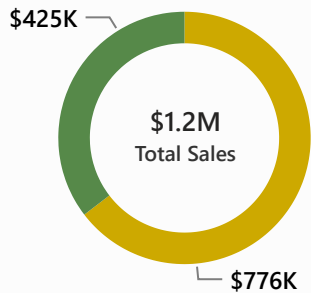
Avg Sales

No of Items

Avg Rating

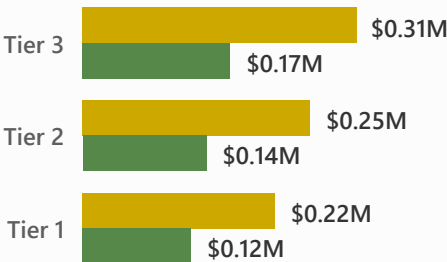
FAT CONTENT

Low Fat Regular

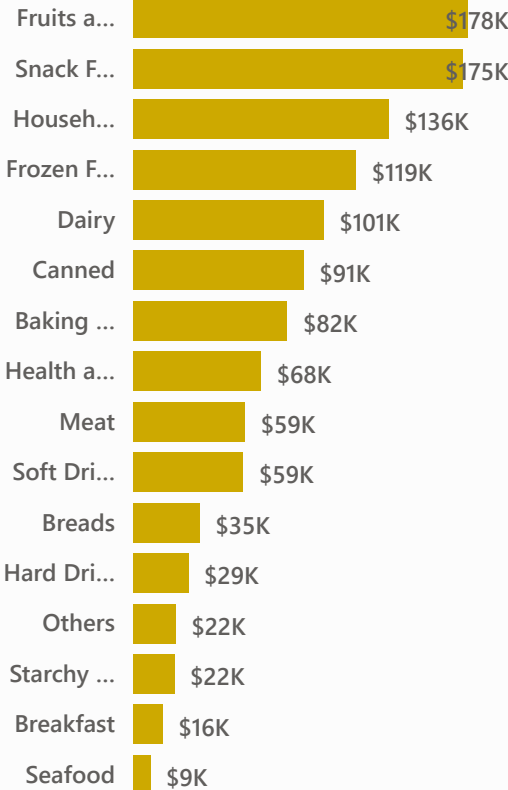


FAT BY OUTLET

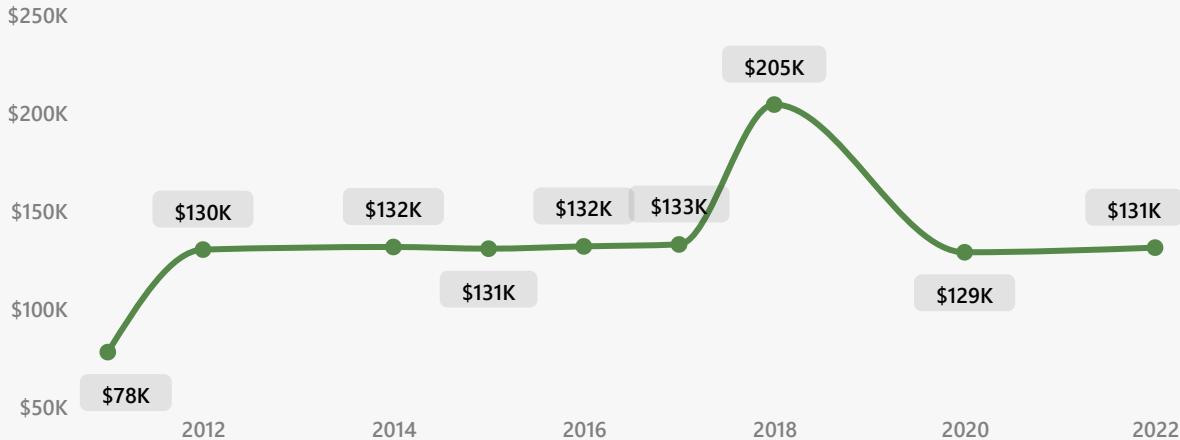
Low Fat Regular



ITEM TYPE

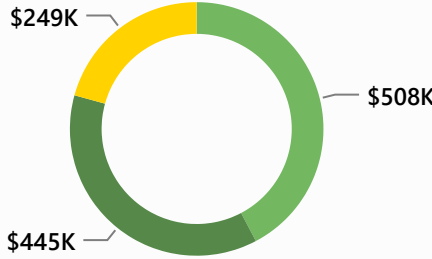


OUTLET ESTABLISHMENT

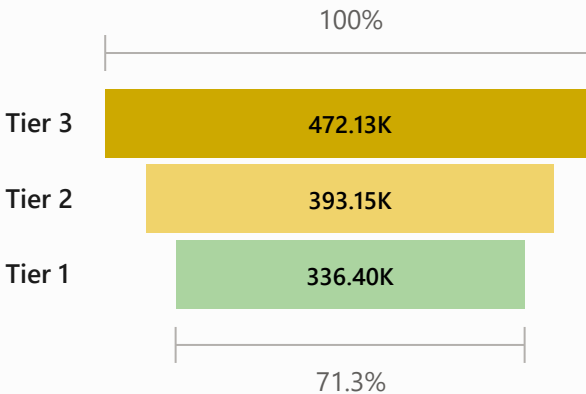


OUTLET SIZE

Medium Small High



OUTLET LOCATION



OUTLET TYPE

Outlet Type	Total Sales	No of Items	Avg Sales	Avg Rating	Item Visib
Supermarket Type1	\$787.5K	5577	\$141.2	4	0.06
Grocery Store	\$151.9K	1083	\$140.3	4	0.10
Supermarket Type2	\$131.5K	928	\$141.7	4	0.06
Supermarket Type3	\$130.7K	935	\$139.8	4	0.06