

TOTAL SALES

118.73M

TOTAL PROFIT

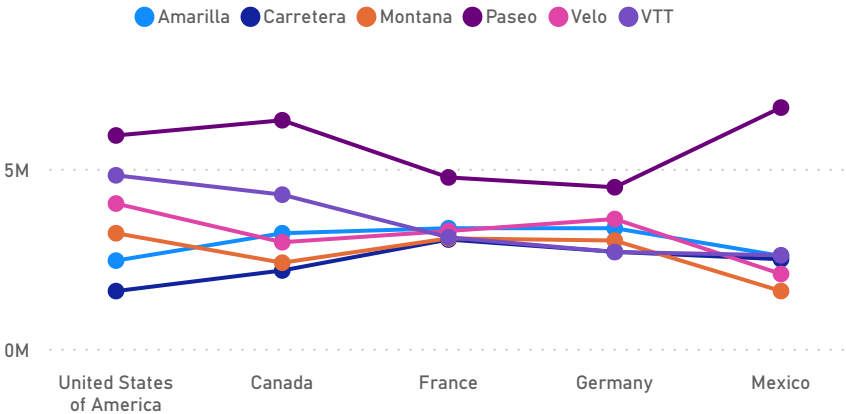
16.89M

UNITS SOLD

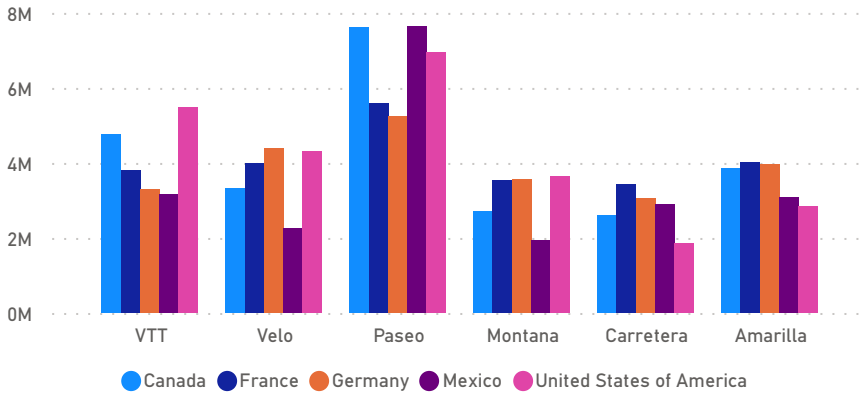
1.13M

COGS BY PRODUCT

BY MONTH



SALES BY PRODUCT AND COUNTRY



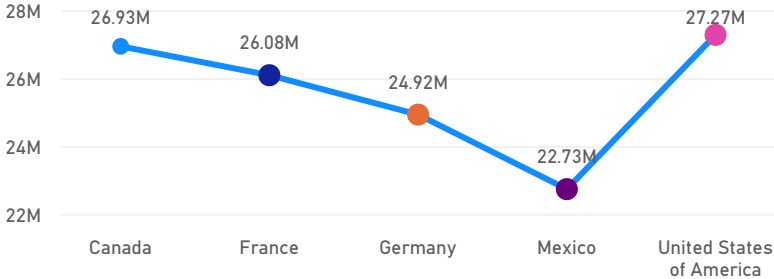
RESULTS BREAKDOWN

BY COUNTRY

Country	Average of Sales	Average of Profit
United States of America	1,78,784.50	21,396.72
Canada	1,77,768.96	25,208.78
France	1,73,958.37	27,007.29
Germany	1,67,895.29	26,288.49
Mexico	1,49,638.23	20,768.02

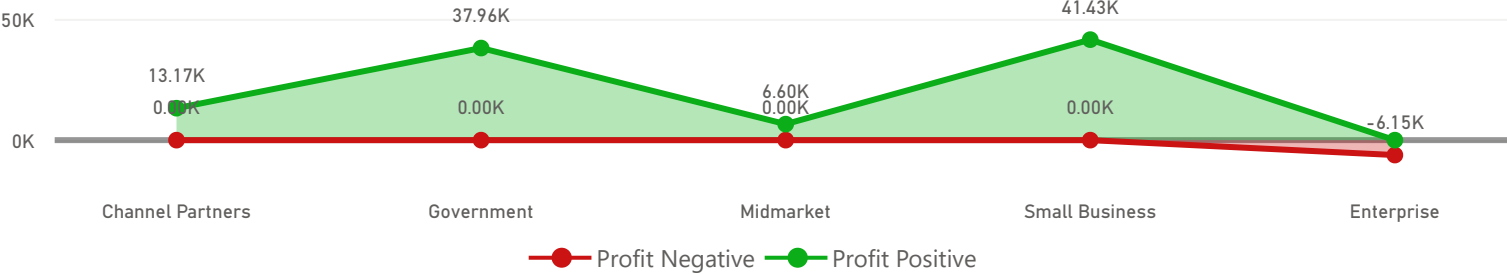
GROSS SALES

BY COUNTRY



PROFIT

BY SEGMENT



PRODUCT UNITS SOLD

BY MONTH

Product	January	February	March	April	May	June	July	August	September	October	November	December
VTT	5	5	5	6	5	11	5	6	11	22	11	17
Velo	6	5	5	5	6	11	6	6	10	23	10	16
Paseo	10	10	10	10	10	20	10	10	20	40	21	31
Montana	5	5	5	5	5	9	5	4	10	18	9	13
Carretera	4	5	5	5	4	10	4	4	10	18	10	14
Amarilla	5	5	5	4	5	9	5	5	9	19	9	14