

BANK LOAN REPORT | SUMMARY



SUMMARY

OVERVIEW

DETAILS

grade



A

B

C

D

E

F

G

purpose



car

credit card

Debt consolidation

educational

home improvement

house

major purchase

Total Loan Applications

38.6k

MTD
4.3k

MOM
6.91%

Total Funded Amount

\$435.8M

MTD
\$54.0M

MOM
13.04%

Total Amount Recieved

\$473.1M

MTD
\$58.1M

MOM
15.84%

Average Interest Rate

12.05%

MTD
12.36%

MOM
3.47%

Average Debt to income

13.33%

MTD
13.67%

MOM
2.73%

Good Loan Issued



Good Loan Total Application

33.2k

Good Loan Total Funded Amount

\$370.2M

Good Loan Total Amount Recieved

\$435.8M

Bad Loan Issued



Bad Loan Total Application

5.3k


Bad Loan Total Funded Amount

\$65.5M

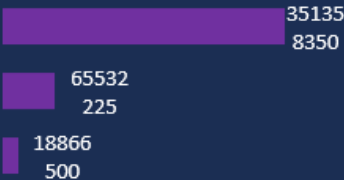
Bad Loan Total Amount Recieved

\$37.3M

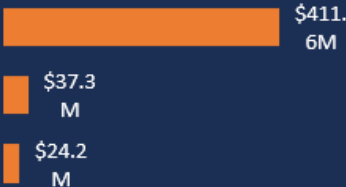
Loan Status Of Applications



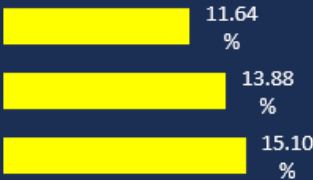
Funded Amount



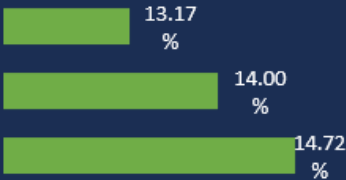
Amount Recieved



Interest Rate



DTI



BANK LOAN REPORT | OVERVIEW



SUMMARY

OVERVIEW

DETAILS

grade

A

B

C

D

E

F

G

purpose

car

credit card

Debt consolidation

educational

home improvement

house

maior purchase

Total Loan Applications

38.6k

MTD
4.3k

MOM
6.91%

Total Funded Amount

\$435.8M

MTD
\$54.0M

MOM
13.04%

Total Amount Recieved

\$473.1M

MTD
\$58.1M

MOM
15.84%

Average Interest Rate

12.05%

MTD
12.36%

MOM
3.47%

Average Debt to income

13.33%

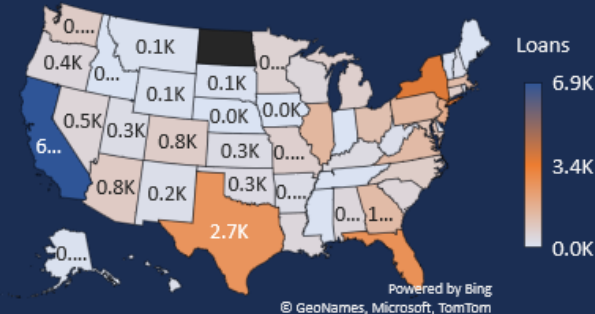
MTD
13.67%

MOM
2.73%

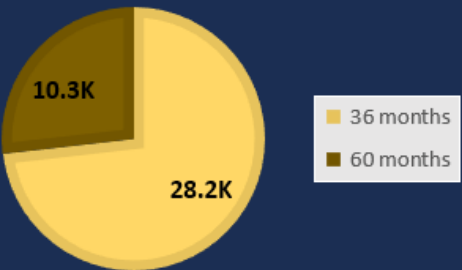
Total Loan Applications by Months



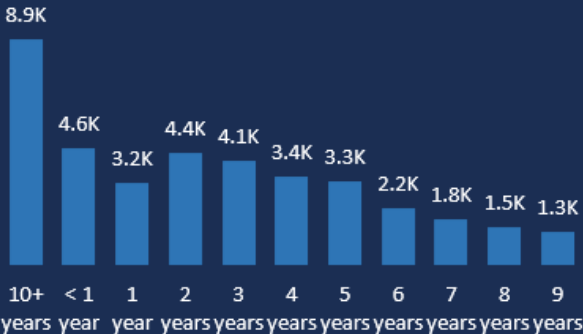
Total Loan Applications by States



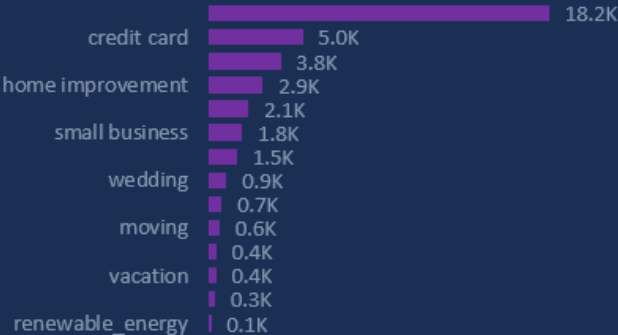
Total Loan Applications by Term



Total Loan Applications by Employee Length



Total Loan Applications By Purpose



Total Loan Applications by Home Ownership

