

Credit Card Transaction Report

Revenue

55M

Total Interest

7.8M

Amount

44.5M

Count

655.7K

Card_Category	Sum of Revenue	Sum of Total_Trans_Amt	Sum of Interest_Earned
Blue	46,139,397.74	36957875	6495888
Silver	5,586,332.28	4586746	812081
Gold	2,454,072.16	2024078	373784
Platinum	1,135,608.05	953314	161629
Total	55,315,410.23	44522013	7843382

Q4

Q3

Q2

Q1

Week_Start_Date

All

F

M

Mid income

low income

High income

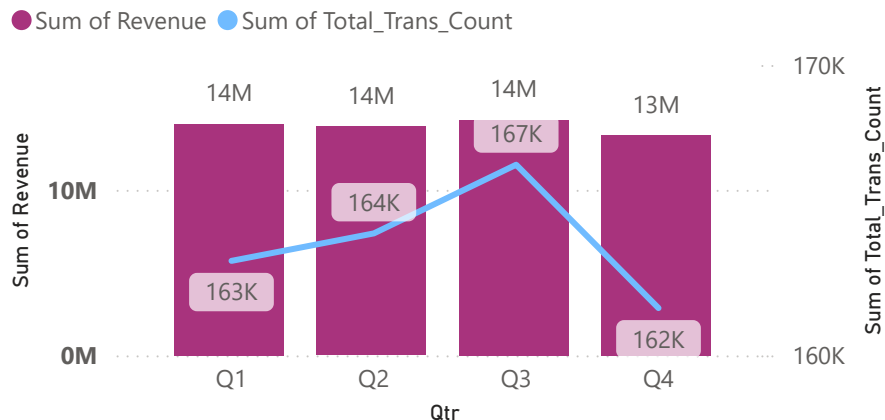
Silver

Blue

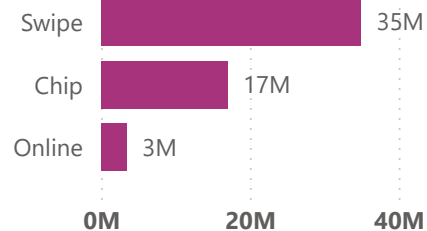
Gold

Platinum

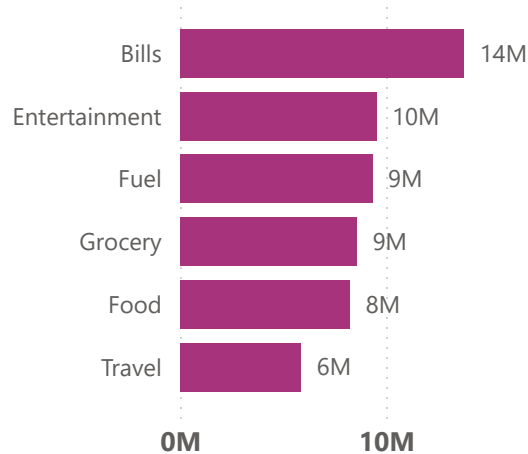
Revenue and Total_Trans_Count



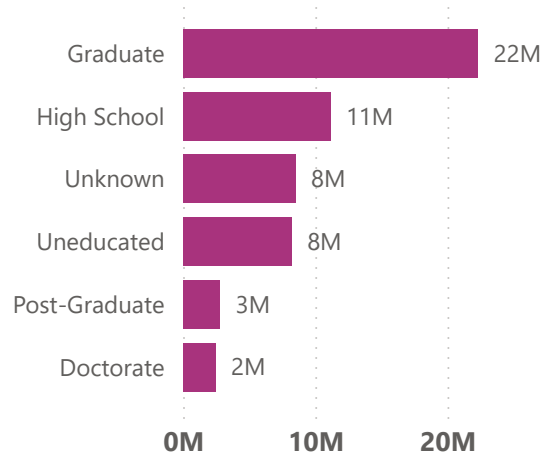
Revenue by Card Use



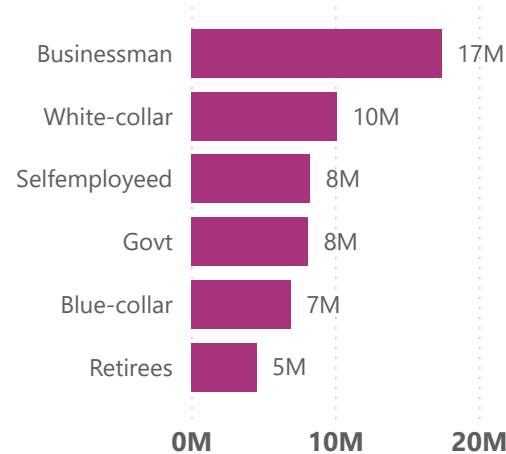
Revenue by Exp_Type



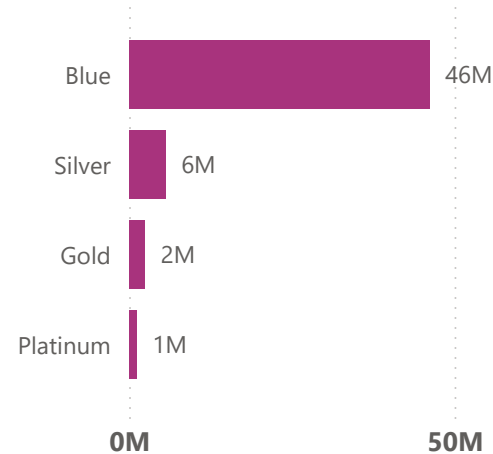
Revenue by Education Level



Revenue by Job



Revenue by Card



Credit Card Customer Report

Revenue

55M

Total Interest

7.8M

Income

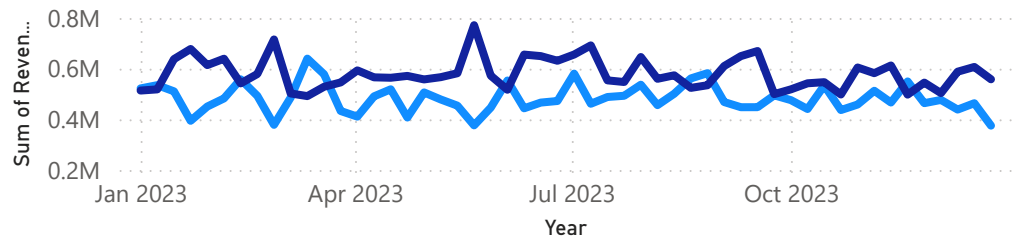
576M

CSS


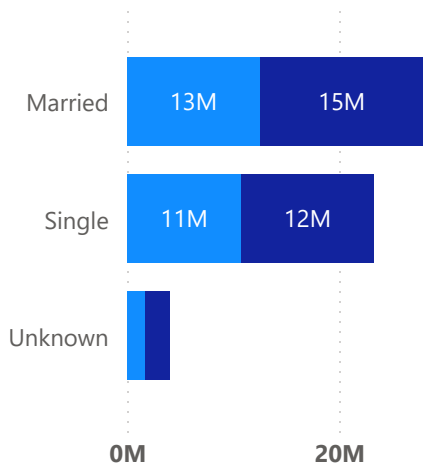
32.24K

Sum of Revenue by Year, Quarter, Month, Day and Gender

Gender ● F ● M



Revenue by Marital Status



Week_Start_Date

All

Silver

Blue

Gold

Platinum

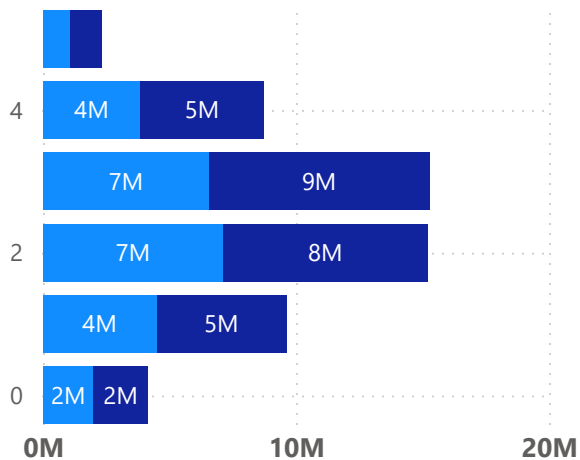
Swipe

Online

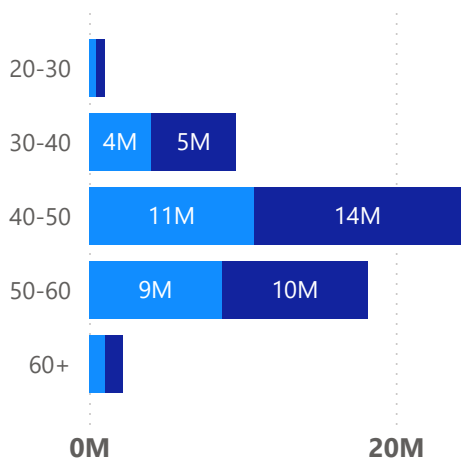
Chip

Customer_Job	Sum of Revenue	Sum of Income	Sum of Interest_Earned
Blue-collar	6,904,278.57	72262158	952801
Businessman	17,387,832.31	186959919	2539390
Govt	8,111,701.37	88773989	1160016
Retirees	4,535,184.24	48675030	630359
Selfemployeed	8,261,757.81	75313288	1119742
Total	55,315,410.23	575914439	7843382

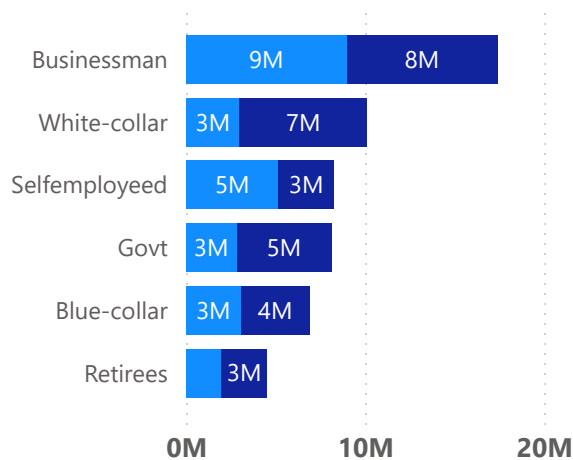
Revenue by Dependent



Revenue by AgeGroup



Revenue by Job



Revenue by Education

