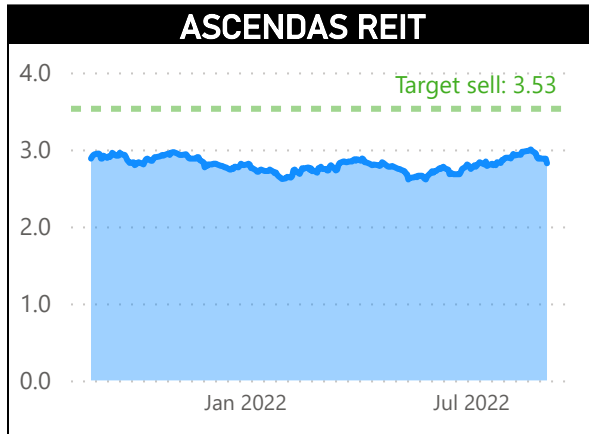


12M STOCK TREND

Data as of
31 August 2022



Last Close

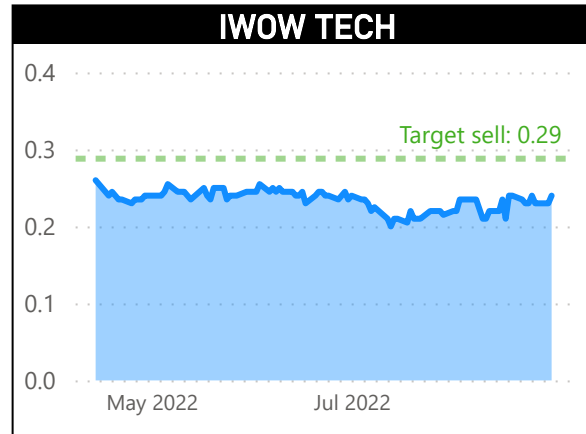
\$2.82

Bought at: 2.94 (-\$0.12)

Yield on Cost

5.31%

Curr Yield: 5.50% (-0.19%)



Last Close

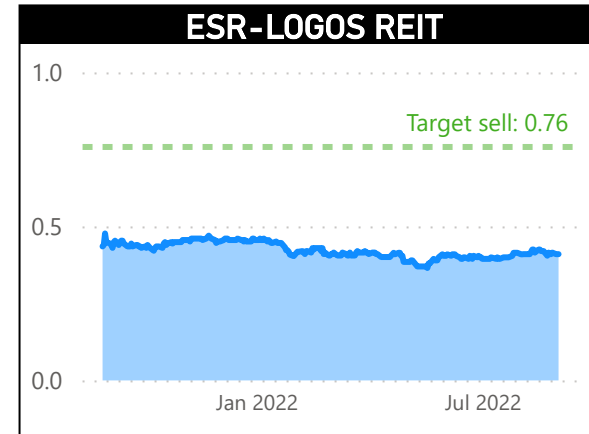
\$0.24

Bought at: 0.24 (-\$0.00)

Yield on Cost

1.70%

Curr Yield: 1.67% (+0.03%)



Last Close

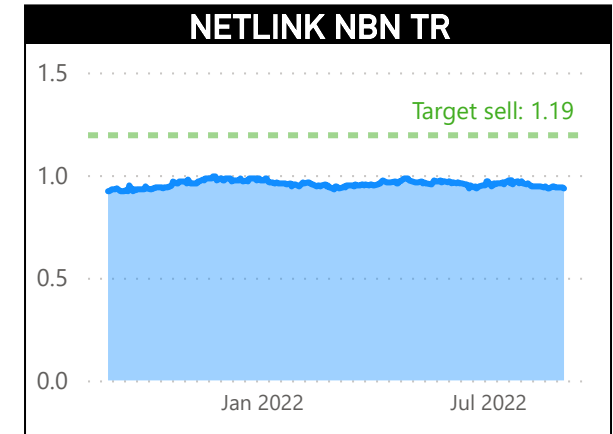
\$0.41

Bought at: 0.63 (-\$0.22)

Yield on Cost

4.53%

Curr Yield: 7.07% (-2.54%)



Last Close

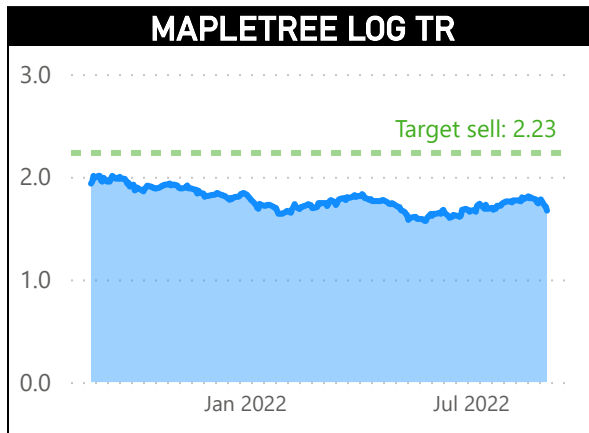
\$0.94

Bought at: 1.00 (-\$0.06)

Yield on Cost

0.00%

Curr Yield: 0.00%



Last Close

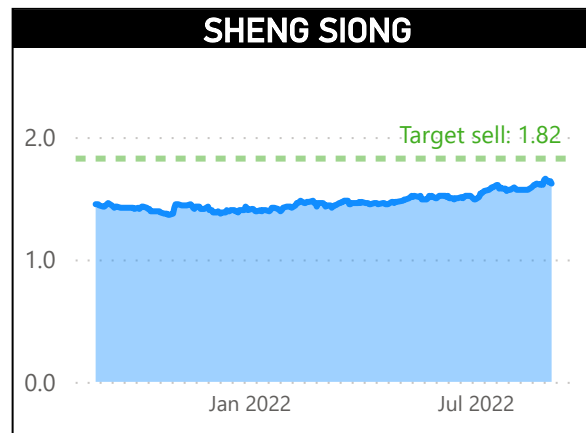
\$1.67

Bought at: 1.86 (-\$0.19)

Yield on Cost

4.81%

Curr Yield: 5.33% (-0.52%)



Last Close

\$1.62

Bought at: 1.52 (+\$0.10)

Yield on Cost

4.08%

Curr Yield: 3.83% (+0.25%)



Last Close

\$0.98

Bought at: 1.00 (-\$0.03)

Yield on Cost

0.00%✓

Curr Yield: 0.00%