

From 2013 - 2020

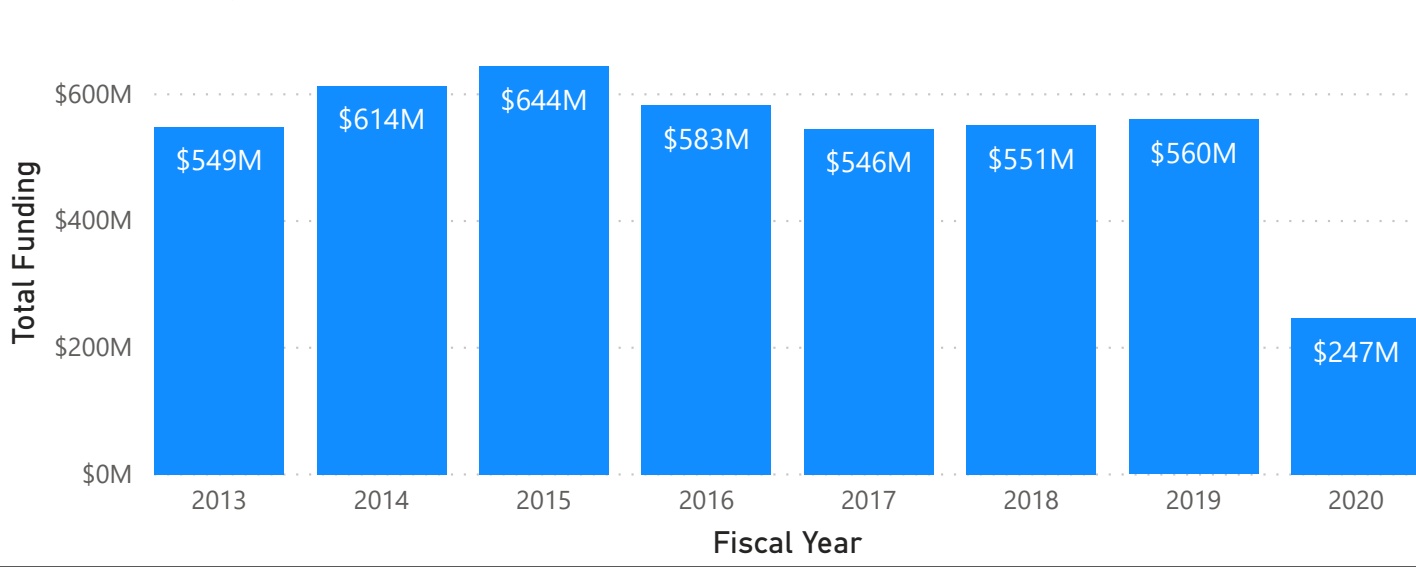
Total Funding

Total Grants

\$4,294,276,631

10,934

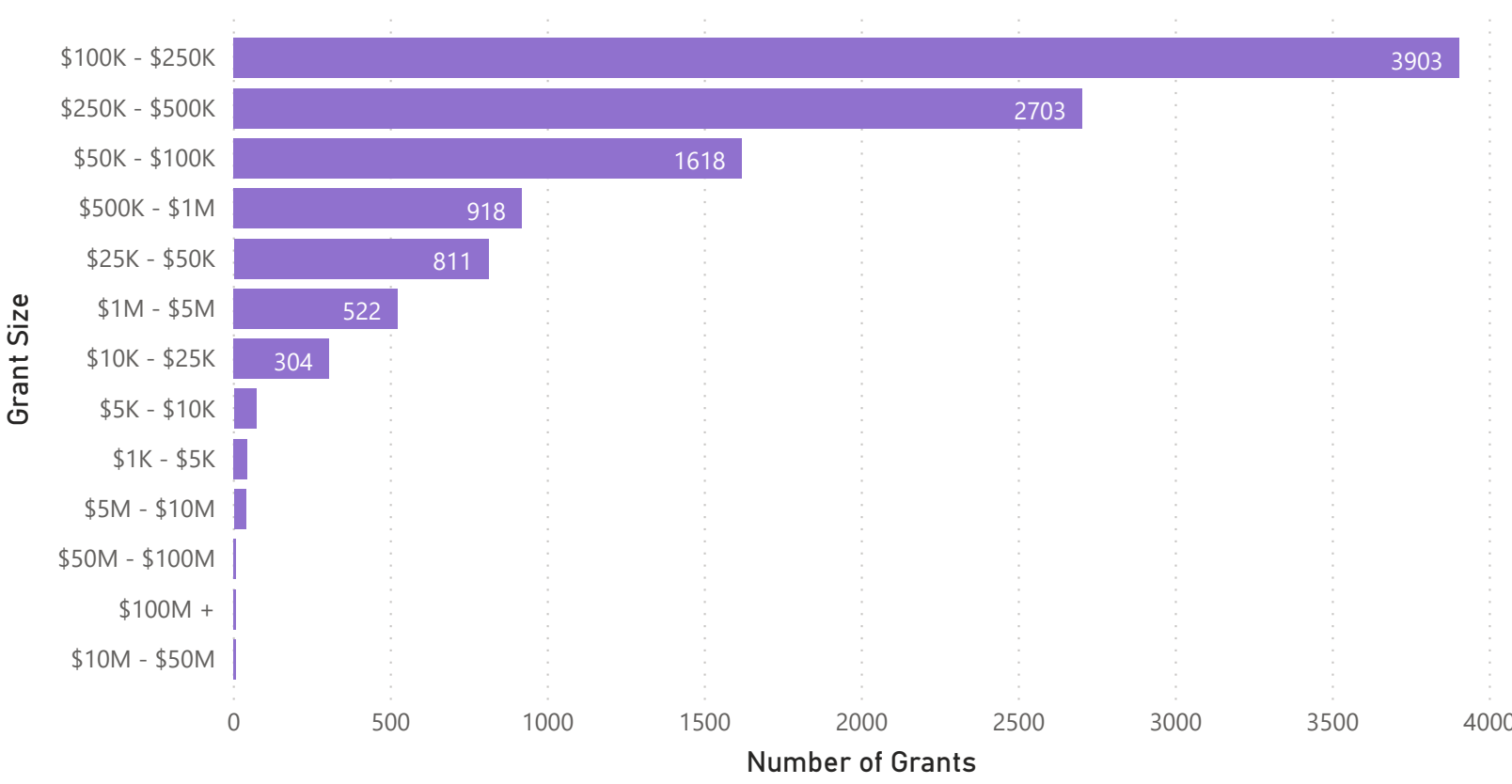
Total Funding Per Year From 2013 - 2020



Top Recipients From 2013 - 2020

Grantee	Grant Amount
Foundation for Detroit's Future	125,000,000.00
Blue Meridian Partners Inc.	100,000,000.00
National Academy of Sciences	100,000,000.00
Institute of International Education, Inc.	90,186,246.00
Rockefeller Philanthropy Advisors	48,000,000.00
Center on Budget and Policy Priorities	13,125,000.00
Demos: A Network for Ideas and Action, Ltd.	11,000,000.00
United States Artists, Inc.	10,000,000.00
National Employment Law Project	9,700,000.00
UNIDOSUS	9,000,000.00
ColorofChange Org Education Fund, Inc.	8,250,000.00
Family Values at Work: A Multi-State Consortium, Inc.	8,160,000.00
Vera Institute of Justice	8,000,000.00
NAACP Legal Defense and Educational Fund, Inc.	7,500,000.00
ProPublica, Inc.	7,500,000.00
Center for Popular Democracy	7,200,000.00

Funding By Grant Size From 2013 - 2020



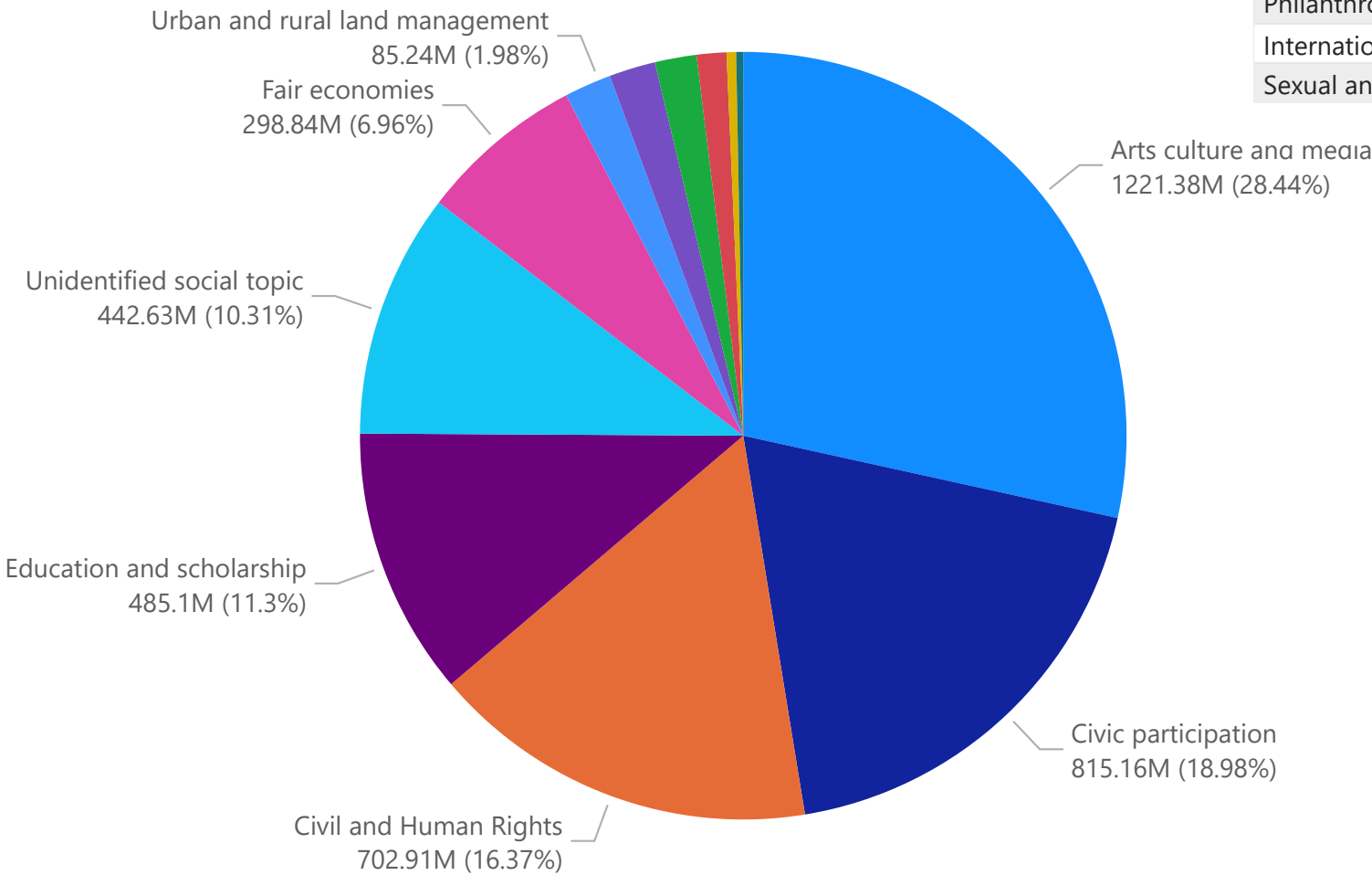
Funding By Region from 2013 - 2020



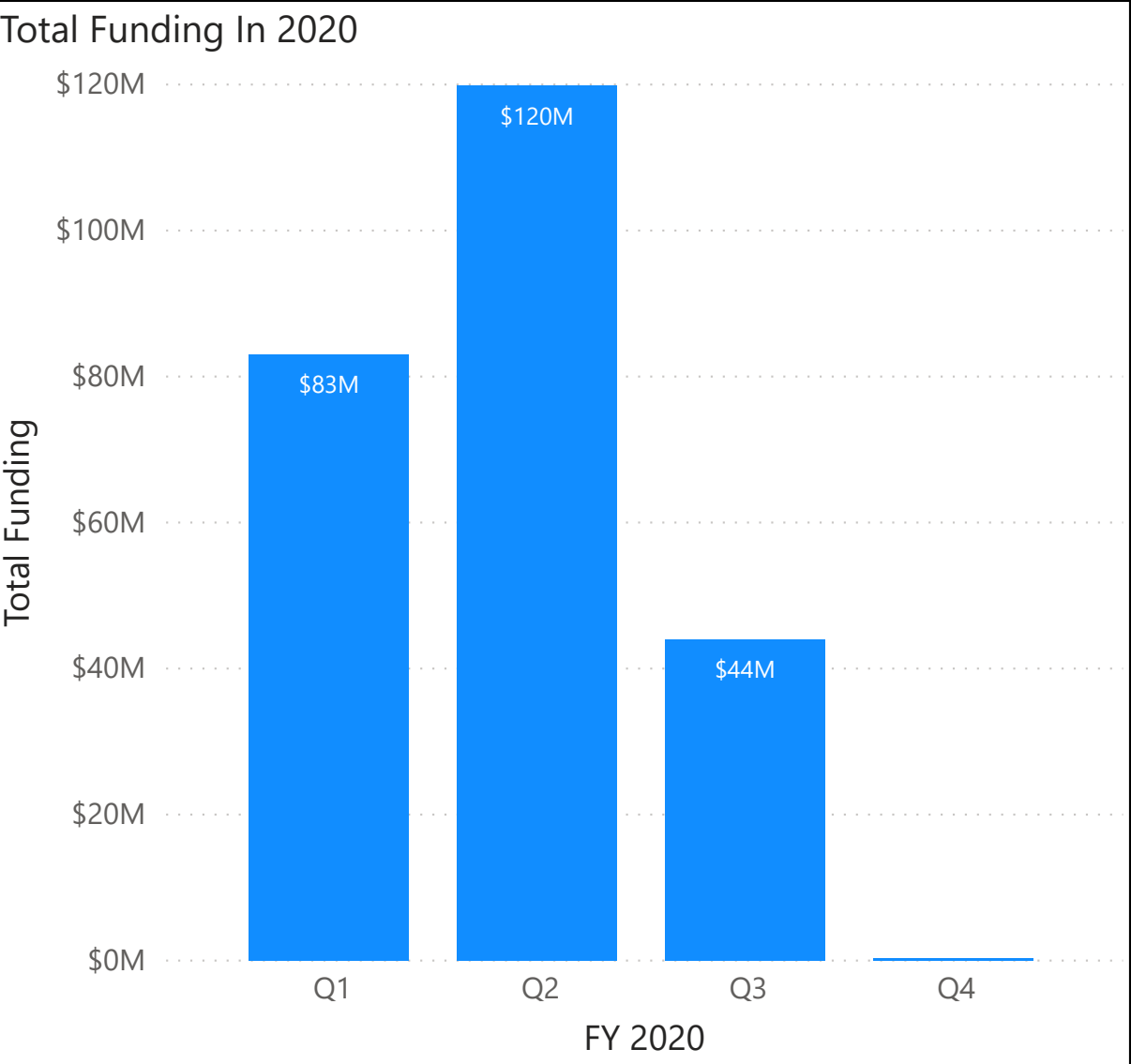
Region	Total Funding	Number of Grants	Avg Grant Amount
United States	3,296,622,640.00	7,128	462,489.15
Southern Africa	129,944,511.00	371	350,254.75
Mexico and Central America	116,610,157.00	493	236,531.76
Brazil	110,950,764.00	437	253,891.91
Andean Region	97,066,193.00	338	287,178.09
West Africa	96,654,446.00	327	295,579.35
China	93,588,874.00	382	244,997.05
India, Sri Lanka and Nepal	89,971,604.00	327	275,142.52
Middle East and North Africa	88,752,336.00	274	323,913.64
Indonesia	88,474,063.00	317	279,097.99
Eastern Africa	85,641,043.00	540	158,594.52
Total	4,294,276,631.00	10,934	3,167,670.73

Funding by Topic (Social Issue) From 2013 - 2020

Topic	Total Funding	Number of Grants	Avg Grant Amount
Arts culture and media	1,221,382,142.00	3,375	361,891.01
Civic participation	815,160,879.00	1,892	430,846.13
Civil and Human Rights	702,908,060.00	1,855	378,926.18
Education and scholarship	485,101,186.00	1,202	403,578.36
Unidentified social topic	442,626,348.00	1,047	422,756.78
Fair economies	298,843,695.00	510	585,968.03
Urban and rural land management	85,237,146.00	253	336,905.72
Government policy and practice	83,869,057.00	261	321,337.38
Technology	75,482,962.00	234	322,576.76
Philanthropy	53,724,775.00	182	295,191.07
International affairs	17,265,199.00	74	233,313.50
Sexual and reproductive health and rights	12,675,182.00	49	258,677.18



Total 2020 Funding	Total 2020 Grants	% of 2020 Funding Goal (\$600M)
\$246,948,885	973	41.16%



Top Recipients in 2020

Grantee	Grant Amount	Topic
Alliance for Youth Organizing	4,000,000.00	Civic participation
Mayor's Fund to Advance New York City	3,000,000.00	Education and scholarship
Publish What You Pay	2,500,000.00	Civil and Human Rights
LatinoJustice PRLDEF	2,400,000.00	Civic participation
Southern Coalition for Social Justice	2,400,000.00	Civic participation
American Civil Liberties Union Foundation (ACLUF)	2,300,000.00	Civic participation
NEO Philanthropy, Inc.	2,130,000.00	Civic participation
Borealis Philanthropy	2,000,000.00	Philanthropy
Federation of Agencies for Social and Educational Assistance	2,000,000.00	Civic participation
Henry Ford Estate	2,000,000.00	Arts culture and media
New America Foundation	2,000,000.00	Technology
New York Community Trust AKA Community Funds, Inc.	2,000,000.00	Philanthropy
Consortium for Agrarian Reform	1,850,000.00	Civic participation
Lembaga Gemawan	1,850,000.00	Civic participation
Borealis Philanthropy	1,695,000.00	Civil and Human Rights
Enterprise Community Partners, Inc.	1,672,000.00	Civic participation
New Venture Fund	1,650,500.00	Technology
Institute for Local Self-Reliance	1,625,000.00	Civic participation
Mary Reynolds Babcock Foundation	1,600,000.00	Fair economies
Native American Rights Fund	1,600,000.00	Civic participation
The National Association of Latino Arts and Culture	1,600,000.00	Arts culture and media

