



Formação Power BI Analyst

Desafio de Projeto Dio.

Sales Report

Selecione a data

1/09/2013



1/12/2014



119M

Total de Vendas

1M

Unidades Vendidas

9M

Soma de Descontos

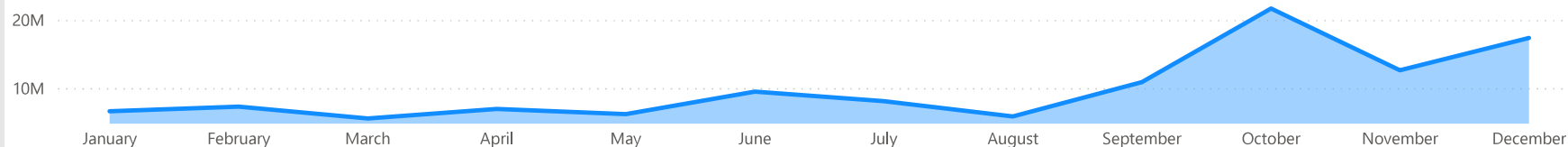
17M

Lucro Total

102M

Soma de COGS

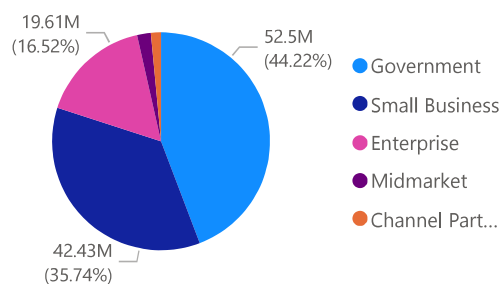
Vendas por mês



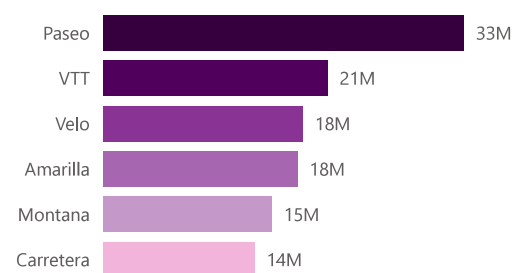
Vendas por Segmento

Gráfico Barra

Gráfico Pizza



Vendas por Produto



Vendas por País

Mapa

Árvore





Formação Power BI Analyst

Desafio de Projeto Dio.

Report de Lucro Detalhado

2013

2014

Year

2014

Country

Sum of Profit
16,893,702.26

2013

3,878,464.51

2014

13,015,237.75

Canada
2,725,557.11

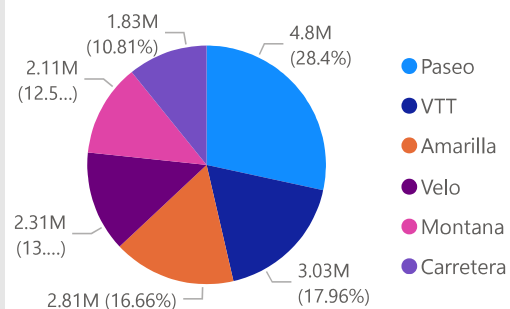
France
2,969,688.61

Germany
2,562,169.35

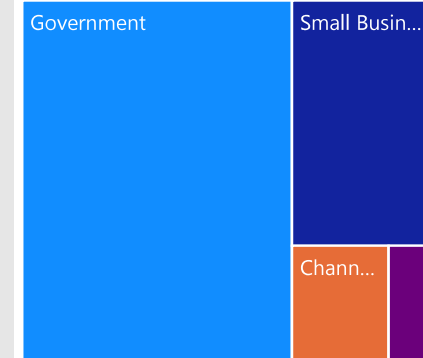
Mexico
2,314,852.85

United States of Ameri...
2,442,969.84

Lucro por Produto



Lucro por Segmento



Lucro por Trimestre

● Increase ● Decrease ● Total

