



HR Analytics Dashboard

Human Resources

Research & Development

Sales

Total Employee

1470

Total Attrition

237

Job Satisfaction

2.73

Married Employees

Married

673

Single

470

Divorced

327

Gender Distribution

Male

882

Female

588

Top 5 Roles with Most Employees

Sales Executive

326

Research Scientist

292

Laboratory Technician

259

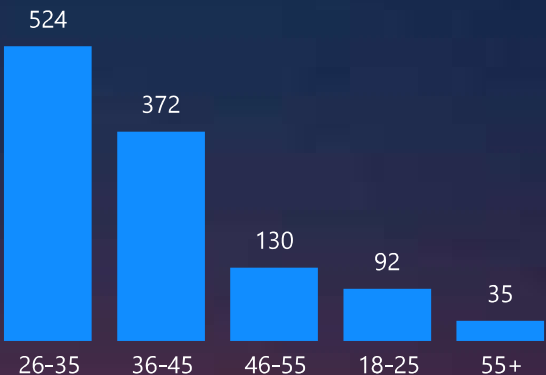
Manufacturing Director

145

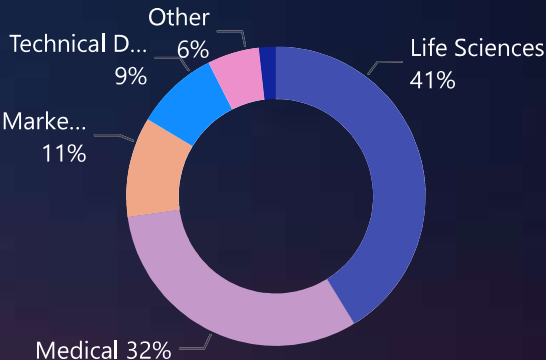
Healthcare Representative

131

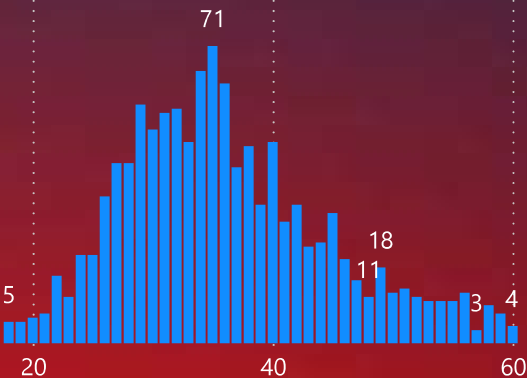
Total Employees by Age



Employee Details by Education



Age Distribution



Average Age

37

Average Salary

\$6.5K

Most Senior Employees

EmpID	Age	JobRole
RM1210	60	Healthcare Representative
RM412	60	Manager
RM428	60	Sales Executive
RM537	60	Sales Executive
RM880	60	Sales Executive
RM007	59	Laboratory Technician
RM064	59	Sales Executive
RM071	59	Sales Executive
RM106	59	Manager
RM226	59	Research Scientist
RM233	59	Human Resources
RM744	59	Manufacturing Director
RM759	59	Manager
RM898	59	Sales Executive
RM920	59	Manufacturing Director

Total Employee

1470

Total Attrition

237

Attrition Rate

16.12%

Average Age

37

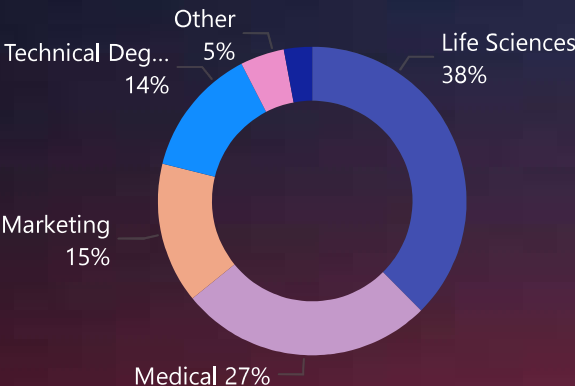
Average Salary

\$6.5K

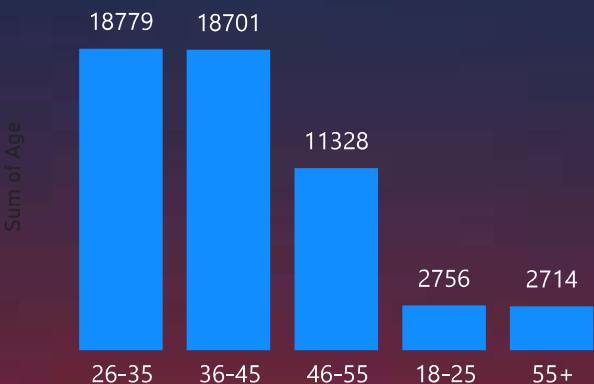
Average Years

7.0

Attrition by Education

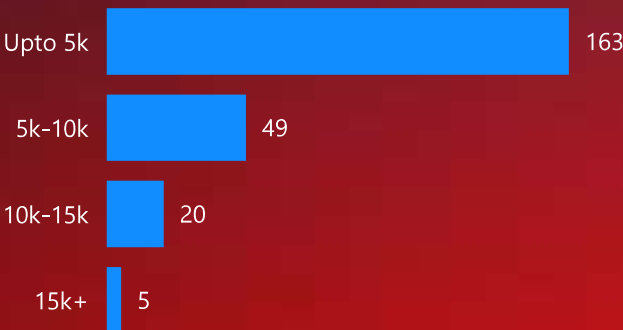


Attrition by Age

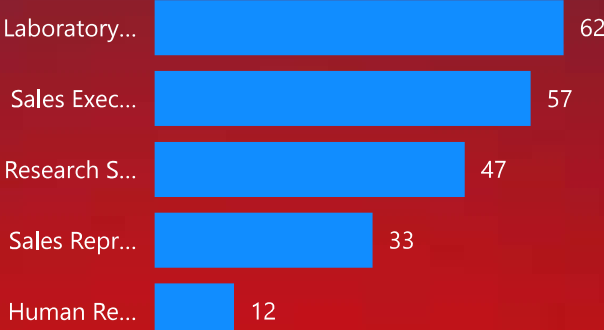


JobRole	1	2	3	4	Total
Sales Representative	7	10	9	7	33
Sales Executive	16	9	18	14	57
Research Scientist	13	10	15	9	47
Research Director		1	1		2
Manufacturing Director	2	2	4	2	10
Manager	1	2	1	1	5
Laboratory Technician	20	8	21	13	62
Human Resources	5	2	3	2	12
Healthcare Representative	2	2	1	4	9
Total	66	46	73	52	237

Attrition by Age



Attrition based on Job Roles



Years in Company

