



# PIZZA SALES ANALYSIS

Pizza Category

All

1/1/2015



12/31/2015



Home

Top Pizzas

817.86K

Total Revenue

21,350

Total Orders

49,574

Total Pizzas Sold

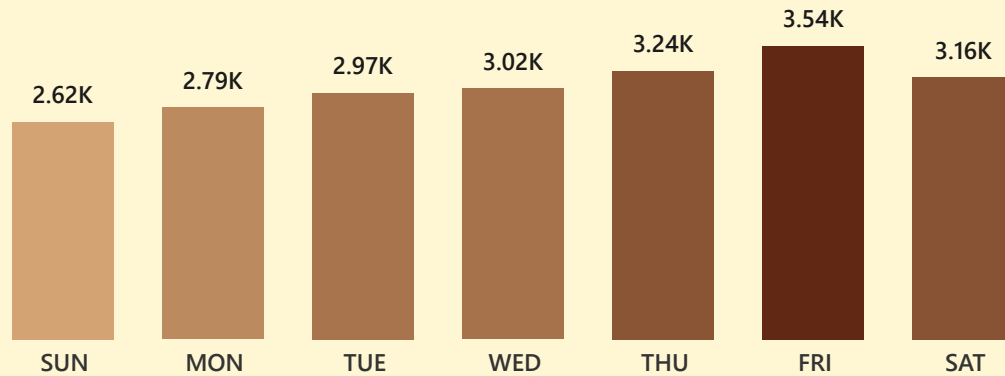
38.31

Avg Order Value

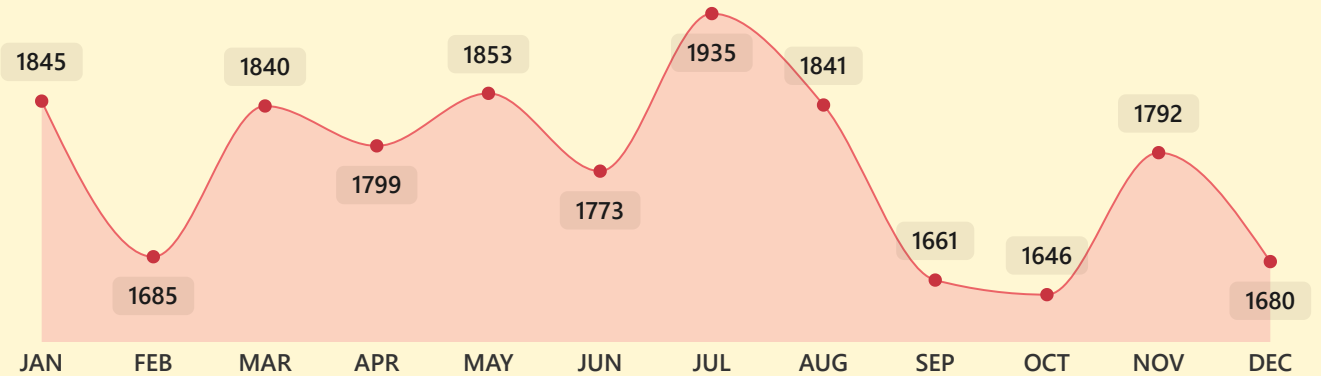
2.32

Avg Pizzas Per Order

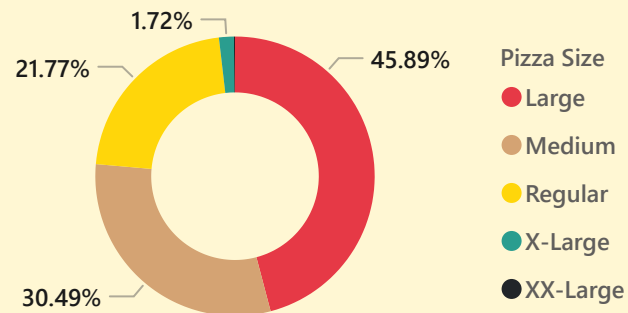
## DAY TREND FOR TOTAL ORDERS



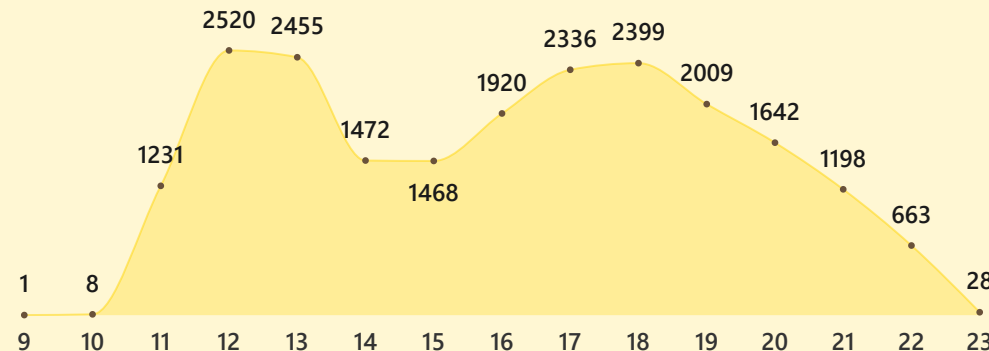
## MONTHLY TREND FOR TOTAL ORDERS



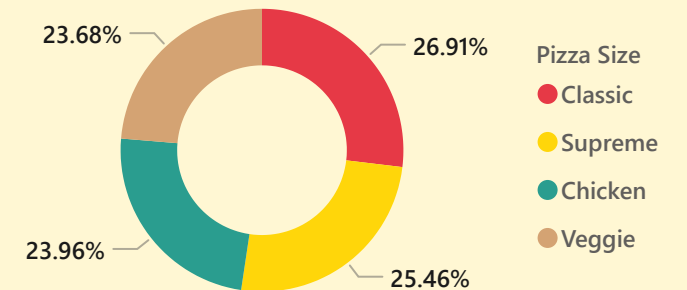
## REVENUE % BY PIZZA SIZE



## HOURLY TREND FOR TOTAL ORDERS



## REVENUE % BY PIZZA CATEGORY





# PIZZA SALES ANALYSIS

Pizza Category

All

1/1/2015



12/31/2015



Top Pizzas

Home

817.86K

Total Revenue

21,350

Total Orders

49,574

Total Pizzas Sold


38.31

Avg Order Value

2.32

Avg Pizzas Per Order

## TOP 5 PIZZAS BY REVENUE



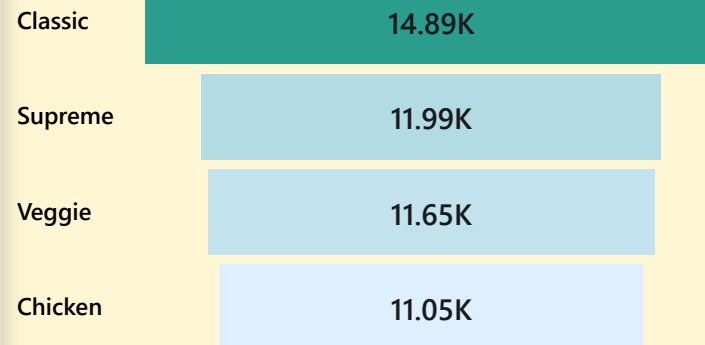
## TOP 5 PIZZAS BY QUANTITY SOLD



## LOWEST REVENUE PIZZAS



## TOTAL PIZZAS SOLD BY PIZZA CATEGORY



## LEAST SELLING PIZZAS

