

# Credit Card Transaction Report

Revenue

57M

Total\_Interest

8M

Amount

46M

CSS

3

card_category ▲	Revenue	Sum of interest_earned	Sum of annual_fees
Platinum	11,35,608.05	1,61,629.05	20665
Gold	25,33,682.16	3,84,755.16	57565
Silver	56,59,108.98	8,21,922.98	189590
Blue	4,71,88,611.62	66,14,172.62	2733690
Total	5,65,17,010.81	79,82,479.81	3001510

Q4

Q3

Q2

Q1

week\_start\_date

All

F

M

Gold

Blue

Silver

Platinum

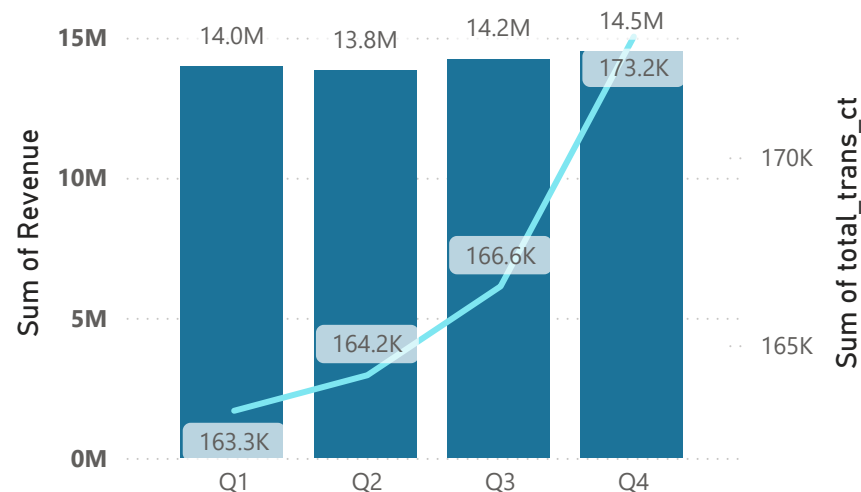
Low

Med

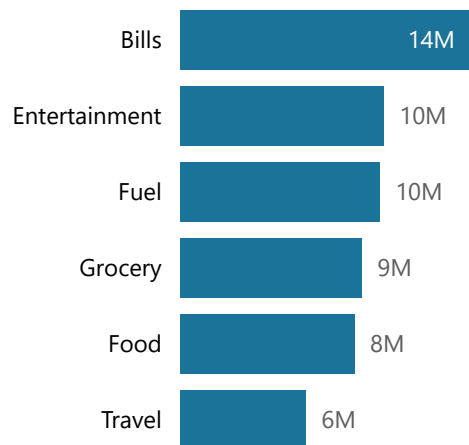
High

QTR Revenue and total trans count

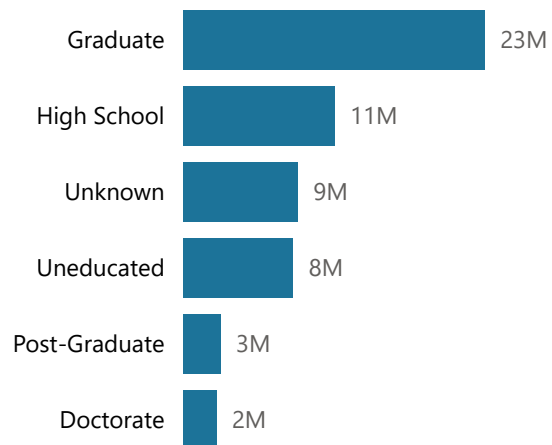
Sum of Revenue Sum of total\_trans\_ct



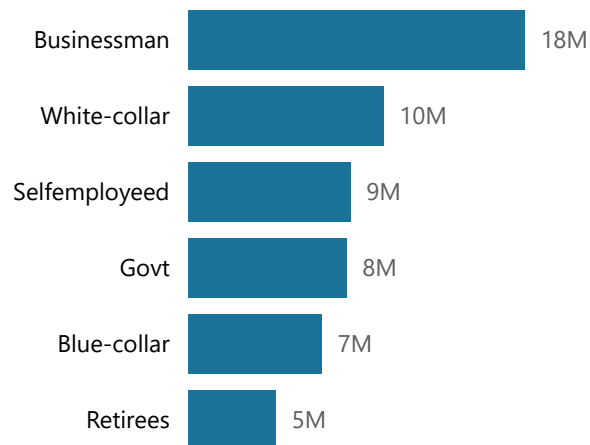
Revenue by Expenditure type



Revenue by Education



Revenue by Customer Job



Revenue by Use Chip

