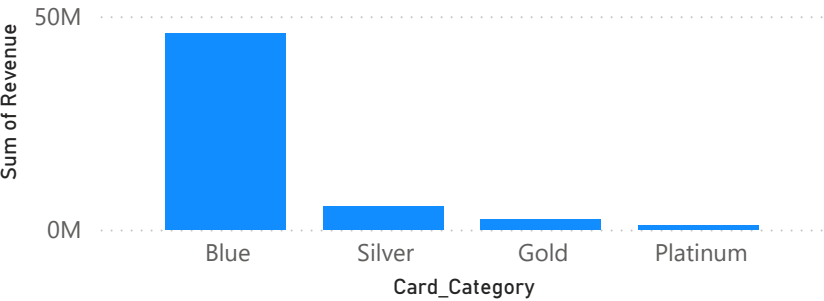
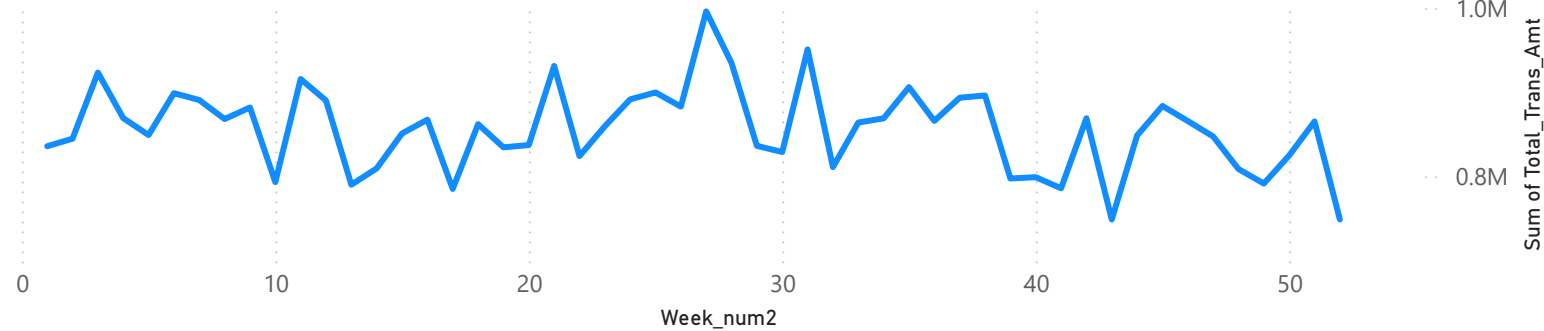


Sum of Revenue by Card_Category



Week_num2	Sum of Revenue	Previous_Week_Revenue	Current_Week_Revenue	wow_revenue
52	933137	1070444	933137	-12.8%
51	1070444	1026553	1070444	4.3%
50	1026553	980160	1026553	4.7%
49	980160	1008780	980160	-2.8%
48	1008780	1047116	1008780	-3.7%
47	1047116	1078921	1047116	-2.9%

Sum of Total_Trans_Amt by Week_num2



Activation_30_Days	%CT Count of Activation_30_Days
0	42.53%
1	57.47%
Total	100.00%

Delinquent_Acc	%GT Count of Delinquent_Acc
0	93.93%
1	6.07%
Total	100.00%

Delinquent_Acc	Blue-collar	Businessman	Govt	Retirees	Selfemployed	White-collar	Total
1	0.86%	1.00%	1.12%	0.60%	1.65%	0.84%	6.07%
0	14.76%	17.81%	13.97%	9.15%	23.82%	14.41%	93.93%
Total	15.62%	18.81%	15.09%	9.75%	25.47%	15.26%	100.00%

Credit Card Transaction Report

Avg of Client_Num by Qtr

Q4 Q3 Q2 Q1

Week_Start_Date

All

Revenue

55.3M

Total Transaction

44.5M

Total Interest

7.8M

Transaction Vol

655.7K

Avg of Client_Num by Gender

F

M

Avg of Client_Num by Card_Category

Silver

Blue

Gold

Platinum

Income

Med

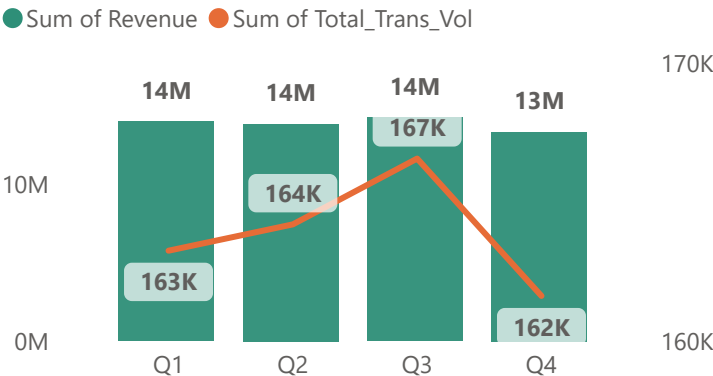
Low

High

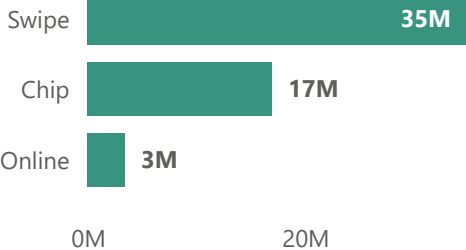
Card_Category Sum of Revenue Sum of Interest_Earned Sum of Total_Trans_Amt

Blue	46139521	6496011	36957875
Gold	2454073	373785	2024078
Platinum	1135608	161629	953314
Silver	5586343	812092	4586746
Total	55315545	7843517	44522013

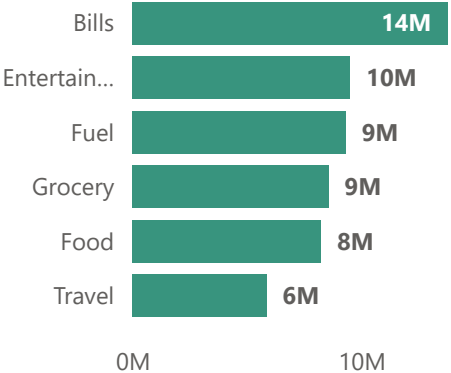
Revenue Total Transactions



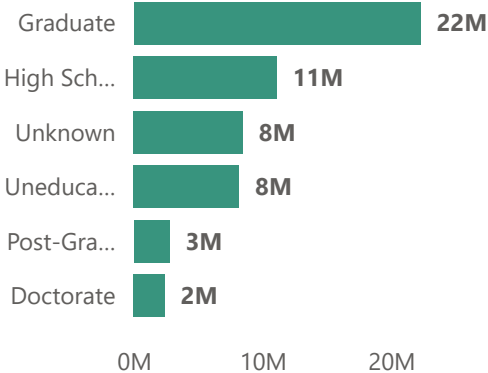
Revenue by Chip



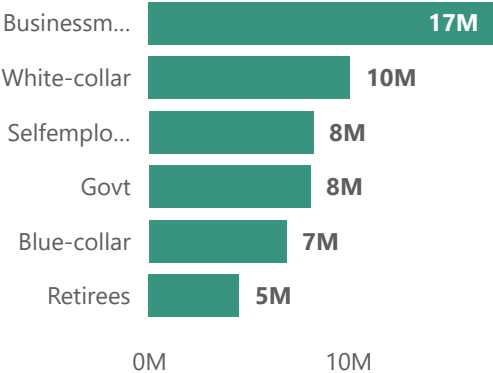
Revenue by Expenditure Type



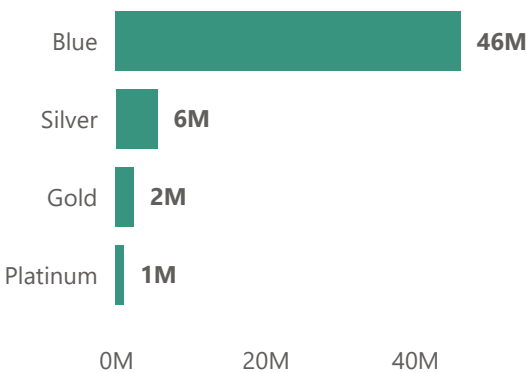
Revenue by Education



Revenue by Job



Revenue by Card Category



Credit Card Customer Report

Revenue

55.3M

Total Interest

7.8M

Income

575.9M

CSS

3.19

Avg of Client_Num by Qtr

Q4

Q3

Q2

Q1

Week_Start_Date

All

Avg of Client_Num by Card_Category

Silver

Blue

Gold

Platinum

Used Chip

Swipe

Online

Chip

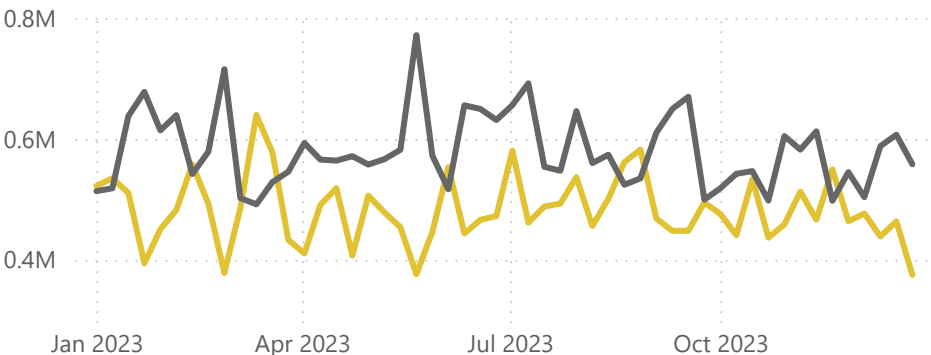
M

30M

F

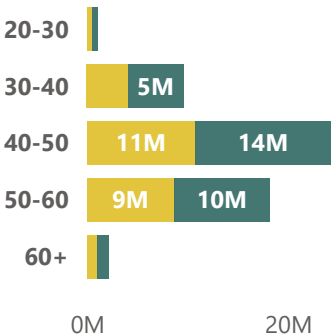
25M

Revenue by Week

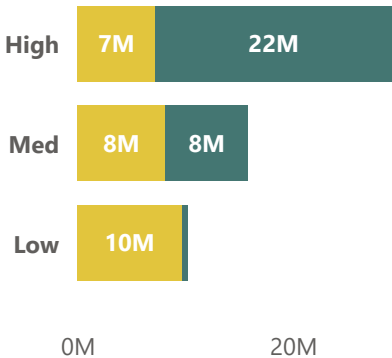


Customer_Job	Sum of Income	Sum of Revenue	Sum of Interest_Earned
Blue-collar	72262158	6904307	952829
Businessman	186959919	17387850	2539408
Govt	88773989	8111727	1160042
Retirees	48675030	4535195	630370
Selfemployeed	75313288	8261781	1119765
White-collar	103930055	10114685	1441103
Total	575914439	55315545	7843517

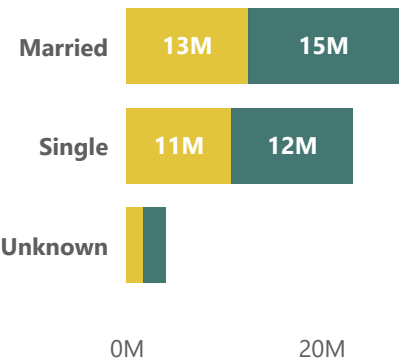
Revenue By Age Group



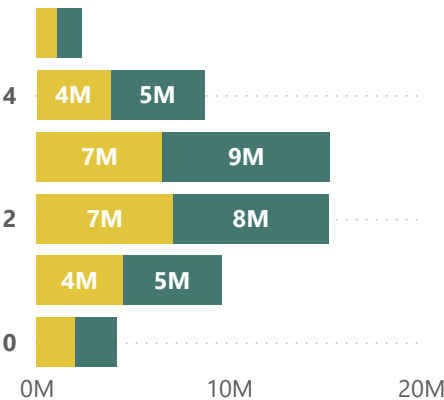
Revenue By Income Group



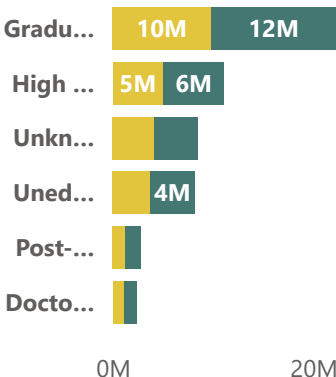
Revenue By Marital Status



Revenue By Dependent



Revenue By Education



Revenue By State

