

AMAN'S ONLINE SHOP DASHBOARD

Qtr 1

Qtr 2

Qtr 3

Qtr 4

Delhi

17K

Sum of Amount

224

Sum of Quantity

2695

Sum of Profit

5186

Sum of AOV

Sum of Amount by State

Delhi



0K

10K

20K

Sum of Quantity by Category

Electronics 13%

Furniture 21%

Clothing 66%

Sum of Amount by CustomerName

5K

0K



Sum of Quantity by PaymentMode

Credit Card 7%

Debit Card 15%

UPI 19%

COD 52%

Profit By Month

2K

1K

0K

January

February

Sum of Profit by Sub-Category

Bookcases

Phones

Printers

Accessories

Tables

0

200

400

600

AMAN'S ONLINE SHOP DASHBOARD

Qtr 1

Qtr 2

Qtr 3

Qtr 4

All



438K

Sum of Amount

5615

Sum of Quantity


37K

Sum of Profit

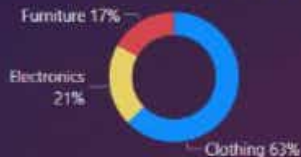
121K

Sum of AOV


Sum of Amount by State



Sum of Quantity by Category



Profit By Month



Sum of Amount by CustomerName



Sum of Quantity by PaymentMode



Sum of Profit by Sub-Category



AMAN'S ONLINE SHOP DASHBOARD

Qtr 1

Qtr 2

Qtr 3

Qtr 4

All

62K

Sum of Amount

745

Sum of Quantity


9684

Sum of Profit

16K

Sum of AOV

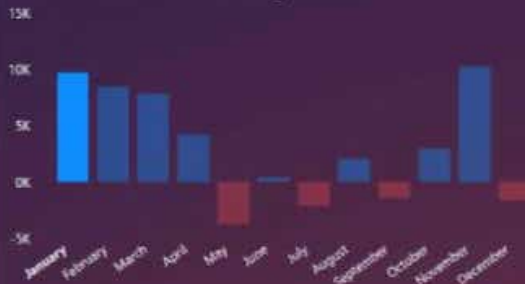
Sum of Amount by State



Sum of Quantity by Category



Profit By Month



Sum of Amount by CustomerName



Sum of Quantity by PaymentMode



Sum of Profit by Sub-Category



AMAN'S ONLINE SHOP DASHBOARD

Qtr 1

Qtr 2

Qtr 3

Qtr 4

All

161K

Sum of Amount

2008

Sum of Quantity

26K

Sum of Profit

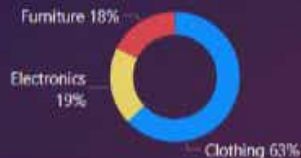
44K

Sum of AOV

Sum of Amount by State



Sum of Quantity by Category



Profit By Month



Sum of Amount by CustomerName



Sum of Quantity by PaymentMode



Sum of Profit by Sub-Category

