

Credit Card Transaction Report

Q4

Q3

Q2

Q1

week_start_date

All

Total Revenue
Earned

57M

Total
Transcation
amount

46M

Total Interest
Earned

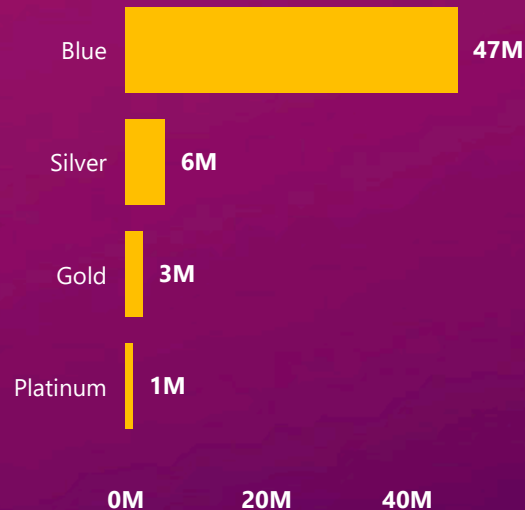
7.98M

Total
Transaction
Volume

667K

card_category	Sum of Revenue	Sum of total_trans_amt	Sum of interest_earned
Blue	47188612	37840749	66,14,172.62
Silver	5659109	4647596	8,21,922.98
Gold	2533682	2091362	3,84,755.16
Platinum	1135608	953314	1,61,629.05
Total	56517011	45533021	79,82,479.81

Sum of Revenue by card_category



F

M

Gold

Silver

Blue

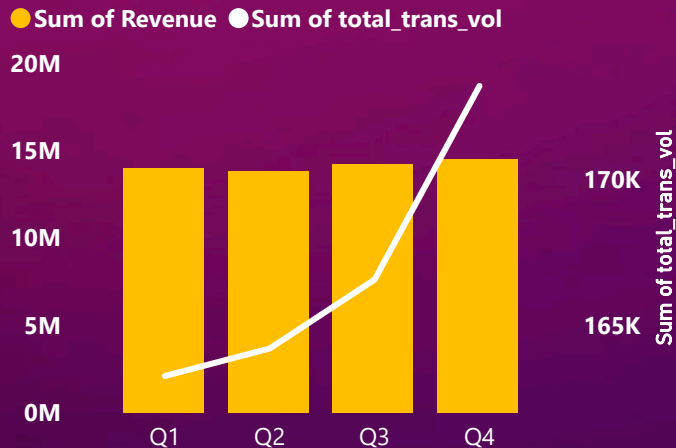
Platin...

Low

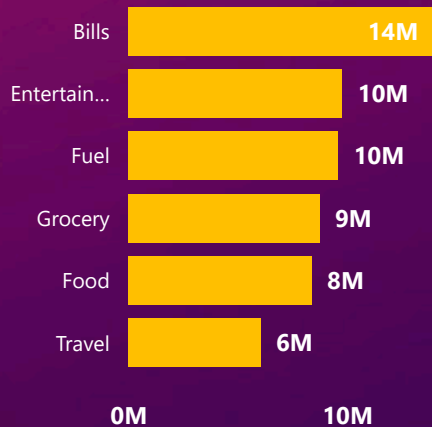
Med

High


QTR Revenue and Total trans Count



Revenue by exp_type



Revenue by education level



Revenue by customer job

