

Disease Analysis

527.70K

Sum of avg_glucose_level

275

Sum of heart_disease

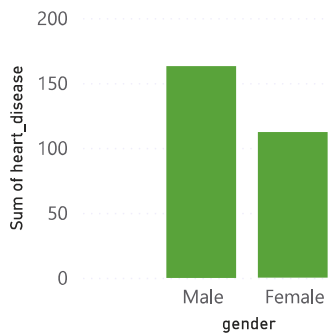
479

Sum of hypertension

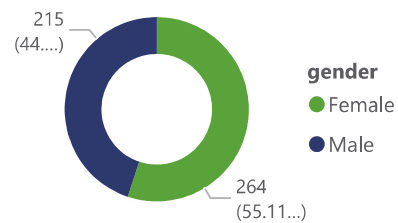
work_type

- ☐ children
- ☐ Govt_job
- ☐ Private

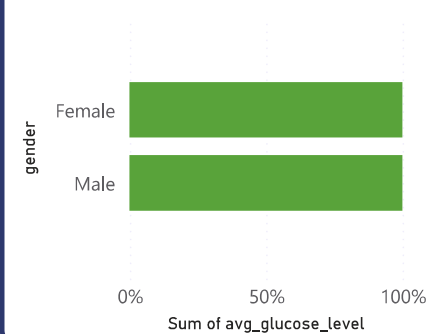
Sum of heart_disease by gender



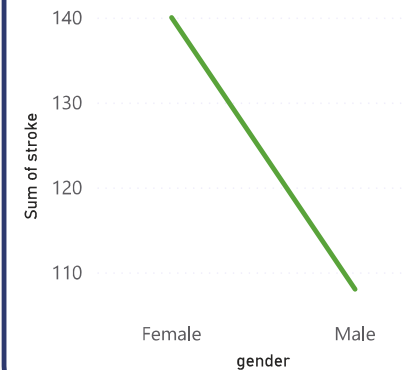
Sum of hypertension by gender



Sum of avg_glucose_level by gender



Sum of stroke by gender



Disease Analysis

527.70K

Sum of avg glucose level

275

Sum of heart disease

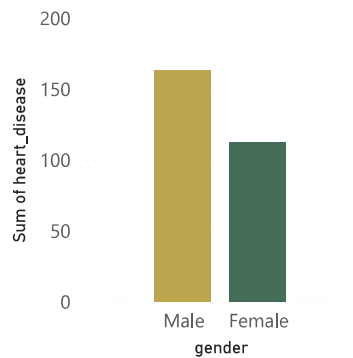
479

Sum of hypertension

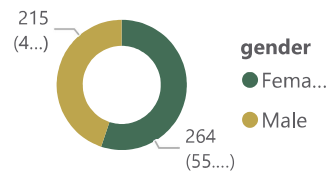
work_type

- ☐ children
- ☐ Govt_job
- ☐ Private

Sum of heart_disease by gender



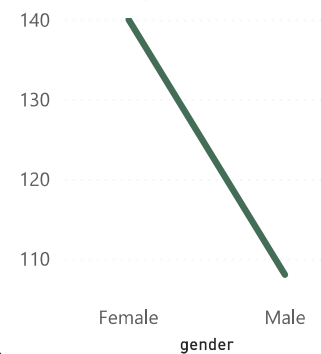
Sum of hypertension by gender



Sum of avg_glucose_level by gender



Sum of stroke by gender



DASHBOARD FOR HOSPITAL DATA

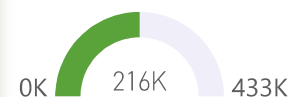
527.7...

Sum of
avg_glucose_level

Disease Records By Gender

gender	Sum of avg_glucose_level	Sum of heart_disease	Sum of hypertension	Sum of stroke
Female	3,01,803.10	112	264	140
Male	2,25,901.78	163	215	108
Total	5,27,704.88	275	479	248

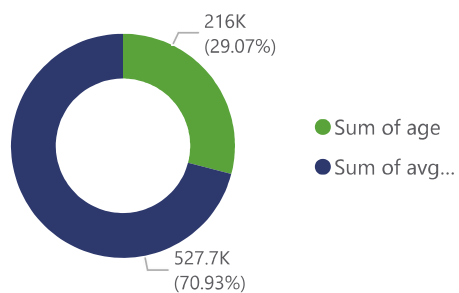
Age wise Smoking
Status



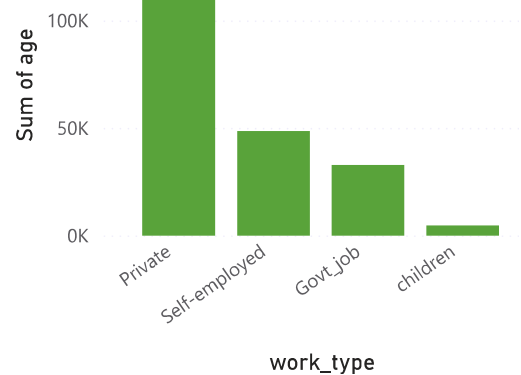
248

Sum of stroke

Age Wise Glucose Level



Work Type By Age



479

Sum of hypertension

275

Sum of heart_disease