



ASK ME ONLINE LEARNING PLATFORM.

Unlocking Knowledge, Empowering Minds.



□ AGENDA

- Introduction
- Problem statement
- solution
- Key Features
- User-Friendly Interface
- On Demand Courses
- Interactive Learning Materials
- Expert Instructors
- Community Support
- Progress Tracking
- How to Get Started
- future Developments
- Contact Information
- Conclusion
- Thank You




❑ INTRODUCTION

- ❖ Education is undergoing a groundbreaking transformation. Introducing the 'Ask Me' online learning platform, revolutionizing the way students learn. This exceptional platform offers numerous advantages, providing easy access to a vast array of resources and personalized guidance from qualified instructors. With 'Ask Me', education becomes limitless, empowering learners to thrive in a digital age.

❖ PROBLEM STATEMENT

common challenges and limitations of traditional education.

- ❖ Limited Access
- ❖ High Costs
- ❖ Limited Course Offerings
- ❖ Limited Resources
- ❖ Travel Time and Commute
- ❖ Lack of Real-World Application
- ❖ Inefficient Assessment:
- ❖ Teacher- Centered Learning
- ❖ Inclusivity Challenges
- ❖ Limited Interactivity
- ❖ Outdated Information:



☐ **SOLUTION**

need for a modern solution.

- ☐ Accessibility
- ☐ Cost-Effectiveness
- ☐ Customization:
- ☐ Innovative Teaching Tools
- ☐ Real-World Application
- ☐ Global Collaboration
- ☐ Adaptation to Changing Needs
- ☐ Efficiency

❑ AN OVERVIEW OF THE PLATFORM'S KEY FEATURES

- ❑ On-Demand Courses
- ❑ Interactive Learning Materials
- ❑ Expert Instructors
- ❑ Community Support
- ❑ Progress Tracking

❑ **User-Friendly Interface**

- Highlight the ease of navigation.


Use of Visuals:

- Describe how visuals, graphics, and icons are used to enhance the user experience.
- Mention that you'll be showcasing these through text descriptions.
- Homepage:
- Course Page:

☐ **INTERACTIVE LEARNING MATERIALS**

- ☐ Interactive eBooks
- ☐ Discussion Forums
- ☐ User-Generated Content
- ☐ Adaptive Learning Paths
- ☐ Measuring Effectiveness
- ☐ Real-World Application:

❑ EXPERT INSTRUCTORS



1

Educational Background

- Mention their highest degree, such as Ph.D., Master's, or Bachelor's, and the field of study.

2

Teaching Experience

- Specify the number of years they have been teaching in their field.

3

Subject Matter Expertise:

- Mention any research or publications they have contributed to in the field.

4

Professional Experience:

- Describe any relevant industry experience, work history, or employment in the field.

5

Teaching Methodology:

- Explain how they adapt their teaching methods to meet the needs of online learners.

❑ COMMUNITY SUPPORT

Discussion Forums and Message Boards

Peer-to-Peer Learning

Instructor Accessibility

Live Webinars and Office Hours

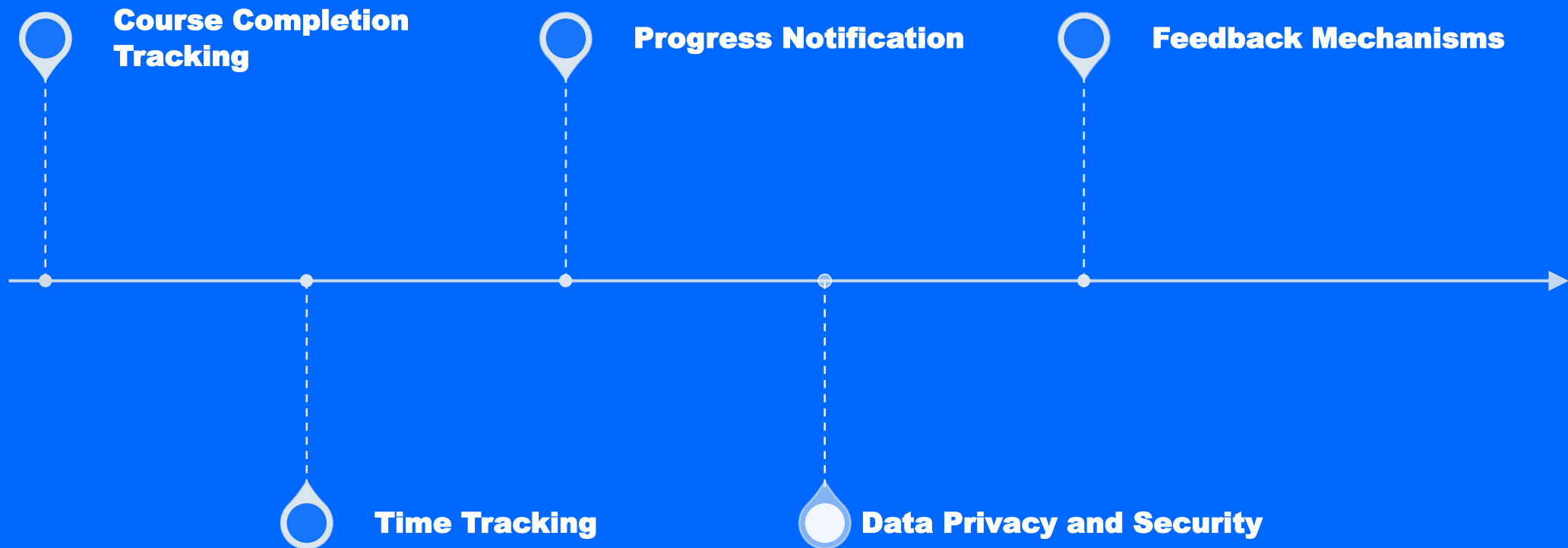
Mentorship Programs

Social Media and Online Groups:

Resource Sharing

Support Services:

□ Progress Tracking



☐ HOW TO GET STARTED

For Learners

- ☐ Define Your Goals
- ☐ Choose the Right Platform
- ☐ Create an Account
- ☐ Explore Course Options
- ☐ Enroll in Courses
- ☐ Set Up Your Learning Space
- ☐ Engage with the Community
- ☐ Complete Assignments
- ☐ Track Your Progress

For Instructors

- ☐ Meet Platform Requirements
- ☐ Create an Instructor Account
- ☐ Plan Your Course
- ☐ Prepare Course Materials
- ☐ Set Pricing and Enrollment
- ☐ Upload Your Course
- ☐ Engage with Your Students
- ☐ Monitor Learner Progress
- ☐ Promote Your Course
- ☐ Iterate and Improve

❑ FUTURE DEVELOPMENTS

For Online Learning Platforms in General

- ✓ AI Integration
- ✓ Virtual and Augmented Reality
- ✓ Blockchain for Credentialing
- ✓ Microlearning and Bite-sized Content
- ✓ Social Learning Platforms

For Learners

- ✓ Personalized Learning Paths
- ✓ Interactive Assessments
- ✓ Continuous Learning Support
- ✓ Career Pathway Guidance

For Instructors

- ✓ Advanced Analytics for Teaching Optimization
- ✓ Collaborative Course Development
- ✓ Integrated Learning Management Systems (LMS)
- ✓ Professional Development for Instructors

For Both Learners and Instructors

Data Privacy and Security Measures

Global Accessibility

Blockchain for Transcript and Credential Portability

User Experience (UX) Enhancements

☐ CONTACT INFORMATION

For Learners

- ✓ Help Center
- ✓ Contact Form
- ✓ Live Chat Support
- ✓ Technical Support
- ✓ Social Media Links

For Instructors

- ✓ Instructor Support Center
- ✓ Instructor Forums or Community
- ✓ Direct Communication Channels

General Contact Information

- ✓ Email Addresses
 - ✓ Phone Support
 - ✓ Social Media Links
 - ✓ Feedback Channels
-

❑ CONCLUSION

In conclusion, establishing clear communication channels, providing robust support resources, and anticipating future developments are key elements for a successful online learning platform. By prioritizing user needs, fostering community engagement, and staying adaptable to emerging trends, both learners and instructors can benefit from an enriching and evolving educational experience.



☐ **THANK YOU**

Aman Tiwari

Er.aman.aktu@gmail.com

<https://github.com/amantiwari2357>

