

# ROAD ACCIDENT ANALYSIS

Road Surface Conditions

Dry

Snow

Wet

Weather Conditions

Fine

Fog

Other

Rain

Total CY Casualties

144.5K

-9.9%

Total CY Accidents

107.8K

-9.8%

CY Fatal Casualties

1.8K

-27.9%

CY Serious Casualties

19.0K

-13.1%

CY Slight Casualties

123.8K

-9.1%

## Casualties By vehicle Type



Agricultural

228



Bike

8786



Bus

3658



Car

85638



Other vehicle

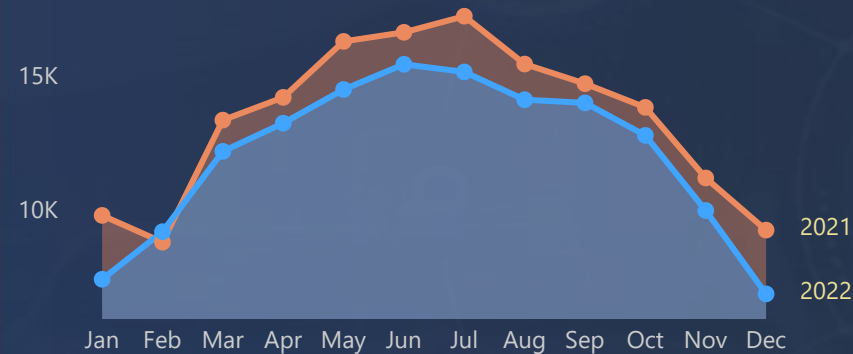
808



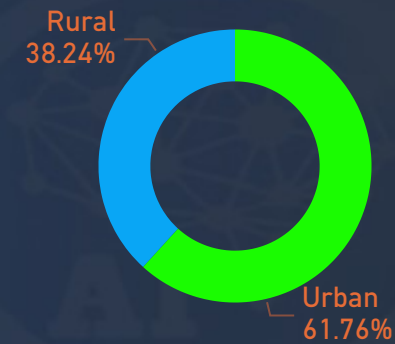
Van

8650

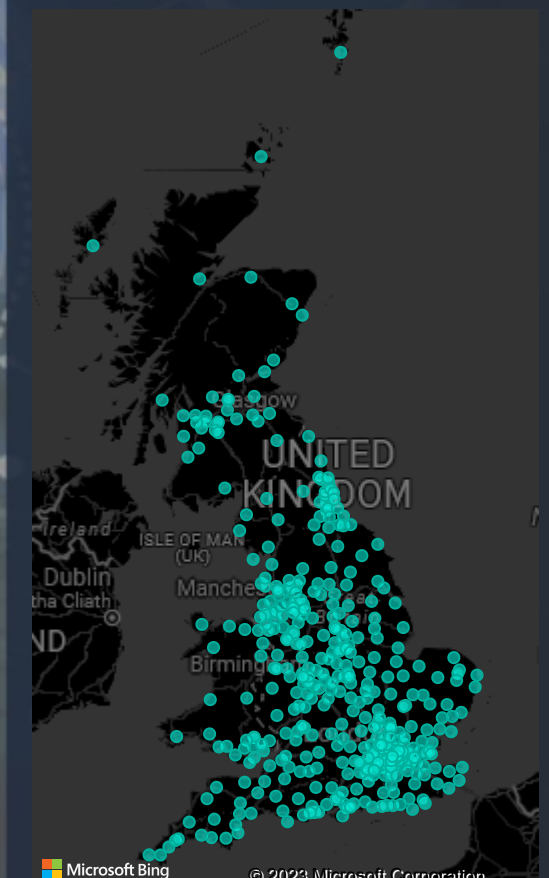
## CY Casualties vs PY Casualties Monthly Trend



## CY Casualties by Urban/Rural



## Casualties By Location



## CY Casualties by Road Type



## Casualties By Light Condition

