

# The Memory Palace A Quick Refresher For Your CISSP Exam!

Written by Prashant Mohan, CISSP



## TABLE OF CONTENTS

Exam Breakdown	3
CISSP Exam Mindset	4
Note from the author/Disclaimer	5
Domain 1: Security and Risk Management	6
Domain 2: Asset Security	18
Domain 3: Security Engineering	20
Domain 4: Network Security	57
Domain 5: Identity and Access Management	76
Domain 6: Security Assessment and Testing	85
Domain 7: Security Operations	89
Domain 8: Software Development Security	110
Copyright Credits	122
Copyright Credits (Continued)	123

## Exam Breakdown



<u>Domain</u>	Percentage of exam
Domain 1: Security and Risk Management	15%
Domain 2: Asset Security	10%
Domain 3: Security Architecture and Engineering	13%
Domain 4: Communication and Network Security	14%
Domain 5: Identity and Access Management (IAM)	13%
Domain 6: Security Assessment and Testing	12%
Domain 7: Security Operations	13%
Domain 8: Software Development Security	10%
Total	100%



# **CISSP Exam Mindset**

- Your role is a risk advisor, CISO, or Senior Management.
- Do NOT fix problems.
- Fix the <u>process</u>, not the problem.
- Who is responsible for security?
- How much security is enough?
- All decisions start with risk management. Risk Management starts with identifying/valuating your assets.
- Human life is always #1 priority.
- Security should be "baked in", rather than "bolted on".
- Layered defense!
- People are your weakest link.
- Always think about the overall risk and remediation steps for each technology, tools, components or solution.
- Think security? Think about CIA.
- Behave ethically.
- All controls must be cost justified (safeguards)
- Senior management must drive the security program (business proposal, positive ROI).

# Note From The Author

I would like to thank Radha Arora for drafting and reviewing the document with me to make it a better version. I would also like to thank Luke Ahmed for allowing me to release the document on his CISSP platform and for assisting me in compiling it to produce a distributable format.

#### The Memory Palace

"It's a memory technique. A sort of mental map. You plot a map with a location. It doesn't have to be a real place. And then you deposit memories there. That, theoretically, you can never forget anything. All you have to do is find your way back to it." - Sherlock, BBC TV Series

# Disclaimer

- This document is completely free for anyone preparing for their CISSP exam. It
  is not meant for sale or as part of a course. It is purely a contribution to align
  with the Fourth Canon of the ISC<sup>2</sup> Code of Ethics
  to "Advance and Protect the Profession".
- This book has been written with an objective to have all the CISSP concepts handy at one place. It is an original creation of the author. However, a few terms, concepts, tips, images, language(s) are a result of inspiration and derived from multiple sources (books, videos,notes). The intent is not to violate any copyright law(s). If the reader comes across any text, paragraph(s), image(s) which are violating any copyright, please contact the author at <a href="mailto:prashantmohan.cissp[at]gmail[dot]com">prashantmohan.cissp[at]gmail[dot]com</a> so that this can be removed from the book.
- The content is completely on the guidelines of ISC<sup>2</sup> and I've tried my best effort to make them as simple as possible for others to understand. This document is not affiliated or endorsed by ISC<sup>2</sup>.
- The document is by no means a primary resource for the CISSP exam. Readers
  are expected to go through their primary materials first and then use this
  document as a quick reference.

**Confidentiality** - Sharing of the information with the intended people. Data should be protected in all the states (At rest, in Process, in motion)

\*Exam Tip: To maintain confidentiality, you should always encrypt data. {In Motion - TLS} {At rest - AES - 256}

Examples of confidentiality requirements

- PII/PHI must be protected against disclosure using approved algorithms.
- Password and sensitive field should be masked.
- Password at rest must not be stored in clear text.
- TLS must be used for transmitting sensitive information.
- The use of unsecure transmission (e.g. FTP etc.) should not be allowed.
- Log files should not store sensitive information.

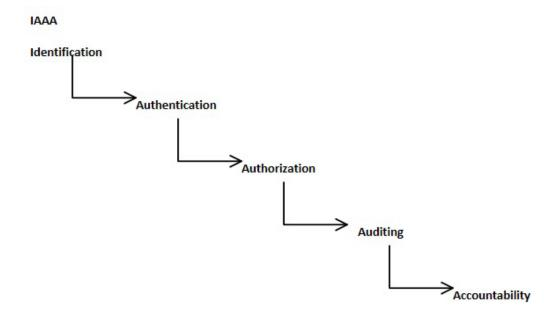
**Integrity** - Protection against system or software modification: System should perform as expected.

- Code injection can modify the database
- Input validation is a mitigation technique
- Data Integrity: Ensuring the accuracy and reliability of data
- CRCs, checksums, Message Digests, Hashes, MACs
- Internal and External consistency
- Some examples of Integrity Requirements:
- Input Validation should be used in all forms to ensure the data control language is not entered, and field size and data types are enforced.
- Published software should provide the user with a message digest so the user can validate the accuracy and completeness of the software.
- Subjects should be prevented from modifying data, unless explicitly allowed.

Availability - Data should be available all the time whenever it's required.

- Metrics Used:
  - MTD/RTO/RPO

- SLAs
- MTBF/MTTR
- Examples of Availability requirements:
  - Software shall meet availability requirements of 99.999%, as specified in the SLA
  - Software should support access up to 200 users simultaneously
  - Software must support replication and provide load balancing
  - Mission critical function of the software should be restored to normal operations within 30 minutes



**Identification**: User should be uniquely Identified

**Authentication**: Validation of an entity's identity claim

**Authorization**: Confirms that an authenticated entity has the privileges and permissions necessary.

**Auditing**: Any activity in the application/system should be audited (Identify technical issues/ Breaches)

Accountability: Tracing an action to a subject

#### **Plans**

Strategic - Longer (5 years)

Tactical - Mid/Short (6 months to 1 year)

Operational - Shortest (Days to weeks)

Primary goal of change management is to prevent security compromises.

#### **Protection Mechanism:**

- 1. Layering Defense in depth (Series & Parallel)
- 2. Abstraction Used for classifying data or assigning roles
- 3. Data Hiding
- 4. Encryption

#### **Data Classification**

Government Private

Top Secret Confidential

Secret Private
Confidential Sensitive
Unclassified Public

Top Secret---> Grave Damage
Secret---> Critical Damage
Confidential---> Serious Damage
Unclassified---> No damage

#### **Security Roles & Responsibilities**

- 1. Senior Manager Management (Ultimately responsible)
- 2. Security Professional Information Security team
- 3. Data Owner Classifies the data
- 4. Data Custodian Takes care of day to day activity (performing back ups)
- 5. User End user
- Auditor Responsible for reviewing the data
   Control Frameworks

COBIT/COSO - Framework and Goals (What do we need to do?)

ITIL - How do we achieve those goals

**Due Care** - Doing the right thing / Prudent Man

Due Diligence - Practicing activities to maintain due care

**Security Policy** - Mandatory Document that define scope of security needed by the organization

**Standards** - Mandatory requirements

**Baseline** - Minimum security requirement

Guidelines - Optional. How Standards and Baselines should be implemented

**Procedure** - Step by step document. Maintain integrity of the business

#### **Threat Modelling**

It's a security process where potential threats are identified, categorized and analyzed.

Proactive Measure: Design and development

Reactive Measure: Once the product has been deployed

Goal: (a) To reduce the number of security related design and coding defects

(b) To reduce the severity of any remaining defects

Overall result is reduced risk

## **Identifying Threats:**

- 1. Focused on Assets Identify threats on valuable assets
- 2. Focused on attackers Identify potential attackers and their goals
- 3. Focused on Software Potential threat against developed software

STRIDE Model - Developed by Microsoft (purpose is to consider range of compromise concerns)

- S Spoofing
- T Tampering
- R Repudiation
- I Information Disclosure
- D Denial of Service
- E Escalation of privilege

DREAD Model - Designed to provide a flexible rating solution that is based on the answers of 5 main questions:

- D Damage potential (How severe the damage likely to be if the threat is realized)
- R Reproducibility (How complicated it is for the attacker to reproduce the exploit)
- E Exploitability (How hard it is to perform the attack)
- A Affected users (How many users are likely to be affected)
- D Discoverability (How hard it is for an attacker to discover the weakness)

#### **RISK Terminology**

Asset Valuation - Value of an asset

Risk: Likelihood that a threat will exploit a vulnerability in an asset.

Threat: Has the potential to harm an asset.

Vulnerability: A weakness; a lack of safeguard

**Exploit: Instance of compromise** 

Controls: Protective mechanisms to secure vulnerabilities

Safeguards: Proactive

Countermeasure: Reactive mechanism

Total Risk: Amount of risk before the safeguard is implemented.

Secondary Risk: Risk event that comes as a result of another risk response.

Residual Risk: The amount of risk left over after a risk response.

Fallback Plan: "Plan B"

Workaround: Unplanned response (for unidentified risk or when other response does not

work).

## **Risk Management**

- Risk Assessment: Identify Assets, Threats, Vulnerabilities
  - Quantitative \$\$
  - Qualitative Experience (Delphi technique)
- Risk Analysis: Value of potential Risks (ALE,SLE)
- Risk Mitigation: Responding to Risk
- Risk Monitoring: Risk is FOREVER

SLE = AV\*EF

ARO = Annual rate of occurrence

ALE = SLE \* ARO

**Cost Benefit Analysis**: ALE Before safeguard - ALE after implementing safeguard - annual cost of safeguard = Value of the safeguard to company

**Risk Treatment: MART** 

M - Mitigate

A - Accept

R - Reject

T - Transfer

<sup>\*</sup>Exam tip: Primary goal of risk management is to reduce the risk to an acceptable level

#### **Controls**

Technical, Administrative, Physical

**Deterrent - Dogs** 

Preventive - SoD (Protects against collusion)

Detective - Job rotation (detects fraud)

Compensating - Alternate control

Corrective - Back up

Recovery - Restore back ups

Directive - Security policy

Documentation Review: Process of reading the exchanged material and verifying them against the standards and expectation

#### **Risk Management Framework**

- C Categorize Information
- S Select security control
- I Implement security control
- A Assess the security control
- A Authorize Information system
- M Monitor security control

#### **Business Continuity Management (BCM)**

**Business Continuity Planning** 

- Business Organization Analysis
- BCP Team
- Validate BOA

- BIA
- Continuity Planning
- Approval and implementation
- Maintenance

#### **Disaster Recovery**

- Critical Systems
- MTD, RTO, RPO
- Offsite selection
- Recovery of critical systems
- Normal systems
- Get back to primary site

## 1. Process & Planning

- a. Business Organization Analysis
- b. BCP Team selection
- c. Validates BOA
- d. Resource requirement
- e. Legal and regulatory requirement

## 2. Business Impact Analysis

- a. Identify Assets and value
- b. Risk Identification (Threats)
- c. Likelihood estimation (ARO)
- d. Impact Assessment (Exposure Factor)
- e. Resource Prioritization (Analysis)

#### 3. Continuity Planning

- a. Strategy planning bridges gap between BIA and Continuity planning
- b. Provision and process people, buildings & infrastructure (Meat of BCP)
- c. Plan Approval (Senior Management support and approval : Very Important)
- d. Plan implementation
- e. Training and Education

- 4. BCP Documentation
  - a. Continuity plan goals
  - b. Statement of importance
  - c. Statement of priorities
  - d. Statement of organization responsibility
  - e. Statement of urgency and timing
  - f. Risk assessment
  - g. Risk acceptance/mitigation

#### Laws

## Categories of Law

- 1. Criminal law: Law enforcement is involved (Murder)
- 2. Civil Law: Designed to provide an orderly society & govern matters which are not crimi nal. {United states code} (Law suite, defamation cases)
- 3. Administrative Law: Covers topics as procedures to be used within federal agency.
- 4. Comprehensive Crime Control Act (1984) 1st Law against computer crime
  - a. Unauthorized access of classified information
  - b. Cause malicious damage to federal system excess \$1000
  - c. Modify medical resources
- 5. Computer Fraud and Abuse Act (1986): Amendment in CCCA. Creation of malicious code was introduced (1994)
- 6. Computer Security Act (1987): Amendment in CFAA
  - a. NIST given responsibility to develop guidelines
  - b. Mandatory periodic training
  - c. Classified information to be dealt by NSA
  - d. Unclassified information to be dealt by NIST

<sup>\*</sup>Exam tip: Human safety is your first priority. Data is second

- 7. Paper work Reduction Act (1995): Office of Management Budget (OMB) Approval be fore requesting information from public
- 8. Government Information Security Reform Act (2000): Places burden of maintaining the security & Integrity of Government information.
- 9. Federal Information Security Management Act (2002): NIST develops FISMA implement tation. It requires federal agencies implement an information security program that covers the agency's operations.

#### **Intellectual Properties**

- 1. Copyright: Original creation of author. Covers the expression of idea. It's covered till 70 years after the death.
  - a. Digital Millennium Copyright Act (DMCA)
    - i. Prohibition of attempts to break copyright.
    - ii. Protection to ISP if internet is used as crime.
- 2. Trademarks: logos, way of packing. Granted for 10 years and then renewed for 10 years.
- 3. Patents: Protects the rights of inventor. 20 years from the date patent is applied.
- 4. Trade secret: If disclosed, business may be impacted. KFC, Coca cola recipe. No protection (By Law). Only way to protect is proper security control.
- 5. Licensing: Contractual written by software vendors.
  - Shrink wrap written outside software packaging.
  - Click through During installation agreement of terms and conditions.
  - Cloud License agreement is displayed on the screen

Uniform Computer Information Transaction Act - Law against the breach of licensing.

Safe Harbor - Doing business outside EU.

Wassenar Agreement - Import/Export of encrypted goods.

## **Privacy**

US Privacy Law: 4th Amendment ---> Searching private property without search warrant Agencies should only retain records which are used and destroy others.

- a. Electronic Communication Privacy Act (1986): Invading electronic privacy is a crime.
- b. Communication Assistance for Law Enforcement (1994): Wiretapping with proper orders is allowed.
- c. Economic and Protection of Proprietary Information Act (1996): Theft of economic information would be called as espionage.
- d. Health Insurance Portability and Accountability Act (1996): Protection of PHI
- e. Health Information Technology for economic and Clinical Health (2009): Business Associates (BA) and covered Entity should have agreement through Business Associate Agreement (BAA). It protects BA (Who handles PHI on behalf of HIPAA).
- f. Children's online privacy protection act (2000): Protects information collection for children (under 13 years)
- g. Graham-Leach-Bailey's Act (1999): Law for financial institutes, Banks
- h. US Patriot Act (2001): Blanket approval for surveillance. Terrorist activity. Came after 9/11
- i. Family Educational Rights and Privacy Act: Educational institutes receiving funding from government.
- j. Identity Theft Act (1998)

## **European Union Privacy Law**

Law giving directive outlining privacy measures that must be in place for protecting personal data processed by information system.

#### Criteria to be met:

- Consent
- 2. Contract
- 3. Legal Obligation
- 4. Vital interest of the data subject
- 5. Balance between the interests of the data holder and the interests of the data

Key rights of individual about whom the data is held:

- 1. Right to access the data
- 2. Right to know the data's source
- 3. Right to correct the inaccurate data
- 4. Right to withhold consent to process in some situations
- 5. Right of legal action should these rights be violated.

#### **European Union Global Data Protection Regulation - GDPR**

Law applies to all organizations that collect data from EU residents or process that information on behalf of someone who collects it.

- a. Breaches should be informed within 24 hours
- b. Centralized data protection authorities
- c. Individuals will have access to their own data
- d. Data portability to facilitate the transfer of personal information between service providers.
- e. Right to be forgotten delete information if it's no longer required.

Contracting & Procurement: Any services or applications being on-boarded by an organization, should be reviewed properly before signing off the contract. Should ask appropriate questions before on-boarding the vendor:

- a. What controls are in place to protect organization's information
- b. What type of sensitive information are stored, processed, or transmitted by the vendor?
- c. What type of security audits does the vendor perform, and what access does the client have to those audits?

# Domain 2: Asset Security

#### **Managing Sensitive Data**

- 1. Marking Labelling (protection mechanisms are assigned on the basis of data labels)
- 2. Handling sensitive data secure transportation of data through entire lifecycle
- 3. Storing sensitive data proper encryption (AES256)
- 4. Destroying Sensitive Data when no longer required.

Data Remanence: Left over data after deletion process is completed. (as magnetic flux)

Degaussing: Way to remove data remanence. Generates heavy magnetic field. (Only effective on magnetic media)

Note: it does not affect CD, DVD or SSD

Solid state drive (SSD): Uses integrated circuitry instead of magnetic flux.

Note: SSD does not have data remanence so no degaussing is required. Best method of sanitiz ing SSD is destruction.

## Methods of removing data.

- a. Erasing: Simple deletion of file. Data can be overwritten and removed
- b. Clearing (overwriting): Unclassified data is overwritten. Overwritten data can be re trieved in labs using some tools.
- c. Purging: Intense form of clearing. Prepares a media to be reused in less sensitive environment. Data non-recoverable using known methods. High classified data is not purged (e.g. Top Secret)
- d. Declassification: Process of using a media in an unclassified environment.
- e. Sanitization: Combination of processes to remove data ensuring data cannot be recovered at any cost. (Destruction of media without physically destroying it)
- f. Destruction: Final stage in the lifecycle of media. Most secure method of sanitization. Methods includes, incineration, crushing, shredding, disintegration and dissolving using chemicals.

# Domain 2: Asset Security

Retaining Assets: Should be retained as per the business requirement and local laws and regulations. e.g. emails above 90 days should be deleted.

## **Identifying Data Roles:**

- 1. Data Owners: Ultimately responsible for the data.
- 2. System Owners: Person who owns the system which processes the sensitive data.
- 3. Business Owners: Sales dept. head will be responsible for sales dept. However, systems being used in sales dept. will be owned by IT dept.
- 4. Data Custodian: Take efforts to protect the data, backup. (does task directed by owner)
- 5. Data processors: Person who processes personal data on behalf of data controller
- 6. Data Controller: Person who controls processing of data.
  - \*Company collecting employee information for Payroll Data Controller
  - \*Company passing it to 3rd party for processing Data Processor

California Online Privacy Protection Act (COPPA): Any website collecting PII, needs to protect the privacy.

Rules of behavior: Rules identified for the protection of data. It applies to the users not the system.

#### Cryptography

Encryption: Plain text + Algorithm + key = Cipher text

Caesar Cipher: Earlier Cipher a.k.a ROT3 (Substitution Cipher)

A --> D

B --> E

C --> F

ROT 12 A --> M

B --> N

Vulnerable to Frequency Analysis

Enigma Codes: German (Watch "The Imitation Game" movie)

Purple Machine: Japan

Goals of Cryptography: **P** - Privacy (Confidentiality)

A - Authentication

I - Integrity

N - Non-Repudiation

Key is also called crypto variables

Key Space: Range of values that are valid for use as a Key.

Key space = 2n where n us the bit size

e.g. AES 256 has the key space of 2256

Kerckhoff Principle: Algorithm should be made public for examination and to test them.

Symmetric Key (aka Private Key/Secret Key)

Asymmetric Key (aka Public Key/Shared Key)

Cryptography --> Art of converting plain text to cipher text

Cryptanalysis --> Art of breaking the cipher

Cryptology --> Science of Cryptography and Cryptanalysis

Cryptosystem --> Implementation of code/cipher in Hardware or Software

## **Cryptography Mathematics:**

1. AND - X ^ Y (Both True then True)

Χ	Υ	X ^ Y
0	0	0
0	1	0
1	0	0
1	1	1

2. OR - X V Y (Any one value True then True)

Χ	Υ	X V Y
0	0	0
0	1	1
1	0	1
1	1	1

3. NOT -  $X \sim Y$  (Reverse the Input)

4. Exclusive OR - X + Y (Only True if only ONE value is TRUE)

```
X
Y
X + Y
O
O
D
1
1
O
1
1
O
```

Modulo Function: Remainder after the division

 $8 \mod 6 = 2$   $6 \mod 8 = 6$   $10 \mod 2 = 0$ 

One way function: The output cannot be reversed

**Nonce**: Random number to provide randomness to cryptographic function. Nonce must be unique number each time. {Initialization Vector (IV)}

**Zero Knowledge proof**: Sharing of proof without sharing actual knowledge.

Split Knowledge: Separation of Duties and Dual Control

M of N control

M: Minimum number of people for task

N: Total number of people for task

**Work Function**: Time and effort require to break a cryptography (it also tells the strength of cryptography)

Code: Secret Codes (Words, Phrases)

Cipher: Converts plain text to cipher text

**Transposition Cipher**: Rearranging the letters of plain text

**Substitution Cipher**: Replace each character or bit with different character. e.g. Vigenere Cipher (Polyalphabetic Cipher)

One Time Pads: Type of substitution cipher (aka Vernam Ciphers)

## \*Exam tip: When used properly, they are unbreakable

- One Time Pads must be randomly generated
- One Time Pads must be physically protected
- Each One Time Pad must be used only once
- Key length should be equal to length of the message

Running Key Ciphers: AKA Book Ciphers where Encryption key is equal to the length of the message. (Key is chosen from a common book or newspaper)

Block Cipher: Encrypts in huge block (Slow but secure)

Stream Cipher: Encrypts bit wise (Fast but not that secure)

Confusion: Complication in Substitution cipher

Diffusion: One change in plain text, change the cipher text in multiple ways.

#### **Modern Cryptography**

Cryptographic Keys: Keys are kept secret. Algorithms are made public to test them (Kerckhoff Principle)

\*Exam tip: Key length directly relates to work function of cryptosystem

Symmetric Key: (Secret Key/Private Key) P A I N

Same key is used to encrypt and decrypt the message.

- Key distribution is a challenge (Out of band)
- n(n-1)/2 = total number of keys required.
- Non scalable but great speed

Asymmetric Key: (Public Key) P A I N

One key is used to encrypt and another key is used to decrypt

- Every user has a key pair (Public + Private)
- 2n = total number of keys required
- Scalable but very slow

Real World example: SSL/TLS uses Hybrid Cryptography. Encrypt message with symmetric key and encrypt the key using asymmetric key.

Symmetric Key	Asymmetric Key
Single shared key	Have key pairs
Out of band exchange	In band exchange
Not scalable	Scalable
Fast	Slow
Bulk Encryption	Small blocks, digital signature,
	Certificated, envelops
P <del>A I N</del>	PAIN

Hashing: Message Digest (Provides Integrity)
One way math

File changes --> Hash changes

## **Requirement for Hash**

- a. The input can be of any length
- b. The output has a fixed length.
- c. The hash function is relatively easy to compute for any input.
- d. The hash function is one-way (meaning that it is extremely hard to determine the input when provided with the output).
- e. The hash function is collision free (meaning that it is extremely hard to find two mes sages that produce the same hash value).

## **Hash Algorithms**:

- 1. MD2 Message Digest 2
- 2. MD5 (128 bit)
- 3. SHA 0 (Secure Hashing Algorithm)
- 4. SHA 1 (160 bit)
- 5. SHA 2

Hashed Message Authentication Code (HMAC) - algorithm implements a partial digital signature—it guarantees the integrity of a message during transmission, but it does not provide for nonrepudiation.

## Symmetric Key Algorithms: P A I N

- 1. DES
- 2. 3DES
- 3. AES
- 4. RC-4
- 5. RC-5
- 6. 2 Fish
- 7. Blow fish
- 8. IDEA
- 9. CAST
- 10. MARS

## 1. DES (Data Encryption Standard):

Block Size: 64 bits

Key Size: 56 bits

Rounds: 16

a. Electronic Code Book (ECB): Least secure as it uses Secret key (static) Used for shortest transmission (data units are encrypted). No IV

b. Cipher Block Chaining (CBC): It uses Block Cipher. Uses IV and it has chaining. As it uses chaining, it propagates errors during encryption process. Cipher Text is XORed with Plain Text of next block.

- c. Cipher Feedback Mode (CFB): It is a Stream Cipher. Uses IV and it has chaining. It propagates errors during the encryption process. (streaming cipher version of CBC)
- d. Output Feedback (OFB): It is a Stream Cipher. No chaining hence it does not propagate errors.
- e. Counter Mode (CTR): It is a Stream Cipher and helps in parallel computing. No chaining.

\*Tip: To understand, OFB and CTR has no chaining hence it does not propagate errors.

2. Triple DES (3 DES):

```
Key Length: 3 * 56 = 168 bits
a. DES - EEE3 [E = Encryption; 3 = Number of keys used]
b. DES - EDE3 [E = Encryption; D = Decryption; 3 = Number of keys used]
c. DES - EEE2 [E = Encryption; 2 = Number of keys used (Key length: 2*56 = 112 bits)]
d. DES - EDE2 [E = Encryption; D = Decryption; 2 = Number of keys used (Key
```

3. IDEA (International Data Encryption Algorithm): PGP uses IDEA (PGP is a good IDEA)

```
Bit Block: 64 bits
Key length: 128 bit (works on DES principle)
```

length: 2\*56 = 112 bits

- 4. **Blowfish**: Bit block 64 bits; Key length: 32-448 bits. Much faster than IDEA and DES
- 5. **Skipjack**: Bit block = 64 bits; key = 80 bits. Supports key escrow. Retained by NIST and Dept. of Treasury.

#### 6. **RC5**

Block = (32, 64 or 128); Key length = 0-2040 bits

## 7. Advance Encryption Standard (AES):

Bit Block = 128 bits

Key: 128 bits (10 rounds) Key: 192 bits (12 rounds)

Key: 256 bits (14 rounds) \*Exam tip: Best encryption for Data at rest AES 256

#### 8. 2 Fish

Bit block = 128 bits; Key = 256 bits

\*Exam tip: Key management is essential part

#### **Creation & Distribution of keys:**

- Offline Out of band
- Public Key encryption Uses public key to establish communication link
- Diffie Hellman Key exchange

## **Storage and Destruction of Keys:**

- Keys and encrypted data should be stored in different system
- For sensitive key, use split knowledge

**Key Escrow & Recovery**: Secret key is divided into 2 halves and given to 3rd party. When government obtain legal authority, can combine 2 keys to create secret key. (Fair cryptosystem)

**Cryptographic Life cycle**: All cryptographic system has a life span (except One-time Pad).

\*Exam tip: Each key should be changed periodically

## Asymmetric Key Algorithms: PAIN

- 1. RSA
- 2. DSA

(Remember: SA Brothers)

- 3. ECC
- 4. Elgamal

(Both starts with "E")

- 5. Diffie Hellman First Asymmetric Algorithm
- 6. Knapsack
- 1. **Rivest, Adi Shamir, and Leonard Adleman** (RSA): It's still the worldwide standard today. Based on factorization of 2 large prime numbers.

N = P \* QKey Length = 1088 bits

2. Elgamal: Based on Diffie Hellman (Key exchange)

Encrypted message is double the length of plain text. Not recommended for long mes sages.

Plain Text= 4 bit

Cipher text= 8 but

- 3. **Elliptic Curve Cryptography (ECC)**: Key length is 160 bit. However, due to the mathe matical complexity of the algorithm, it is considered as more effective and secure than RSA.
- 4. Diffie Hellman: Used for Key Exchange

\*Exam tip: Key length is perhaps the most important security parameter. Key length determines the amount of time taken to break the algorithm. Considering computing powers changes, it is advisable to keep on changing the key length.

## **Core Principles of Public Key Cryptography**

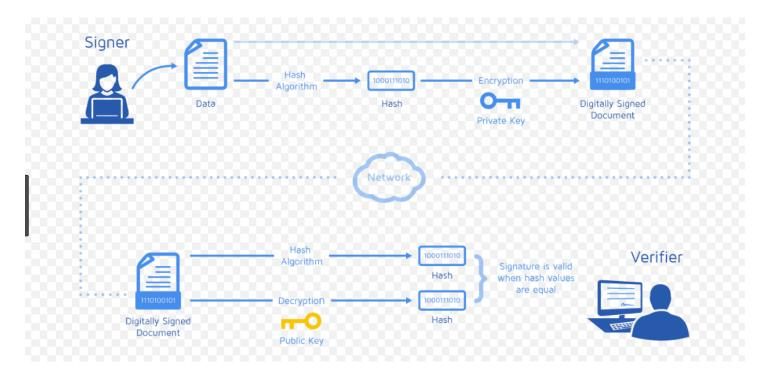
Purpose	Method
To Encrypt Message	Receiver's Public Key
To Decrypt Message	Own Private Key
To Digitally Sign	Own Private Key
Verify Signature	Sender's Public Key

Hash Function: PAIN

One-way mathematics. File changes----> Hash changes

2 different message ---> same hash (collision) {Birthday attack}

Digital Signature: PAIN



Hashed Message Authentication Code (HMAC):

Hashing + Symmetric Key. P A I ₦ (It provides partial authenticity)

Public Key Infrastructure (PKI):

Communication between parties previously unknown to each other. Standard: X.509

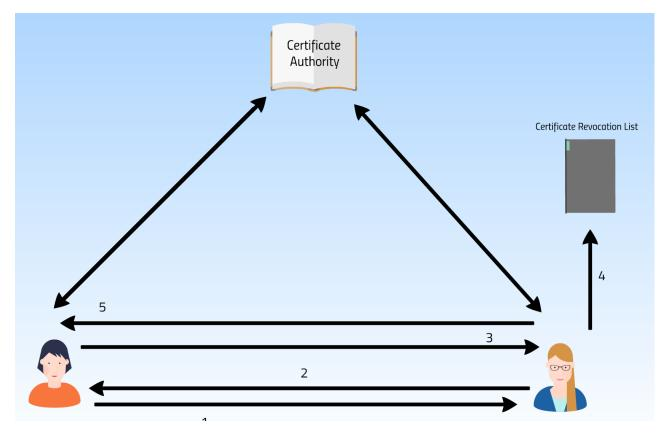
Symmetric + Asymmetric + Hashing + Digital Certificate ----> P A I N

#### **Components of PKI:**

- 1. Certificates: Provides assurance between the parties that they are verified by CA and they are who they claim to be.
- 2. Certificate Authority: Authority that verifies identities and provides certificates.
- 3. Registration Authority: Assists CA in verification.
- 4. Certification Path Validation: Each certificate is valid from root till end.
- 5. Certification Revocation List: List of the valid certificates. Causes Latency
- 6. Online Certificate status protocol: Just query the certificate online and result would be valid, invalid or unknown.

Stages of Certificate: Enrollment ----> Verification ----> Revocation

#### **PUBLIC KEY INFRASTRUCTURE**



- 1. Hey! Can we connect?
- 2. I don't know you. (Trust issues...)
- 3. Here's my certificate. I know our common friend CA.
- 4. I'll reach out to CRL just to check if your certificate is still valid.
- 5. OH yes! We can connect now.

#### **Certificate generation process:**

- 1. Prove your identity to CA
- 2. Once verified, provide your public key to CA
- 3. CA will make a copy of public key and put in a certificate.
- 4. CA will digitally sign the certificate using own private key and give it to you.
- 5. You can distribute the certificate to the users.

## **Applied Cryptography**

- 1. Portable devices: MS bitlocker and encrypting file system (True Crypt)
- 2. Email:
- P Encrypt
- A Digitally Sign
- I Hash
- N Digitally Sign

#### **PGP - IDEA**

S/MIME - RSA

- 3. Web Application SSL/TLS
- 4. Steganography/Water marking
- 5. Digital Rights Management (DRM) Protection of music, movie, game, e-book and documents.

## **Circuit Encryption:**

- 1. Link Encryption: Encrypts everything (Tunnel). Slow but secure. Works on low OSI layers
- 2. End to End Encryption: Encrypts on Payload (TLS/Transport). Fast but less se cure. High on OSI layers.

#### IPSec:

Works on Layer 3. Standard Architecture for VPN. (**P A I N**) Setting up secure channel between 2 parties.

#### Modes:

- a. Tunneling: Whole Packet is encapsulated (Security)
- b. Transport: Only Payload is encapsulated (Performance)

Authentication Header (AH): P- A I N. Prevents against replay attack

Encapsulated Security Payload (ESP): P A I -N-

**Security Association**: Unique Identifier of a secure connection.

Destination address + secure parameter index

It has simplex connection ---> 2-way channel needs 2 security association.

Note: ESP also provides some limited authentication, but not to the degree of the AH.

**ISAKMP**: Internet Security Association Key Management Protocol

- a. Authenticate
- b. Create and Manage SA
- c. Provide key generation mechanism
- d. Protect against threat

Oakley: Used for key management (uses Diffie Hellman)

#### Wireless:

- 1. Wired Equivalent Privacy: Provides 64 & 128 bit encryption.
- 2. Wi-Fi Protected Access: Uses TKIP which overcomes the weakness of WEP
- 3. WPA2: Uses AES. Most secure

#### **Cryptographic Attacks:**

- 1. Analytic: Algebraic weakness
- 2. Implementation: Exploits the weakness in implementation.
- 3. Statistical Attack: Statistical weakness (generating randomness)
- 4. Brute Force
- 5. Frequency Analysis: ROT3
- 6. Cipher text Only: Cipher text is known
- 7. Known Plain text: Cipher text + Plain Text is known
- 8. Chosen Cipher text: Key is discovered. Decrypts the chosen cipher text.
- 9. Chosen Plain text: Encrypts the plain text to see the output
- 10. Meet in the middle attack: Attack has known plain text. DES, 3DES
- 11. Man in the middle attack
- 12. Birthday (Collision attack): Hashing
- 13. Replay: Keep the intercepted message and replay later.

## Security Modes, Designs, Architecture and Capabilities

Security should be at every phase of development. Should be baked in rather than bolted on.

Transitive Trust: A trust B and B trust C, then A trust C (Proxy systems are based on transitive trust)

Open System: Anyone can access the source code.

Closed System: Proprietary systems

Confinement: Read and Write are allowed only from a certain memory area (Restricted).

E.g. Sandboxing.

Bounds: State the area where process is confined. (Limits of memory which process cannot exceed)

Isolation: When process is confined through bound, it runs in isolation

Controls: Access rules to limit access of subject to an object.

Trusted Systems: All protection mechanism work together to process sensitive data.

Fundamental concepts of Security Models

Token: Separate object that is associated with a resource and describe its security attributes.

Capability list: Rows of security attributes for each controlled object.

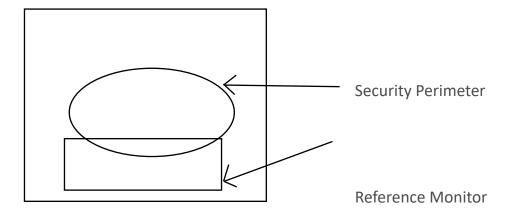
Security label: Permanent part of Object

Trusted Computing Base (TCB): Hardware + Software + Firmware

Security Perimeter: Imaginary boundary that separates TCB from rest of the system.

Reference Monitor: Mediated access between subjects and objects (Access Control)

Kernel: Implements the concept of Reference Monitor



State Machine Model: System is always secure irrespective of its state.

Information Flow Model: Prevent unauthorized flow of information between different level of security.

Non Interference Model: Action taken by subject A should not affect or be noticed by subject B

## Composition Theories:

- 1. Cascading. Output of System A is input of System B
- 2. Feedback: Output of System A is input of System B and vice versa
- 3. Hookup: Output of System A is input of System B and other System C

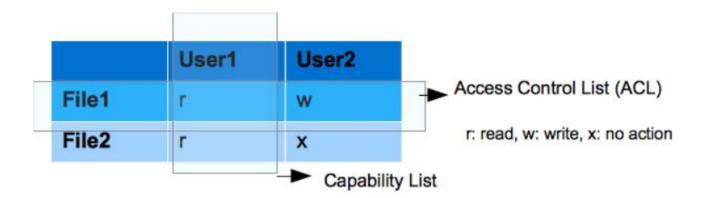
Take Grant Model: To dictate how rights can be passed from one subject to another or from a subject to an object

Take rule: Allows a subject to take rights over an object Grant rule: Allows a subject to grant rights to an object

Create rule: Allows a subject to create new rights

Remove rule: Allows a subject to remove rights it has

Access Control Matrix: Table which shows which single subject and can take a specific action on another specific object



Bell-LaPadula: Deals with Confidentiality. State Machine & Information Flow Model.

Simple Rule: No Read Up Star (\*) Rule: No Write Down

Note: Covert Channel are not addressed.

Biba Model: Deals with Integrity. Information Flow Model

Simple Rule: No Read Down Star (\*) Rule: No Write Up

Maintain internal and external object consistency. Does not address Covert Channel.

\*Exam tip: Simple ---> Read; Star ---> Write

Clark Wilson Model: Deals with Integrity. Enforces Segregation of Duties. It has Constrained Interface.

- Constrained Data Interface: When integrity is protected by Security Model
- Unconstrained Data Item: When Integrity is not protected by Security Model
- Integrity Verification Procedure: Procedures that scan data items and confirms the integrity.
- Transformation Procedure: Procedures which are allowed to modify CDI.

Brewer Nash Model: Chinese wall. Protects the conflict of interest.

Goguen and Meseguer Model: Deals with Integrity. Non-Interference Model. Predetermined actions against predetermined objects.

Sutherland Model: Deals with Integrity. Focus on preventing interference in support of integrity. Based on State Machine and Information Flow Model. Prevents <u>covert channel</u>.

Graham Denning Model: Secure creation and deletion of objects and subjects

Controls Based on Security Evaluation Models

- 1. Evaluation is preferred to ensure system's security capabilities meet criteria of intended use.
- 2. System is compared if its design and security criteria and its actual capabilities and performance.
- A. Trusted Computer System Evaluation Criteria (TCSEC): Created by DoD. Protects Confidentiality. (Rainbow series)
  - a. Orange Book: Standalone system
  - b. Red Book: Network Security
  - c. Green Book: Password Management

### Level Requirement

- D Minimum Protection
- C1 Discretionary Protection (DAC)
- C2 Controlled Access Protection (Media cleansing for reusability)
- B1 Labelled Security (Labelling of data)
- B2 Structured Domain (Addresses Covert channel)
- B3 Security Domain (Isolation)
- A Verified Protection (B3 + Dev Cycle)

B. Information Technology Security Evaluation Criteria. (ITSEC): Security Evaluation Criteria for Europe. Developed as an alternative to TCSEC. It protects CIA.

Level	Requirement
D + E0	Minimum Protection
C1 + E1	Discretionary Protection (DAC)
C2 + E2	Controlled Access Protection (Media cleansing for reusability)
B1 + E3	Labelled Security (Labelling of data)
B2 + E4	Structured Domain (Addresses Covert channel)
B3 + E5	Security Domain (Isolation)
A + E6	Verified Protection (B3 + Dev Cycle)

- C. Common Criteria: ISO: 15408 Globally accepted evaluation criteria. Based on following key elements to test Target of Evaluation (TOE) {The product for evaluation}
  - a. Profile Protection: What customer needs
  - b. Security Targets: Vendor's claim of the security in the system.

#### Structure of Common Criteria:

- 1. Introduction: Being familiar with the TOE.
- 2. Security Functional Requirement: Describes various functional requirements in terms of security audits, communications security, cryptographic support for security, user data protection, identification and authentication, security management etc.
- 3. Security Assurance: Covers assurance requirements for TOEs in the areas of configura tion management, delivery and operation, development, guidance documents, and life-cycle support plus assurance tests and vulnerability assessments.

#### Level Assurance Level

- **EAL1** Functionally Tested
- **EAL2** Structurally Tested
- EAL3 Methodically tested and checked
- EAL4 Methodically designed, tested and reviewed
- EAL5 Semi-formally designed and tested
- EAL6 Semi-formally designed, verified and tested
- EAL7 Formally designed, verified and tested

Certification: Technical Evaluation. Internal verification trusted by your internal organization. Accreditation: Formal Acceptance by the management. Performed by 3rd party and accepted by everyone.

\*Exam tip: Whenever change happens, system needs to be recertified again.

Memory Protection: Prevent process from interacting to the other area not allocated to it.

Virtualization: Guest OS's running on single OS. (Hypervisor is a component enabling virtualization)

Trusted Platform Module: Crypto processor chip used to store and process cryptographic keys for the purpose of a hardware supported/implemented hard drive encryption system. Hardware Security Module (HSM) is a crypto processor used to manage store digital encryption keys, support faster digital signature and improve authentication.

Fault Tolerance: RAID, server cluster

Security Vulnerabilities Threats & Counter Measure

Hardware: Tangible parts of computer

Processor: CPU - process the input to give the output. Capable of performing limited set of computational and logical operation.

### **Execution Types:**

- 1. Multitasking: Two or more task at a same time. (Performed by OS)
- 2. Multi programming: Performing 2 or more programs at a same time. (Performed by special software)
- 3. Multi-processing: CPU harness more than one processor. (Dual Core, Octa Core)
  - a. Symmetric Multiprocessing (SMP): All processor has single OS
  - b. Massively Parallel Processor (MPP): All processors has their own OS
- 4. Multi-Threading: Multiple tasks to be performed within single processor

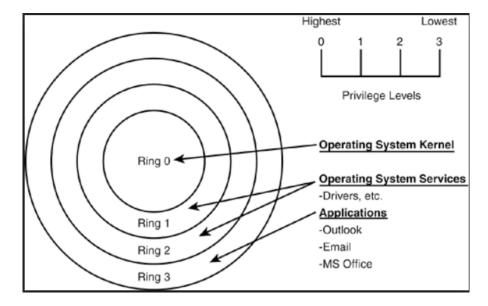
#### Processing Types:

- 1. Single State: System handle only ONE security level at a time.
- 2. Multi State: Handles multiple security levels at a time.

#### Protection Mechanism:

Prevents information from crossing between two security levels.

## **Protection Ring:**

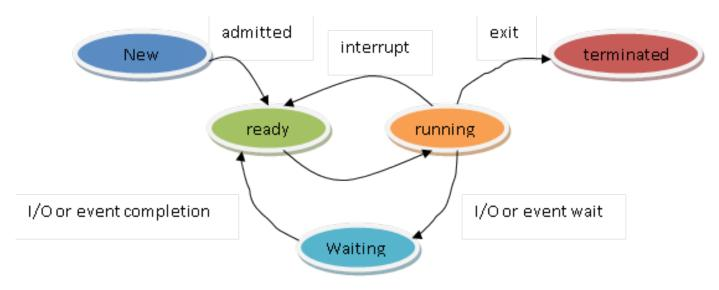


Privilege Mode: Supervisory State

User Mode: Problem State

If outer ring needs to communicate with inner rings, then it needs to make request by System Call.

### Process State:



Ready: Ready to begin or resume Waiting: Waiting for the resources

Running: Ongoing activity

Stopped: When process finishes or terminates.

Security Modes: (S.C.A.N.)

	<b>S</b> igned NDA	Clearance	<b>A</b> pproval	${f N}$ eed to Know
Dedicated	All	All	All	All
System High All	All	All	All	Some
Compartmentalized	All	All	Some	Some
Multilevel	All	Some	Some	Some

## Memory:

- 1. Read Only Memory (ROM): No writing allowed
- 2. Programmable ROM (PROM): Can be written only once (Used for hardware application)
- 3. Erasable PROM (EPROM): Special Ultra violet lights can erase the content
- 4. Electrically EPROM (EEPROM): Electric voltage delivered (Used in BIOS)
- 5. Flash Memory: Similar to EEPROM, just needs to be deleted in blocks.
- 6. Random Access Memory: Readable and writable memory
- 7. Real Memory: Also called as primary.

Largest RAM storage resource available to a computer.

- 8. Cache Memory: Faster RAM
- 9. Dynamic RAM: Capacitor (Slow)
- 10. Static RAM: Flip flops (Fast)
- 11. Synchronous DRAM: Clock Cycle

Registers: Temporary memory of CPU holding initial instructions.

## Memory Addresses:

- 1. Register Addressing: Address of the CPU register used in instruction (e.g. register 1)
- 2. Immediate addressing: Provide immediate instructions to CPU
- 3. Direct Addressing: Actual address of the memory location.
- 4. Indirect addressing: Memory address contains other memory address. (Reference)

Secondary Memory: Tapes, Optical disks etc.

Virtual Memory: Special type of secondary memory which OS manages to look like real mem ory. (less expensive but slow)

#### Storage:

Primary VS Secondary: RAM VS ROM Volatile VS Non-Volatile: RAM VS HDD

Random VS Sequential: Random search (Fast) VS Sequential Search (slow)

\*Exam tip: Threat to storage media ----> Data Remanence

#### Input/output structures:

- 1. Memory mapped I/O: Manage I/O
- 2. Interrupt RQ: When device needs to supply I/P to CPU, it sends signal to assign IRQ.
- 3. Interrupt Conflict: When two devices have same IRQ number.
- 4. Direct Memory Access: When device needs to make direct access with other device it uses "DMQ" (DMA Request). Till the time CPU blocks the memory location. DACK (DMA Acknowledgement) is when the task is completed, device sends DACK.

Firmware: Software in the ROM chip.

BIOS: Base Input Output System are the instructions that a computer needs to startup and load the OS from the disk. (attack on BIOS is called phlashing attack)

#### Client Based:

- 1. Applet: Mini programs that server sends to client system. Processing burden is on client. Remote code execution can happen.
- 2. Java Applet: Short java programs transmitted over internet.
  - a. Sandbox: Isolates Java program
- 3. ActiveX: Similar to Java Applet. Product of Microsoft. Can run only on MS browsers and MS proprietary.
- 4. Local Caches:
  - a. ARP Cache Poisoning: Intruding the ARP cache where IP to MAC table is main tained. (can lead to MITM attack)
  - b. DNS Poisoning: Intruding the DNS cache.
  - c. Local cache: Temporary internet files.

Server Based: Data flow management = Efficiency + minimum delay + throughput + Confidentiality.

## **Database Security:**

- 1. Aggregation: Collection of non-sensitive information to create sensitive information.
- 2. Inference: Requires deduction. Gain access to higher level. Countermeasure ---> Poly instantiation
- 3. Data Ware housing: Collection of data from multiple databases for the purpose of analysis.
- 4. Data Mining: Analysis on the data obtained by data warehousing.
- 5. Data Dictionary: Storing data usage, type, source, relationship & format.
  - Activity of Data mining produces metadata. Metadata is stored in a more secure container "Data Mart"
- 6. Data Analytics: Extraction and making meaningful data.
- 7. Large scale parallel Data Systems: Performs numerous calculations in parallel.
- 8. Distributed systems: Multiple thin clients with processing capabilities. (Tip: Trust is an issue with distributed system)

## **Cloud Computing:**

- 1. Software As A Service: Fully functional applications accessed via browsers. e.g. Gmail, Office 365. Max. responsibility is with CSP. On demand access to applications.
- 2. Platform As A Service: CSP provides platforms like OS, Hardware. Customer simply builds the applications over those platforms. CSP is responsible for maintenance of underlying infrastructure.
- 3. Infrastructure As A Service: Provides basic computing resources. All the maintenance is performed by the consumers. Full control over virtualized Hardware, memory & storage.

Grid Computing: If a computer is ideal, its resources are utilized for other projects. (Like searching aliens ;-))

Peer to Peer: VOIP service e.g. Bit torrent, Skype etc.

Industrial Control system:

- 1. Distributed Control System (DCS): It's for large scan industries (Digital and Analog)
- 2. Programmable Logic Control (PLC): Focused on computers. (Digital)

(Stuxnet ---> Rootkit for SCADA systems)

XML Exploitation: Falsify information being sent to a visitor.

SAML attack: Steal token

Vulnerabilities of mobile system: Eaves dropping, malicious code.

#### Mobile Security:

- 1. Full Device Encryption
- 2. Remote wiping
- 3. Lock out
- 4. Screen locks (swiping, pattern, pin, password etc.)
- 5. GPS
- 6. Application control (Limits which application can be installed)
- 7. Storage segmentation (for isolation)
- 8. Asset tracking
- 9. Inventory control
- 10. Mobile Device Management: Improves security of mobile devices
- 11. Device Access Control (Strong password, MDM)
- 12. Removable storage
- 13. Disabling unused feature

## **Application Security:**

- 1. Key Management (Randomness)
- 2. Credential Management (Storage of credentials)
- 3. Authentication
- 4. Geo Tagging
- 5. Encryption
- 6. Application Whitelisting (Only authorized application can be installed)

### BYOD Concerns: It is important to sign off BYOD policy

- 1. Data Ownership: Data isolation is important. Device owner should backup data.
- 2. Support ownership
- 3. Patch Management
- 4. Antivirus Management
- 5. Forensics
- 6. Privacy
- 7. On-boarding/Off-boarding
- 8. Adherence to Corporate Policy
- 9. User Acceptance (Policy acceptance)

- 10. Architecture/Infrastructure consideration (Load on network)
- 11. Legal Concerns
- 12. On-board Camera/Video

Embedded Devices: Internet of Things (IoT) ---> Robotic surgery, car sensors, Smart home appliances.

### Methods for security:

- 1. Network Segmentation (Isolation)
- 2. Security Layers
  - a. Logical Isolation (Classification)
  - b. Physical isolation (Network segments)
- 3. Application firewalls
- 4. Manual Updates
- 5. Firmware version control ---> Updates should be manual
- 6. Wrappers ---> Encapsulation
- 7. Control Redundancy and Diversity ---> <u>Defense in Depth</u>

Essential Security Protection Mechanism: No software should be trusted.

\*Exam tip: Primary focus of OS is to keep the computing environment stable and keep process isolated from each other

- 1. Technical Mechanism
  - a. Layering: Ring Model (Ring 0---> Privilege; Ring 3 ---> User)
  - b. Abstraction: Transparent to how objects work
  - c. Data hiding: Cell suppression
  - d. Process Isolation: Protects integrity & prevent unauthorized data access
  - e. Hardware segmentation: Physical isolation
- 2. Policy Mechanism
  - a. Principle of least privilege: right + Permission
  - b. Separation of privilege
  - c. Accountability: System should capture logs

#### Common Architecture Flaws:

- 1. Covert Channels: Communication over unauthorized channel. Opposite is known as Overt Channel (communication through authorized channel)
  - a. Covert Timing Channel: Modify resource timing (Difficult to detect)
  - b. Covert storage channel: writing data to a common storage for other process to read it.

Defense: Proper Code Review, Auditing

- 2. Backdoors: Deliberate entry point left so that system can be access without access control
- 3. Maintenance hook: Developers leave the backdoor to fix production issues. (Trapdoor)
- 4. Trusted Recovery: If system fails, it should make an attempt to recover to a state prior to failure. All controls remain intact.
- 5. Buffer Overflow: Bound checking
- 6. Salami: small amounts are stolen assuming it will go unnoticed
- 7. Data Diddling: Small change in data during processing, storage, input/output transaction
- 8. TOC-TOU (Time of check-Time of Use)
  - a. TOC: Subject checks the object
  - b. Subject decides to use the object

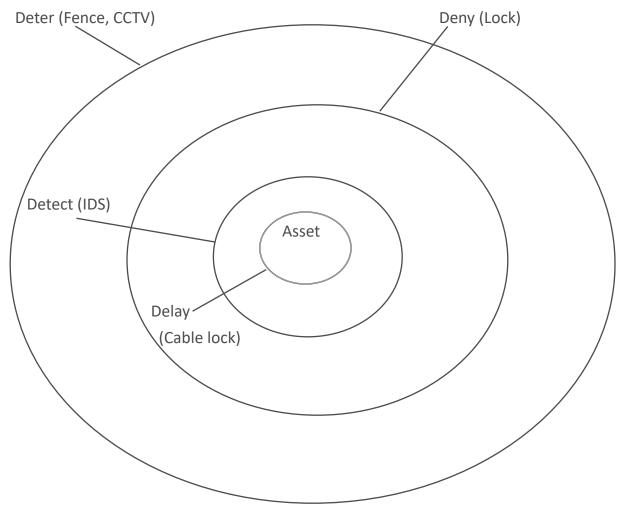
Between TOC & TOU, there is a time difference which is exploited. (Race condition)

Service Oriented Architecture: Constructs new apps out of existing apps. Web based and distributed computing.

## Tempest:

- 1. Faraday Cage: Special enclosure to protect electromagnetic emissions from leaving the enclosure.
- 2. White noise: Generating random signals causing too much interference which makes difficult to retrieve data.
- 3. Control Zone: Faraday cage + White noise

## **Physical Security**



Defense in Depth

Physical Security are the first line of defense. People are the last.

Critical Path Analysis: First thing to do before outlining security. Systematic effort to identify relationship between mission critical applications and all necessary supporting elements.

Technology Convergence: Tendency for various technologies solution to evolve and merge overtime.

Wiring Closet: Premises wire distribution room

Smart Cards: Have chip in it to process information (used for multi-factor authentication)

Memory cards: Can store information (credit cards)

Proximity readers: Passive device --> Magnet with specific properties (anti-theft)

Field Powered: card readers for access card (generates magnetic field)

Transponder: Self powered and transmits a signal (garage door opener)

Intrusion Detection system: Alarm system. If the line of alarm system fails, heartbeat sensor helps in line supervision. (A heartbeat sensor is a mechanism by which the communication pathway is either constantly or periodically checked with a test signal.)

Access Abuse: Masquerading, Piggybacking

**Emanation Security:** 

- 1. Faraday Cage: Special enclosure to protect electromagnetic emissions from leaving the enclosure.
- 2. White noise: Generating random signals causing too much interference which makes difficult to retrieve data.
- 3. Control Zone: Faraday cage + White noise

Utilities & HVAC: UPS, Surge Protectors (Prevent power fluctuations)

Fault: Momentary loss

Black out: Complete loss

Sag: Momentary low voltage

Brown out: Prolonged low voltage (8% drop between power source and meter and 3.5% drop between meter and power outlet)

Spike: Momentary High voltage

In-rush: Initial surge

Noise: Steady power fluctuation

Transient: Short duration of line noise

Clean: Non fluctuation power

Ground: Wire which is grounded

#### Noise:

- 1. Electromagnetic Interference (EMI):
  - a. Common Mode: Difference between Hot and Ground wire.
  - b. Traverse Mode: Difference between Hot and Neutral wire.
- 2. Radio Frequency Interference: Appliances and fluorescent lights, electrical cables generates RFI.

Temperatures, Humidity & Static:

Computer Rooms: 15°C - 23°C (Temperature)

40 - 60% (Humidity)

Static Voltage	Damage
40	Destroy Circuits
1000	Scrambling monitor display
1500	Destroy stored data
2000	System shut down
4000	Printer jam
17000	Permanent circuit damage

Water Issues ----> Leakage, flooding Positive Drain ----> Water goes out

Fire prevention, Detection and Suppression

- 1. Water ----(Suppress)----> Temperature
- 2. Soda Acid, Dry Powder ----(Suppress)----> Fuel Supply
- 3. CO2 ----(**Suppress**)----> Oxygen
- 4. Halon ----(**Stops**)----> Chemical Reaction

## Four stages of Fire:

1. Incipient: Air ionization but no smoke

2. Smoke: Smoke visible

3. Flame stage: Flame Visible4. Heat: Intense Heat visible

Fire Extinguisher -- **C L E M** (Tip to remember)

Class Type Suppression Material

A Common Combustible Water, soda acid

B Liquid CO2, Halon, Soda acid C Electrical CO2, Halon (FM-200)

D Metal Dry Powder

#### Water Suppression System:

- 1. Wet Pipe (closed headed): Always filled with water
- 2. Dry Pipe: Contains compressed air
- 3. Deluge: Dry pipe with large pipes which deliver huge volume of water. (not suitable for environments with computer or electronic items)
- 4. Preaction: Combination of dry and wet pipe. Most suitable for computer rooms with humans

#### Damage:

Temperature Damage

100°F Storage Tapes

175°F Hardware (RAM, CPU)

350°F Paper products

<sup>\*</sup>Note: Montreal Protocol is a reference to ban of Halon as it depletes Ozone Layer

### Perimeter Security:

Single Entrance ----> Better Security

Multiple Entrance ----> Better Evacuation

#### Fence:

- 1. 3-4 feet ---> casual trespasser
- 2. 6-7 feet ---> most intruders
- 3. 8+ feet ---> Determined intrude

Turnstile --> Prevents tailgating

Man Trap --> Prevents Piggy Backing

Lightening --> Most common perimeter security (2 candle feet of power is the unit of lighten ing)

Security Guards --> Most expensive. Used where judgement is required. Not reliable.

Dogs --> Expensive with liability

## Internal Security:

- Locks: Inexpensive control --> preset locks (house hold locks) {attack is called shim ming}
- 2. Programmable locks --> Multiple valid access combination (smart cards, cipher device)
- 3. Electronic Access Control --> Electro Magnet, Credential reader, sensor (Access cards in offices)
- 4. Badges --> Used for identity & Authentication/Authorization

#### **Motion Detectors:**

- 1. Infrared --> changes in infrared light pattern
- 2. Heat Based --> changes in heat level
- 3. Wave Pattern --> changes in the ultra-sonic or high microwave signal
- 4. Capacitance --> changes in the electric or magnetic field
- 5. Photoelectric --> changes in the visible light
- 6. Passive audio motion --> Listens abnormal sound

Intrusion Alarms: Deterrent, Repellant, Notification

Local Alarm system: Must be audible by 400 feet

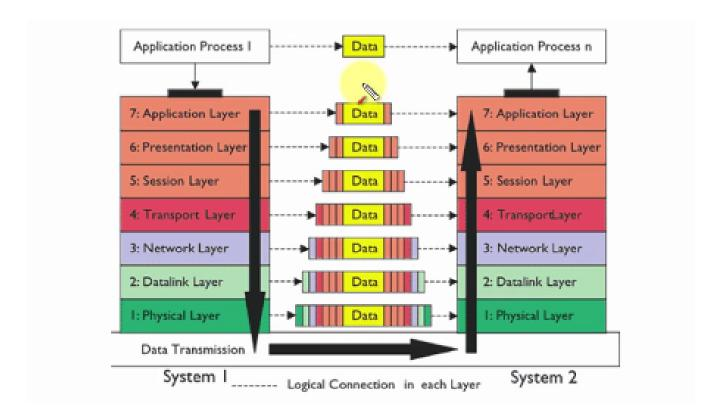
Central station system: Silent locally, but offsite monitoring agents are notified

Auxiliary station: Emergency services are notified Secondary verification: CCTV + 24x7 monitoring

\*Exam tip: Within organization, area should be compartmentalized or separated based on the sensitivity.

Environment & Life safety: Human life is first priority (Occupant Emergency Plan)

OSI Reference Model: Developed by ISO (ISO 7498) --> This model gave a framework on how two systems should communicate with the protocols.



\*Hint: Please Do Not Touch Steve's Pet Alligator {way to remember 7 layers starting from Physical to Application}

Encapsulation ---> Packaging: When the payload (message) has the headers and footers add ed as the message goes down to layers in OSI model.

Decapsulation ---> De-packaging : Unwinding the message as it goes up to the layers of OSI Model.

Layer	Data known as		
Application	Data Stream		
Presentation	Data Stream		
Session	Data Stream		

Transport Segment (TCP)/Datagram (UDP)

Network Packet
Data Link Frames
Physical Bits

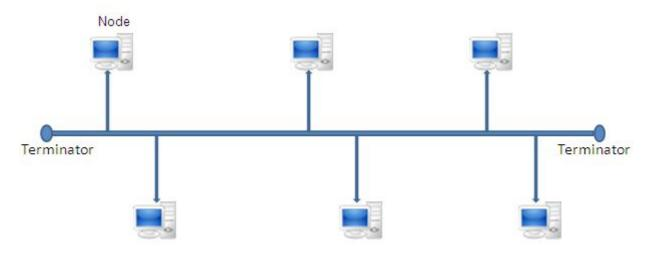
**Layer 1 (Physical)**: Accepts frames from Data link and coverts them into bits (encapsulation) and it also converts physical bits to frames at the receiving system (Decapsulation). Cable, voltage, HUB, signals.

#### Cables:

- a. Twisted Pair --> Least secure. Cheap and easy installation
- b. Fiber Optics --> Most secure. Expensive and hard to work with.

### Network topology:

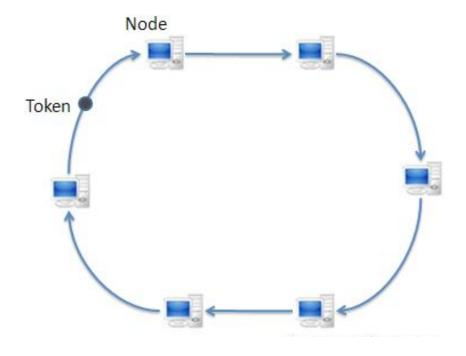
- 1. Bus:
  - a. No central point of connection
  - b. Difficult to troubleshoot
  - c. One break in cable takes down whole network



<sup>\*</sup>Hint: Some People Forget Birthdays

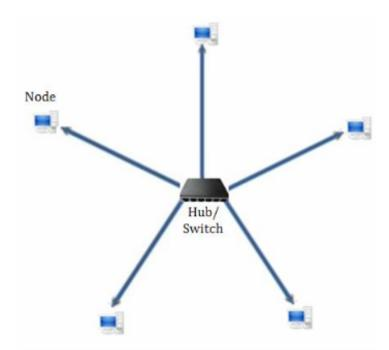
## 2. Ring:

- a. No central point of connection
- b. Implemented with MAU (Media Access Unit) for fault tolerance.



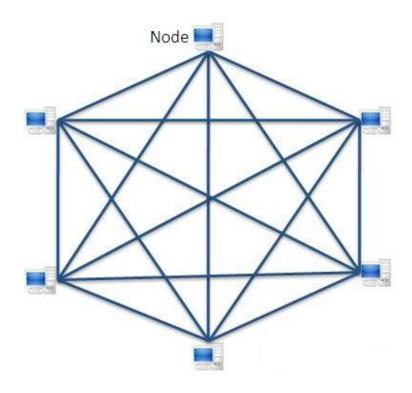
### 3. Star:

- a. Offers Fault Tolerance
- b. Switch is a single point of failure



#### 4. Mesh:

- a. Most fault tolerant
- b. Fully redundant
- c. Partial mesh is used to spare cost as its very costly



HUB: Sends all data to all ports. No addressing and less expensive. (Layer 1)

Modem: Modulator Demodulator. Converts digital to analog signals.

Routers: Connects 2 similar networks (Layer 3)

Bridge: Connects 2 different networks (Layer 2)

Gateways: Connect networks using different protocols

Switch: Uses MAC address to direct traffic. Acts as a police officer directing traffic to respective ports. Reduces collision.

Wireless Access Point: Provides wireless devices a point of connection to the wired network.

Layer 2 (Data Link): Converts packet into proper format for transmission (frames)

Logical Link Control (LLC): Error detection

Media Access Control (MAC): Physical address

Address Resolution Protocol (ARP): Maps IP address to MAC address Reverse Address Resolution Protocol (RARP): Maps MAC address to IP address

ARP poisoning: ARP keeps the list of MAC address to its cache memory. If an attacker changes the legitimate address to some other address.

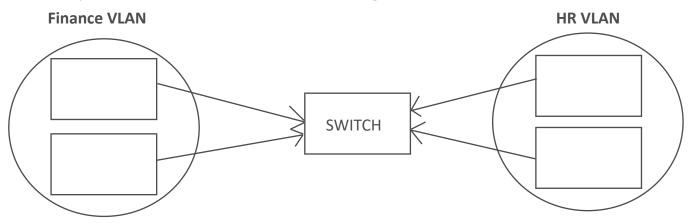
Unsolicited reply: Response to the guery which ARP never asked

#### Media Access Control:

- 1. CSMA/CD: Carrier sense multiple access with collision detection (IEEE 802.3) Ethernet
- 2. CSMA/CA: Carrier sense multiple access with collision avoidance (IEEE 802.11) Wireless
- 3. Token Passing: 24 bit control frame passed around the network environment with the purpose of determining which system can transmit data. No collision as system can't communicate without token.

**Layer 3 (Network)**: Adds routing and addressing information to data. Network layer adds information but doesn't guarantee delivery of the packet. It is done by transport layer.

Routers isolate traffic into broadcast domain and uses IP addressing to direct traffic. As routers are expensive, broadcast isolation is done through switch.



- Routers are expensive
- Broadcast isolation is done through VLAN
- Layer 3 switch is necessary for inter VLAN communication
- Layer 2 switch provides proper VLAN isolation

\*Exam tips: Most of the protocols which starts with "I" is a layer 3 protocol. IP, ICMP, IGMP, IGRP, IPSeC, IKE, ISAKMP. IMAP being an exception as it works at layer 7

Any attack with 'ping' exploits ICMP.

ICMP attacks:

- Loki (Covert channel)
- Ping of death (Violates maximum transmission unit)
- Ping of flood
- Smurf

Distance Vector: Direction and distance in hops (BGP, RIP, IGRP)

Link state: Determines shortest path (OSPF)

**Layer 4 (Transport)**: Provides end to end data transport services & establish a logical connection between 2 computer system.

Protocols used at layer 4:

- 1. SSL/TLS (from layer 4 to 7)
- 2. TCP (connection oriented --> slow)
- 3. UDP (Connectionless)
- 4. SPX (sequenced packet exchange)

SYN flood and Fraggle (Layer 4 attack)
Streaming, gaming uses UDP

**Layer 5 (Session)**: Responsible for establishing connection between 2 applications.

Simplex: system A communicates to system B

Half Duplex: system A communicates to system B and B communicates to A but only one at a

time

Full Duplex: Bi-directional and both systems can communicate simultaneously.

Create ---> Transfer ---> Release

Remote procedural call, NFS, SQL are the protocols working at layer 5.

**Layer 6 (Presentation)**: Present the data in a format that all computer can understand.

- Formatting (JPEG, GIF, MP3)
- Encryption
- Compression (removing redundancy)

**Layer 7 (Application)**: Defines a protocol (way of sending data) that 2 different programs or application understand.

HTTP, HTTPS, FTP, TFTP, SMTP, etc.

TCP/IP model	Protocols and services	OSI model
	HTTP, FTTP,	Application
Application	Telnet, NTP,	Presentation
	DHCP, PING	Session
Transport	TCP, UDP	Transport
Network	IP, ARP, ICMP, IGMP	Network
Network	[	Data Link
Interface	Ethernet	Physical

<sup>\*</sup>No protocols

**TCP Wrapper**: Application like a Firewall restricting access to ports and resources based on user IDs and system IDs (Port based access control)

Port (0 - 1023) - Known ports Port (1024 - 49151) - Registered software ports Port (49152 - 65536) - Random/Dynamic

**Converged Protocols**: Merging of specialty protocols with standard protocols majorly done for cost saving.

- 1. Fiber Channel over Ethernet (FCoE): Works as network data storage solution. Allows high speed (16 Gbps) fiber channel over ethernet. Works at Layer 3
- 2. Multi-protocol Label Switching (MPLS): High performance, high throughput which directs data on short path labels.
- 3. Internet small computer system interface (iSCSI): Used to enable location independent file storage, transmission and retrieval over LAN, WAN. Used as cheap alternative of Fiber Channel.
  - 4. VOIP: Tunneling mechanism used to transport voice & data over TCP/IP network.
- 5. Software Defined Network: Separates Infrastructure layer from Control Layer (Network Virtualization)
- 6. Content Distribution Network (CDN): Collection of resources deployed in data center across internet in order to provide low latency and High performance. (Layer3)

#### **Threats to Network Security**

#### Common attacks:

- 1. Virus: Malicious code which is created to infect systems.
- 2. Worms: Malicious code which propagates itself
- 3. Logic Bomb: Execute the code on April 1 2020. (time based/event based)
- 4. Trojan: Executable file which resembles like a legitimate file which infects the system.
- 5. Backdoor: Entry point in an application which is not authorized.
- 6. Salami: Stealing small amounts to avoid getting noticed and accumulating it to bigger amount (salami slices)
- 7. Data diddling: Altering raw data just before it is getting processed by a computer.
- 8. Sniffing: Listening to the traffic being transmitted
- 9. Session Hijacking: Capturing authentication session to identify credentials.
- 10. War dialing: Dialing the random numbers to identify the modem running behind.
- 11. DDoS: Sending packets beyond the bandwidth capacity
- 12. Syn Flood: sending syn packets in 3 way handshake process without completing the handshake.
- 13. Smurf: Sending ICMP packets (DDoS)
- 14. Fraggle: Similar to smurf just uses UDP packets.
- 15. Loki: Covert channel
- 16. Teardrop: Sending fragmented packets in an order which cannot be re-arranged.

Firewalls: Allow/Block traffic (RuBAC). Hardware or Software based.

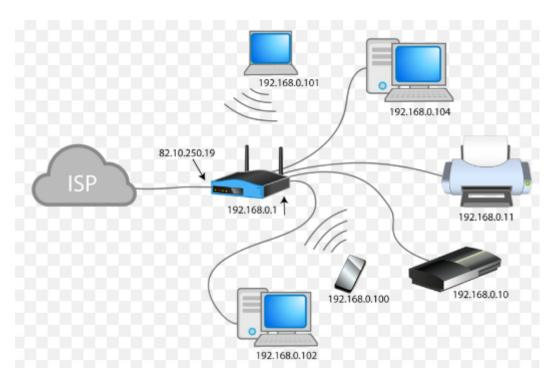
- 1. Packet Filter Firewall: aka 1st Generation Firewall
  - a. Uses ACL (rules that firewall applies)
  - b. Not state full (Looks at network and transport layer packets -- IP, ports etc.)
  - c. Do not look into applications. Can't block virus
  - d. Do not support anything advanced or custom.
  - e. Works on Layer 3 (Decision on source/destination, IP address & Port information)
- 2. Application Level Firewall: aka 2nd Generation Firewall
  - a. Also called as proxy firewall
  - b. Adds extra security in the architecture
  - c. Can have logging, auditing and access control feature.
  - d. Extra processing degrades the performance as it examines each packet.
  - e. Works at layer 7

- 3. Circuit Level Firewall: aka 2nd Generation Firewall
  - a. Used to establish communication session between trusted partners
  - b. Monitor TCP handshake
  - c. Also called as Circuit proxies.
  - d. SOCKS (socket secure) is a common implementation.
  - e. Works at layer 5
- 4. State full Firewall: aka 3rd Generation Firewall
  - a. Knowledge of who initiated the session. Blocks unsolicited replies (ARP poisoning)
  - b. Router keeps a track of connection in a table. It knows which connections are active.
  - c. More complex, can launch DoS against itself by trying to fill up all the entries in state table.
  - d. If rebooted, can disrupt conversation that had been occurring.
  - e. Content dependent access control
  - f. Works at layer 3 and 4

Bastion Host: Hardened Server (Takes all abuse)

Screened Subnet: Area between 2 firewalls

Network Address Translation (NAT): Purpose of NAT is to hide internal IP address {Layer 3}



Internal IP Address Ranges:

10.x.x.x (Class A) 172.16.x.x-172.31.x.x (Class B) 192.168.x.x (Class C)

Port Address Translation (PAT): Allows many internal IP address to share one Public IP address.

Disadvantage: Single Point of Failure

- 1. State full NAT: Maintains the information of the session between clients and external systems
- 2. Static NAT: ONE internal IP maps to specific external IPs.
- 3. Dynamic NAT: multiple internal IP maps to few external IP. (Many to Many)

Automatic Private IP Addressing (APIPA) aka Link Local address assignment: Assigns IP address to system in case of DHCP failure.

Loopback address ---> Used for Software entity (127.x.x.x)

Circuit Switching: Dedicated channel is created between 2 communicating parties. Once the connection is established, link remains the same (consistent connection). All data follows the same path. PSTN, ISDN, DSL, T-carriers

Disadvantages are backdoor, slow, war-dialing.

Defense: Dial-back, Caller ID restriction, user authentication, Modem tone should be after 4 or more rings.

**Packet Switching**: Message is broken in small segments and each packet search its own way to destination.

Technologies: X.25, Frame Relay, ATM, VOIP, MPLS, cable modems (Very high speed, shared bandwidth)

Permanent Virtual Circuit (PVC): Dedicated Lease line. Waiting for customer to send data. (Radio Walkie Talkie)

Switched Virtual Circuit (SVC): Dial-up connection. Connection needs to be established before transmission (Ham Radio)

- 1. X.25: Uses packet switching. Low performance
- 2. Frame Relay: PVC uses frame relay packet switching. Uses Committed Information Rate (CIR) which means minimum bandwidth guaranteed. Requires DTE/DCE
- 3. Asynchronous Transfer Mode: Cell switching (53 byte cells). Connection Oriented packet switching.
- 4. Switched Multimegabit Data Service: Connectionless packet switching. Connects multiple LAN to MAN or WAN

## **Specialized Protocols:**

- 1. Synchronize Data Link Control (SDLC): Permanent Physical connection for mainframe. Uses polling (Layer 2)
- 2. High-level Data Link Control (HDLC): supports full duplex, PPP. Uses polling (Layer 2)
- 3. High Speed Serial Interface (HSSI): Uses DTE/DCE. Defines how multiplexors and rout ers connect to high speed network carrier
- Multiplexor ---> Transmits multiple signals over single line.
- \*A data circuit-terminating equipment (DCE) is a device that sits between the data terminal equipment (DTE) and a data transmission circuit. Usually, the DTE device is the terminal (or computer), and the DCE is a modem.

#### WAN Technologies:

- LAN: High speed. Small Physical area
- WAN: Used to connect LAN's. Generally slow using serial links
- MAN: Connect sites together within a medium range (city)

- 1. Dedicated Line: Reserved for specific customer. (Digital signal Level 0/1/3, Cable Modem)
  - 2. Non Dedicated Line: Connection needs to be established before transmission. (DSL, ISDN)

Integrated Service Digital Network (ISDN): A fully digital telephone network that supports both voice and high-speed data communications.

- Basic Rate Interface (BRI): 2 B channels and 1 D channel
- Primary Rate Interface (PRI): 23 B channels and 1 D channel (Not for personal use)

\*Exam tip: Asymmetric Digital Subscriber Line (ADSL) faster than ISDN

MPLS: Multi-Protocol Labeled Switching (Layer 3) --> Cost effective, provides QoS for VOIP, more secure than public network as it can create a VPN.

VOIP: Voice over IP --> Converts analog to digital signals. No security (lacks authentication mechanism leading to Toll fraud).

Security issues for VOIP: Eaves dropping, vishing, SPIT

Performance issues: Latency (Fixed delay), Jittering (Variable delay)

#### Wireless Component:

802.11 Family

1. 802.11 a : 54 mbps/ 5 Ghz/ 8 channels

2. 802.11 b : 11 mbps/ 2.4 Ghz (same as home network)

3. 802.11 g : 54 mbps/ 2.4 Ghz

4. 802.11 n: 200+ mbps/ 2.4 Ghz or 5 Ghz

5. 802.11 ac : 1 Gbps/ 5Ghz

\*Exam tip: The b, g, and n amendments all use the same frequency; thus, they maintain backward compatibility.

#### Wireless Security Issues:

- Unauthorized access
- Sniffing
- War Driving
- Unauthorized Access Points (MITM)
- Air Snarfing (Wireless Sniffing)

### Transmission Encryption:

- 1. Wired Equivalent Protocol (WEP)
  - a. Shared Authentication Passwords
  - b. Weak Initialization vector (24 bits)
  - c. IV transmitted in clear text
  - d. RC4 (Stream Cipher)
  - e. Easily crack able
  - f. Only option for 802.11 b
- 2. Wi-Fi Protected Access (WPA)
  - a. Stronger IV
  - b. Introduced Temporal Key Integrity Protocol (TKIP)
  - c. Still uses RC4
- 3. WPA 2
  - a. AES (Block Cipher)
  - b. CCMP (Counter Mode Cipher Block Chaining Message Authentication Code

#### Protocol)

c. Not backward compatible

Uses 802.1X/EAP authentication to have individual passwords for individual users.

#### Bluetooth

- Discovery Mode should be disabled
- Automatic pairing should be turned off
- o Attacks:
  - § Blue Jacking --> Sending SPAM
  - § Blue Snarfing --> Copies information of the remote device
  - § Blue Bugging --> More serious. Allows full use of phone, make call and can eaves drop on calls.

#### **Secure Communication and Network Attacks**

- 1. Simple Key Management for IP (SKIP): Layer 3. Protect session less datagram protocol. Replaced by IKE
- 2. Software IP Encryption (SwIPe): Layer 3 P A I N (remember Privacy, Authentication, Integrity, Non-repudiation from Domain 3)
- 3. Secure Remote Procedural Call: Authentication service. Prevents unauthorized code execution remote system.
- 4. SSL: Protect communication between web server and web browser
- 5. <u>TLS</u>: Similar to SSL. (stronger authentication and encryption protocols). Supports 2-way authentication using digital certificate.
  - ----> can be implemented at layer 3 (Open VPN)
  - ----> can encrypt UDP and Session Initiation Protocol (SIP)
- 6. Secure Electronic Transaction: Uses RSA & DES used to secure credit card transaction

#### **Authentication Protocol:**

- 1. Challenge Handshake Authentication Protocol: Used over Point to Point Protocol (PPP). Encrypts userID and passwords. Protects against replay attack. Reauthenticates.
- 2. Password Authentication Protocol: Transmits userID and password in clear text. Just transports credentials.
- \*Exam tip: There are no attacks against PAP as everything is in cleartext.
- 3. Extensible Authentication Protocol: This is a Framework for authentication which can be incorporated with any type of authentication.
  - a. Protected EAP: EAP itself doesn't provide any security so it encapsulates EAP in TLS tunnel.
  - b. Lightweight EAP: Cisco Proprietary but it was broken with ASLEAP attack.

### Secure Voice Communication (VOIP)

#### Attacks:

- VOIP Phishing and Spam over internet telephony (SPIT)
- Host OS attacks and DDoS attacks
- MitM
- VLAN and VOIP hopping

Direct Inward System Access (DISA): Used to manage external and internal access to PBX systems but was exploited by phreakers

- Black Box: Manipulate line voltage
- Red Box: Makes a sound of coin
- Blue Box: Generates 2600 Hz tone
- White Box: Dual tone mobile frequency (DTMF) control over phone

Manage Email Security (X.400)

- 1. POP3: Downloads emails from the server
- 2. IMAP: Gives option to user if they want to download or simply delete from the server

Security Goals: PAIN

\*Exam tip: Spamming, mail bombing are some common issues which are hard to stop as addresses are spoofed.

#### Solutions:

- 1. Secure Multipurpose Internet Mail Extension (S/MIME): P A +N
  - a. X.509:
    - i. Signed: PAIN
    - ii. Enveloped: PAIN
- 2. MIME Object security Services (MOSS): Uses RSA, DES and MD2/MD5 (P A I N)
- 3. Privacy Enhanced Email (PEM): Uses RSA, DES and X.509 (PAIN)
- 4. Domain Key Identified Mail (DKIM): Email validity is performed if it has been sent through domain name
- 5. Pretty Good Privacy: Uses International Data Encryption Algorithm (IDEA) {PGP is a good IDEA}

Fax security: Fax encryptors, Link encryptors, activity logs and exception reports.

# Domain 4: Network Security

### **Remote Access Security Management**

#### Client Based:

- Using modem to Dial up
- Internet through VPN

#### Terminal Server:

Connecting to terminal server

### \*Exam tip: POTS/PSTN can be used as back up of broadband failure

### Remote Access Techniques:

- 1. Service Specific: Connect and interact with one service
- 2. Remote Control: Remotely connecting a system
- 3. Screen Scraper/scraping: Screen at target machine is showed to remote user.
  - a. Scraping: tool to interact with human interface
- 4. Remote Node Operation: Dial up connectivity

Remote connectivity technology: DSL, ISDN, Modem, Satellite

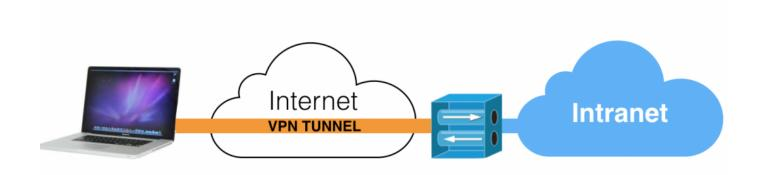
Transmission Protection: VPN, TLS, SSL, SSH, L2TP, IPSeC

Authentication Protection: EAP, PAP, CHAP, RADIUS, TACACS+

### Remote User Assistance:

- 1. Dial-up protocol
  - a. PPP: Full Duplex. Uses CHAP and PAP. Allows multi-vendor interoperability. Replaces SLIP.
  - b. SLIP: Provides no error correction/detection
- 2. Centralized Remote Authentication
  - a. RADIUS
  - b. TACACS+
- 3. Virtual Private Network (C I A)

# Domain 4: Network Security



Tunneling: Think about sending email through post. Data inside cannot be read using SSL or TLS. Uses more than one protocol at a time.

Common protocols: PPTP, L2TP, L2F, IPSeC

Protocol	Authentication	<b>Data Encryption</b>	Protocols	Dial-up	# of connection
PPTP	Yes	No	IP	Yes	Point to Point
L2F	Yes	No	IP	Yes	Point to Point
L2TP	Yes	No	Any	Yes	Point to Point
IPSec	Yes	Yes	IP	No	Multiple

#### **IPSec**

- Authentication Header (PAIN)
- Encapsulating Security Payload (P A I N)

Note: ESP also provides some limited authentication, but not to the degree of the AH.

Virtual LAN: Logically segment a network without altering physical topology.

Virtualization: Guest OS running on single OS. Hypervisor is a component used for virtualization.

\*Exam tip: Scalability, quick recovery are few advantages of virtualization. However, threats like malicious codes which compromise virtual OS are also there.

# **Domain 4: Network Security**

### Virtual Desktop Technology

- Remote Access
- Larger Display
- Extension of virtual application concept.

### Virtual Networking

- Storage Area Network
- Software Defined Network (makes organization vendor independent)

### Security Control:

- 1. Transparency: Invisible to user
- 2. Verify Integrity: Hashing
- 3. Transmission Mechanism: Logs the transmission records (auditing)

Security Boundaries: A security boundary is the line of intersection between any two areas, subnets, or environments that have different security requirements or needs.

It is created with the help of classification, logical boundaries.

#### **Network Attack:**

Attack Countermeasure

DDoS Firewall, third-party vendor, load balancer, null route

Eaves Dropping TLS, SSH

Impersonation/ Masquerading One Time Pads/Token Authentication

Replay Attacks One Time Authentication

Modification Attack Digital Signature, Packet checksum, verification

ARP spoofing Monitoring ARP cache, IDS

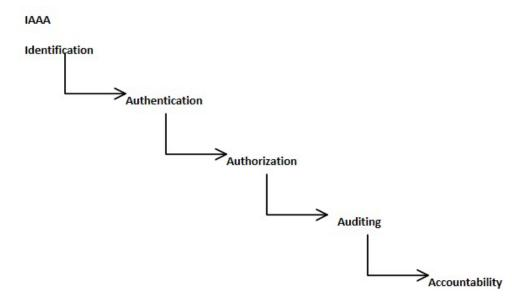
Hyperlink Spoofing Verify the hyperlink before clicking

DNS Poisoning, Spoofing and High Jacking (Pharming): Also known as resolution attacks.

Poisoning: IP address resolves to malicious DNS

Spoofing: Attacker sends false replies instead of DNS server.

The resolution is to keep upgrading DNSSEC.



Identification: User should be uniquely Identified

Authentication: Validation of an entity's identity claim

Authorization: Confirms that an authenticated entity has the privileges and permissions necessary.

Auditing: Any activity in the application/system should be audited (Identify technical issues/ Breaches)

Accountability: Tracing an action to a subject

Identity & Authentication is must for accountability but not authorization.

Type1: Something you know (password, pin)

Type2: Something you have (smart card, token)

Type3: Something you are (biometric)

Type4: Somewhere you are (location)

Passwords are not stored in clear text. It is hashed using algorithm such as Password Based Key Derivation Function 2 (PBKDF2)

\*\*Retina scans are the most accurate form of biometric as it scans the blood vessel behind the eyes. Although it's not acceptable as it reveals the health condition of the person (BP, Pregnancy). It needs to be protected as it contains PHI details.

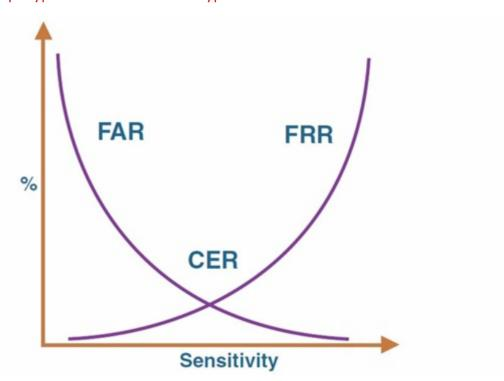
\*\*Iris Scan is the second best and mostly accepted form of authentication.

Type1 error: False Rejection Rate (FRR)

Type2 error: False Acceptance Rate (FAR)

Cross over error rate (CER): It's the meeting point of FAR and FRR

\*Exam tip: Type 2 Error is FAR from Type 1 error



\*Exam tip: For Biometric Authentication, ENROLLMENT must take place first. Enrollment time over 2 mins is unacceptable

Throughput time: Amount of time taken for a biometric device to scan the subject.

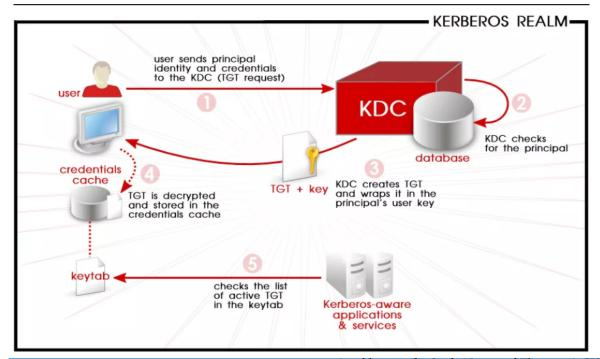
NOTE: Where BYOD is allowed, device registration is must.

### **Identity Management:**

- a. Centralized---> SSO, Directory Service
- b. Decentralized

#### **Kerberos**

- 1. Key Distribution Centre: The KDC is the trusted 3rd Party that provides authentication services. Kerberos uses symmetric key cryptography to authenticate clients to servers. All clients and servers are registered with the KDC, and it maintains the secret keys for all the members.
- 2. Authentication server: It verifies or rejects the authenticity and timeliness of tickets.
- 3. Ticket Granting Ticket: TGT provides proof that a subject as authenticated through a KDC and is authorized to request tickets to access other objects. TGT is encrypted and includes symmetric key, expiration time and the user's IP address. Subjects present TGT while accessing the Object.
- 4. Ticket: Ticket is an encrypted message that provides proof that a subject is authorized to access an object.



- 1. 3rd Party Authentication (version 5 is the latest)
- 2. Provides confidentiality and Integrity
- 3. Uses Symmetric Key Cryptography (AES) to encrypt the ticket granting ticket.
- 4. KDC is the single point of failure

### **Federated Identity Management & SSO**

Organizations share the credentials within federated domain. It uses SAML (Security Assertion Markup language) and SPML (Service Provisioning Markup Language).

\*Exam tip: Think about booking a flight for your holidays and you get an option to book hotel on the same site. The moment you login to hotel site, it won't ask for your credentials again as the site for flight booking and hotel booking are under Federated Domain.

SAML: Based on XML and is used to exchange authentication & Authorization between federated organization.

SPML: Based on XML specifically designed for exchanging user information for federated identity single sign on purposes.

XACML: Extensible Access Control Markup Language is used to define access control policies within an XML format and it commonly implements RBAC.

#### Other SSO methods:

- a. Scripted Access: Establish communication links by providing an automated process to transmit logon credentials at the start of logon session.
- b. SESAME: Secure European System for Application in a Multivendor Environment, implemented to overcome the weakness of Kerberos. New version of Kerberos superseded.
- c. Krypto knight: Time based authentication system by IBM
- d. Open ID and OAuth: OpenID is used for authentication and OAuth is used for authorization.

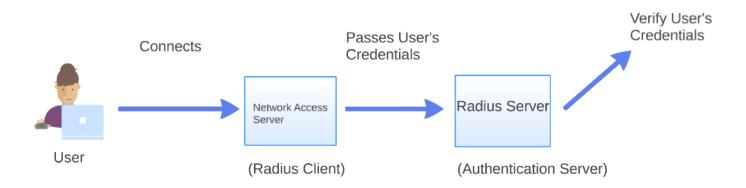
\*Exam tip: SAML is for enterprise use and OAuth is for commercial use (by us)

Credential Management: Place to store credentials in encrypted format (mainly when SSO is not working)

IdaaS (Identity as a Service): e.g. Google, login to google once and use multiple google products without authenticating. Okta is an example for IdaaS.

AAA protocols: Protocols that provide Authentication, Authorization and Accounting are referred as AAA protocols. These provide centralized access control with remote access systems such as VPN. Common protocols are RADIUS, TACACS+ and Diameter.

RADIUS: Remote Authentication Dial-in User Services is a centralize authentication service for remote connection. RFC 2865. Uses UDP on Port 49.



TACACS+: Terminal Access Controller Access Control System was introduced as an alternative to RADIUS. CISCO introduced extended TACACS (XTACACS). TACACS+ was created as open public documented protocol and most commonly used among three. Uses TCP on Port 49.

#### **RADIUS**

- Uses UDP in transport layer. Must have extra code to detect transmission errors.
- It encrypts only password while communicating between RADIUS client & server. User ID
  and sessions are sent in clear text and vulnerable to Replay attack.
- Combines AAA
- Appropriate for simple environment like ISP.
- Supports IP only.

#### TACACS+

- Uses TCP and does not need any extra precaution.
- It encrypts everything.
- Separates AA & A
- Used for more sophisticated environment like corporate.
- Supports IP, Apple, NetBIOS, Novell, X25

Diameter: Enhanced version of RADIUS. Not backward compatible. Supports wide range of protocols (IP, mobile IP, VOIP). Uses TCP on port 3868 or Stream Control Transmission Protocol (SCTP) Port 3868. Supports IPSeC and TLS.

#### Authentication

- a. PAP, CHAP, EAP
- b. End to End protection
- c. Replay attack protection

#### Authorization

- a. Redirect secure proxies
- b. State reconciliation
- Re-Auth on demand

### Auditing

a. Reporting & event monitoring.

Permission: What can you do with your access (READ, RW etc.)

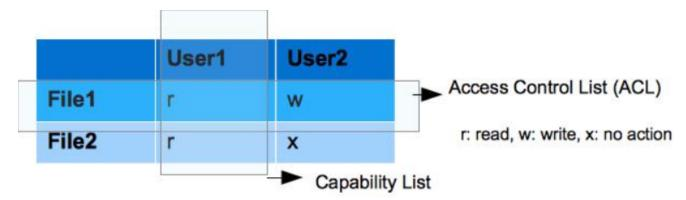
Rights: Ability to take action on the object (changing system time)

Privilege: Combination of permission and rights

Implicit Deny: Access is denied unless explicitly granted (Deny All).

\*Exam tip: Implicit deny should be a default configuration for any component.

#### Access Control Matrix:



Access Control List: Object Focused

File1: ( (read, {user1}), (write, {user2}) )

File2: ( (read, {user1}), (write, {}) )
Capability Table: Subject Focused

User1: ( (read, {file1,file2}), (write, {}) )

User2: ( (read, { }), (write, {file1} ) )

Constrained Interface: Access control on interface. E.g. Access to modify would be visible, however, it would be greyed out if not authorized.

Content Dependent: Database Views. Depends on the content of the Object

Context Dependent: Require specific activity before granting access. E.g. Payment needs to be made before downloading online media.

Need to know: Access granted only to data resources they need to perform. (Permission)

Least Privilege: Access granted to the privileges necessary to perform an assigned task. (Security clearance)

Separation of Duties: No single person is allowed to perform end to end critical task alone. (Preventive control)

### **Threat Modelling**

It's a security process where potential threats are identified, categorized and analyzed.

Proactive Measure: Design and development

Reactive Measure: Once the product has been deployed

Goal: (a) To reduce the number of security related design and coding defects (b) To reduce the severity of any remaining defects

#### Overall result is reduced risk

### Identifying Threats:

- 1. Focused on Assets Identify threats on valuable assets
- 2. Focused on attackers Identify potential attackers and their goals
- 3. Focused on Software Potential threat against developed software

### Risk Management Process:

- a. Identify Assets
- b. Identify Vulnerability
- c. Identify Threat and see if it can exploit the vulnerability
- d. Calculate Risk
- e. Identify Control

Access Aggregation Attack: User gather chain of less sensitive information and aggregate it to make more sensitive information.

#### **Access Control Models:**

- 1. **Discretionary Access Control**: Owner, creator or custodian define access to the objects. Uses Access control list (known as Identity based access control)
- 2. **Non-Discretionary Access Control**: Centrally managed by administrators. (Hint: Any mod el which is not DAC, can be called as Non-DAC)
- 3. **Role Based Access Control**: Access is defined based on the role in an organization and subjects are granted access based on their roles. Normally it is implemented in the organizations with high employee turnover.
- 4. **Rule Based Access Control**: There are set of rules. e.g. Firewall. Global rules are applied to all users equally.
- 5. **Mandatory Access Control (Lattice Based)**: Implemented in high secure organizations such as Military. It is compartment based.
  - a. Hierarchical Clearance of Top secret gives access to Top secret as well as Secret
  - b. **Compartmentalized** Each domain represents a separate isolated compartment.
  - c. **Hybrid** Combination of both
- 6. **Attribute Based Access Control**: Rules that can include multiple attributes. e.g. working hours, place of work, type of connection etc.

**Advanced Persistent Threat**: Advanced Persistent Threat (APT) is referred to the group of hackers who are highly skilled and motivated who would not give up until they successfully breach the system. Most of the times, they are government sponsored attacks.

#### Common Access control attacks:

- 1. Access Aggregation attacks: Collecting several non-sensitive information and combining them to make sensitive information. Need-to-know and least privilege are the common countermeasure for this attack.
- 2. **Password attacks**: Password is considered as the weakest form of authentication and easiest form of password attack is to just guess them. It is always good practice to keep your password long and with the combination of alpha-numeric, upper case, lower case and special character.
- 3. **Dictionary attack**: Dictionary attack is an attempt to discover your password by using every possible word present in the dictionary and compare against your credentials. It also combines the upper-case and lower-case while attacking. The best way to prevent this attack is to avoid common dictionary words as your password.
- 4. **Brute Force Attacks**: Brute force attack is when there is an attempt to discover password by using all the possible combination of letters, numbers and symbols. It is also called as the last resort of the hackers. However, this attack is going to take a long (very, very long) time to identify the actual password. However, considering the computing capabilities and increase in processing power, brute force is able to gain momentum. It is always advisable to keep your passwords long and complex to deter the brute force attack as it requires cost and computing powers.
- 5. **Birthday attacks**: It's a type of password attack which focuses on finding collision (hash values).
- 6. **Rainbow Table Attacks**: If an attacker successfully gain access to password file/database, it might not still be useful as the passwords are hashed. Rainbow table helps in comparing the hashes against the database of precomputed hash which reduces the time and effort for the attacker. The best way to protect this attack is to salt your hashes to add randomness.

7. **Sniffer Attacks**: Sniffing is a technique referred to look into the packets which are being sent over the network. Wireshark is a common tool which does that. Best way to protect against

### (\*Exam tip: TLS 1.2 is a technique to encrypt data in transit)

- 8. **Spoofing Attacks**: Also known as masquerading attacks, is a technique when an attacker pretends to be someone else. Most common techniques are email spoofing, caller ID spoofing, IP address spoofing. This is done to conceal the real identity and impersonate as someone or something else. Best method to protect yourself from spoofing attacks is a common saying "Trust, but verify"
- 9. **Social Engineering attacks**: Social Engineering is referred to a technique where attacker doesn't have to apply any technical knowledge to attack a system or a person. e.g. best way to hack a password is to simply ask for it. Common examples are phishing attacks. Countermeasure is to always verify about the person who he/she is claiming to be.
- 10. **Phishing**: It is a technique where attacker tricks the victim by sending an email which looks like a legitimate email or through a legitimate source (spoofing email) which contains malformed link. The link will take the user to an infected page (created by attacker) which normally asks for sensitive information like credentials, credit card details etc. It is always recommended to verify the source and be diligent before clicking on any suspicious link.
  - a. **Spear Phishing**: When a specific person or group of users are targeted.
  - b. **Whaling**: When the target is a CXO or someone who belong to higher management.
  - c. **Vishing**: It's a technique referred to trick user over voice call.
  - d. **Smishing**: When a phishing attempt is done via SMS.

Test Program

**SECURITY TEST**: verify that a control is functioning properly

**SECURITY ASSESSMENT**: comprehensive review of the security of a system, application or the tested environment and perform risk assessment, find vulnerabilities and make remediation recommendation.

SECURITY AUDITS: similar to security assessment but it's performed by auditor

Performed by		Intended Audience		
<b>Internal Audits</b>	Internal team (Audit staff)	Internal stake holders		
<b>External Audits</b>	External Auditors(Big 4)	Internal stake holders, Regulators		

**CARTE BLANCHE**: Complete Access

#### **VULNERABILITY ASSESSMENTS**

**VULNERABLITY SCANS**: Automatically probe systems weakness which can be exploited by attackers.

- a. Network Discovery: discover ports and services
  - TCP SYN Scanning: sends a packet with SYN flag.
     If system responds, its set as SYN ACK
     (Also called as 'Half Open' Scanning)
  - 2. TCP Connect Scanning: opens a full connection to a remote system on a specified port
  - 3. X-Mas Scanning: sends packet with FIN, PSH, URG flags

NMAP is used for N/W discovery

Open: Port is open and application is actively accepting connections

Closed: Port is accessible, no application is accepting connection on that port

Filtered: Unable to determine if port is open or closed

b. Network Vulnerability Scanning: Go deeper than discovery scans (Nessus)

By default, un-authenticated scans are done.

To avoid FPs and FNs, authenticated scans are done.

### **Important Ports**:

FTP - 21

SSH - 22

Telnet - 23

SMTP - 25

DNS - 53

HTTP - 80

POP3 - 110

NTP - 123

HTTPS - 443

MS SQL - 1433

Oracle - 1521

H.323 - 1720

PPTP - 1723

RDP - 3389

c. Web Scanning: special purpose tools that probe web applications for known vulnerabilities.

**PENETRATION TESTING**: Exploits the identifies vulnerabilities through vulnerability scanner

- i. Perform reconnaissance
- ii. Network discovery scan
- iii. Network vulnerability scan
- iv. Web vulnerability scan
- v. Exploit

WHITE BOX TESTING: knowledge of target (crystal box)

**GREY BOX TESTING**: partial knowledge of target (partial knowledge test)

**BLACK BOX TESTING**: no knowledge of target

#### **CODE REVIEW & TESTING**

Code Review: must happen (peer review)

Fagan Inspection: Highly restrictive environment where code flaw would be catastrophic

P - Planning

O – Overview

P – Preparation

I – Inspection

R – Rework

F – Follow up

- 1. **STATIC TESTING**: source code analysis
- 2. **DYNAMIC TESTING**: testing done on runtime . SQL injection & CSRF are identified
- 3. **FUZZ TESTING**: Different types of inputs are sent to application to test the behavior, stress testing
- i. **Mutation** (Dumb) Fuzzing Previous input values are mutated (changed) and passed to the application
- ii. **Generational** (Intelligent) Fuzzing Develops data model & creates new input.

SYNTHETIC TRANSACTION: Test results are compared against expected result

**BIT FLIPPING**: Process of slightly changing the input (ZUFF TOOL used for mutation fuzzing)

- a. Interface Testing
  - i. API Code that interacts with outer world
  - ii. User Interface GUI and Command line
  - iii. Physical Interface Logic controllers
- b. **Misuse Case Testing**: Exploiting the software's known risk (Abuse Case Testing)

**TEST COVERAGE ANALYSIS**: use cases tested / total number of use cases

#### **IMPLEMENTING SECURITY MANAGEMENT PROCESS**

- i. **Log reviews**: Should be done periodically (SIEM)
- ii. **Account Management**: Privileged account should be reviewed, if they do not have un necessary access (UER)
- iii. **Backup Verification**: Process function effectively meets organization's data protection needs
- iv. **KPI**: Should be published by management

Primary purpose is to safeguard the information assets

**Permission**: Am I allowed to access the object? (accessing file)

**Rights**: What actions I can take on these objects? (changing system time)

Privilege: Permission + Rights

**Need to know**: Access granted only to data resources they need to perform. (Permission)

**Least Privilege**: Access granted to the privileges necessary to perform an assigned task. (Security clearance)

**Entitlement**: Amount of privileges granted to user.

**Aggregation**: Amount of privileges that user collect overtime.

**Transitive Trust**: A trust B and B Trust C, then A trust C. (Happens on the domains)

**SoD**: No single person is allowed to perform end to end critical task alone. (Preventive control)

**Collusion**: 2 people committing fraud together.

Job Rotation: Movement from one role to another (Detective control)

Mandatory vacation: Sending an employee to vacation. (Detective control)

\*Exam Tip: Least Privilege and SoD helps in prevent violation Monitor helps in Deter or detect violation

**Managing Information Life Cycle** 

Marking--->Handling--->Storing---->Destroying

**SLA**: Financial stipulation is involved

**MOU**: No financial stipulation is involved. (Same as SLA)

**Duress System**: Alone guard raises alarm in case of threat or emergency.

**Hardware inventory**: Should have labels (Barcode, RFD), unused memory devices should be sanitized or destroyed.

**Software licensing**: Prevents downloading unauthorized applications. Protects piracy.

Protecting Physical Assets: Locks, doors, bollards, CCTV

Depth of Field (Focal Length) 'f'

Field of view: Entire area is captured by camera lens.

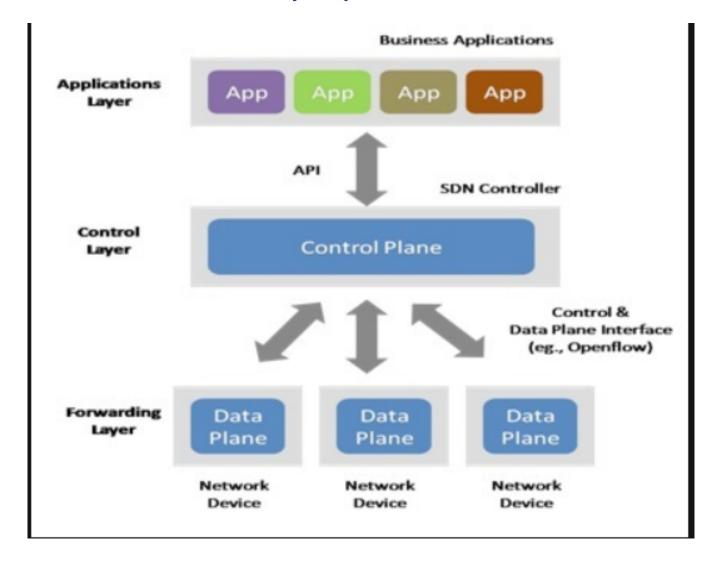
**Managing Virtual Assets** 

**Virtual Machine**: Guest OS running on physical machines. (Hypervisor)

**Software Defined Network**: Decouple control plane from the Data plane

Control Plane: Where to send traffic?

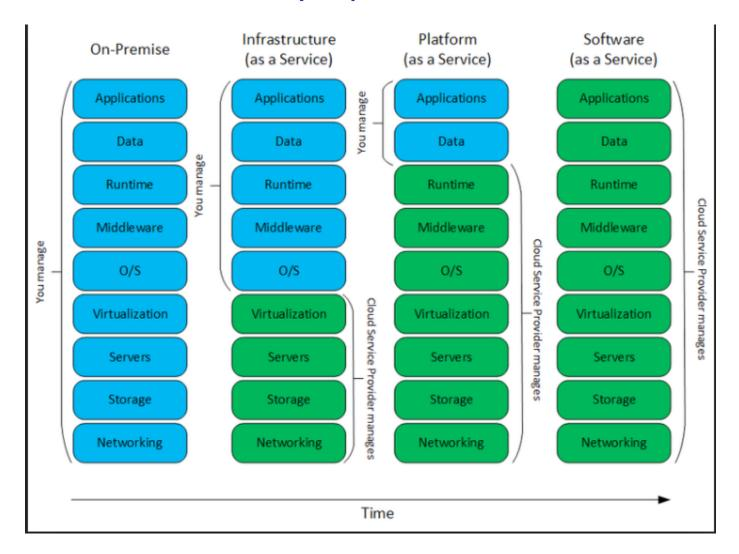
Data Plane: Identifying the path to forward the data



**Virtual SAN**: High-speed network to Host multiple devices. (Hypervisor is used for virtualization)

<u>Managing Cloud based assets</u>: Risk Management is difficult as resources are outside the direct control.

- a. **Software As A Service**: Fully functional applications accessed via browsers. e.g. Gmail, Office 365. Max. responsibility is with CSP.
- b. **Platform As A Service**: CSP provides platforms like OS, Hardware. Customer simply builds the applications over those platforms. CSP is responsible for maintenance of underlying infrastructure.
- c. **Infrastructure As A Service**: Provides basic computing resources. All the maintenance is performed by the consumers.



**Public Cloud**: Anyone can rent the services. (Org A uses PaaS, Org B uses SaaS and Org C uses laaS)

Private Cloud: Services for Single Organization

Community Cloud: Services for 2 or more organizations with similar objectives. (all tenants

opting for SaaS)

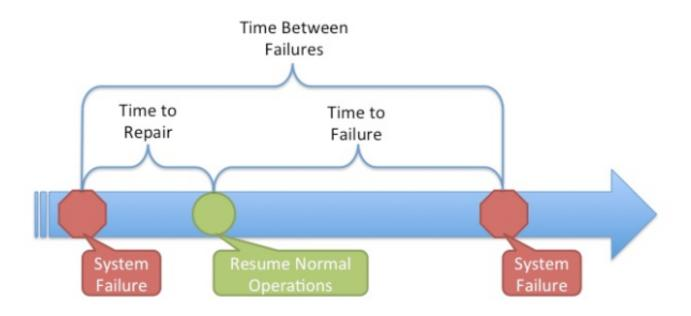
**Hybrid**: Public + Private

**Media Management**: 1. Tapes should not be kept in high magnetic field. This can result in degaussing.

- 2. Always try an restore the data to avoid last minute surprise.
- 3. Encryption should be done. (AES 256)

**Mobile Devices**: Screen Lock, Remote Wipe etc.

### Differentiating Between Failure Metrics



### MTTR, MTTF, MTBF

Baselining ----> New Systems ----> Baseline Created

New Systems with Baselines-----> Image created for every new systems-----> Image is used for further baselining.

Change Management: Any changes in the system should undergo change management process.

\*Exam tip: Any unauthorized change in the system impacts Availability of CIA triad.

- 1. Request Change: Request is made by the team who would like to make changes in the system
- 2. Review the change: Requirement is reviewed by the designated person.
- 3. Approve/Reject: Based on the review, the change will be approved/rejected
- 4. Schedule for implementation: Mainly on off hours (weekends)
- 5. Document: All the findings should be documented. Versioning of document is also important.

\*Exam tip: it's important to remember the above sequence of steps

#### **Patch Management:**

- 1. Evaluate --> Release Patches
- 2. Test--> Test on isolated systems
- 3. Approve--> Use of change management to approve
- 4. Deploy--> Deployment of patches on affected systems.
- 5. Verify--> Verify if patches are deployed.

**Vulnerability Management** = Vulnerability Scans + Vulnerability Assessment

**Scans**: What's in the signature will be found **Assessment**: Will try to analyze the finding.

CVE - Common Vulnerability Exposure (Gives you the score of the vulnerability based on several factors)

### **Preventing And Reporting Incidents**

Incident Response Steps: DRM Rep Rec Rem LL

Detect-->Response--->Mitigate--->Report--->Recover--->Remediate--->Lesson Learned

(Contain) (Mgt. & Media) (RCA)

**Detect**: Not every incident needs to be reported or escalated (Identify FPs)

Response: Respond to the true incident immediately and effectively

Mitigate: Ensure no further damage is caused. (Contain )

Report: It should be reported to the senior management and concerned people. (Only desig-

nated person should be allowed to speak with media)

Recover: Build the system at least as secure as it was prior to the incident

**Remediate**: Identify the root cause of the incident.

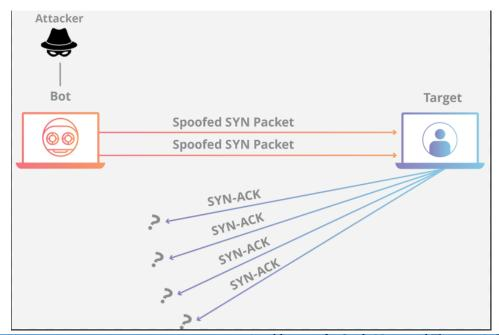
**Lesson Learned**: What can be improved from the past experience.

\*Exam tip: It is best to be familiar with the sequence of incident response

#### **Attacks:**

Denial of Service: Utilization more than capacity (DDoS)

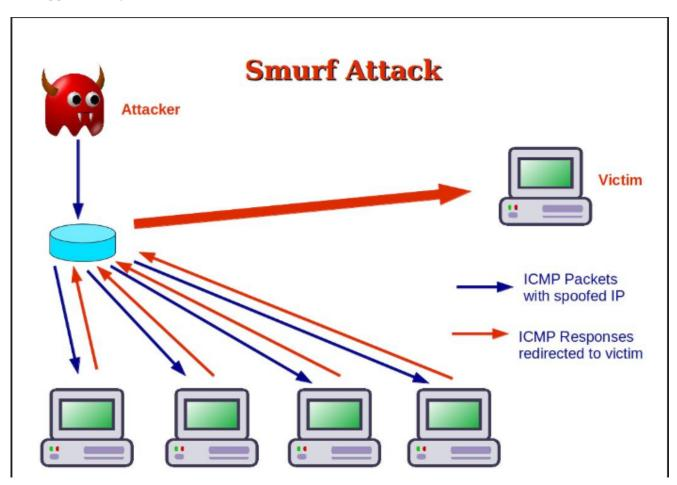
Syn Flood: 3 way handshake is not completed



Syn cookies, RST packet, Time bound ACK are the countermeasure.

Smurf and Fraggle Attack: Attacker pings with spoofed source address of victim.

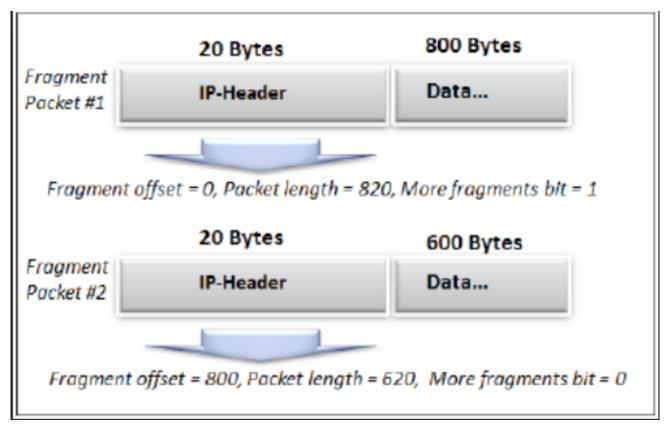
Smurf: ICMP packets Fraggle: UDP packets



Botnets: Infected machines helps in attacking victims.

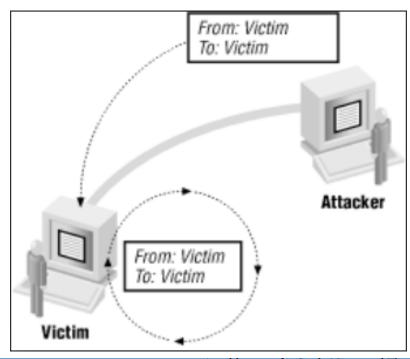
Ping of Death: Sending oversized packets.

Tear drop: Packets are fragmented and can't be put together.



Land Attack: Loop

Attacker spoofs the source address of victim and sends the SYN Packets. Victim's system ends up responding to SYN/ACK to its own and DoS itself.



**Zero Day**: Vulnerability which has not been reported or found by vendor.

Malicious Code: Drive by download (Most common method for system infection)

Man in the middle attack (MITM) - When an attacker sits in between the 2 legitimate parties and tries to sniff through the communication.

**War dialing**: Dialing the phone numbers to get the modem tone. Keeping the modem tone after longer number of rings is the countermeasure.

**Sabotage**: Destruction caused by inside people

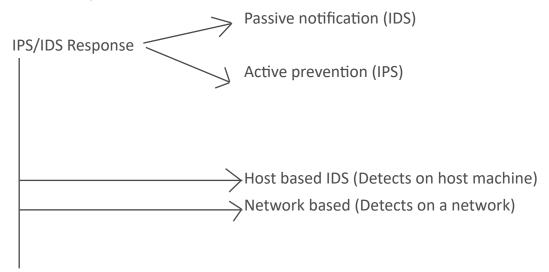
Espionage: Spying

Intrusion Detection and Prevention Systems: Effective method to detect DoS attacks.

Primary purpose is timely and accurate response.

#### Types:

- a. Knowledge Based (Signature/Pattern): Detects what signatures are updated.
- b. Anomaly (Behavioral/Statistical/Heuristic): IDS is kept in an environment to learn. (Best for Zero day attacks)



Darknets: Networks present with no sensitive content. They help in capturing attacks.

Honey Pot: Temp attacker to attack. (Trap) Detects the type of attack. Network of honeypot is known as Honey Net.

Enticement -- Legal

Entrapment -- Illegal (Deliberate attempt to lure an attacker and then reporting against it)

Pseudo Flaws: Intentional flaws to tempt attackers.

Padded Cell: Similar to Honey Net. Once attacker attacks, IDS transfer the attacker to padded cell without letting the attacker know.

Warning Banners: Administrative Deterrent control.

#### Firewalls:

Below 3 generation firewall are more than enough.

Keep it simple!

1st Generation Firewall
Static Packet Filtering: Based On message Header
Works at Layer3.

2nd Generation Firewall Application Level Gateways: Based On Content Works at Layer7.

Circuit Level Proxy
It is Second generation firewall.

Based on CIRCUIT (Based on Sockets or Communication session)
Works at Layer5.

3rd Generation Firewall
Stateful Inspection or Dynamic Packet filtering.
Based on Context
(Relationship between Current and Prev packets of the same session, Source of Origin,Etc)
Works at Layer 3 and Layer 4 of OSI.

Sandbox: Isolate Java apps from interacting with other apps.

\*Exam tip: Logs and reports should be preserved. One way is to access remotely.

Logging & Monitoring: Uses of SIEM

Audit Trail: Detective Control (Passive)

Sampling: Statistical method-- portion of samples Clipping Level: Setting Threshold (Non-Statistical)

Other Monitoring tools: CCTV, Keystroke, traffic analysis, Trend Analysis

Egress Monitoring: Protecting outgoing data (DLP, Watermark)

Ingress Monitoring: IDS, IPS, Firewall

### **Auditing to Assess Effectiveness:**

- 1. Perform User Entitlement Review, Managing High level privileges.
- 2. Security Audit ---> Due Care
- 3. Technical logs used to evaluate the effectiveness of the system
- 4. Audit reports should be assigned a classification label.
- 5. External Audits is a regulatory requirement.

#### **Disaster Recovery**

Natural Disaster: Earth Quake, Floods, Avalanche, storms, fire.

Manmade disaster: Fire, terrorism, hacking, bombing, explosion, power outage Insurance agencies have started insuring against terrorism.

Other failures: Hardware/Software failures

\*Exam tip: For zero downtime, redundant failover systems are required.

Strikes, loots, vandalism are some forms of disasters. (Insurance is required to protect against these events)

### System Resilience & Fault Tolerance

Single Point of Failure: Failure of component that can cause issues. (e.g. the only Server processing online banking requests crashes)

System Resilience: Ability of a system to maintain an acceptable level of service during an adverse event.

- 1. Failover---> Switching to redundant service at the event of failure
- 2. Failback--->Switching back to primary service
- 3. Cluster---> Appears to be single server to the end user (Server farm) {listens to the heart-beat of the servers. Any server fails, peer servers picks up the request}
- 4. Redundant Server---> Server kept in case of failure of primary server. In case of zero downtime. (Expensive)

### **Protecting Hard drives**

Redundant Array of Inexpensive Disks (RAID)

RAID 0 ---> Striping; Great performance (Speed). No redundancy

RAID 1---> Mirroring; 2 disks, both holds same data. Fault tolerance

RAID 5---> Striping + Parity; Fault tolerance + High Speed. 3 or more disks are used

RAID 10---> Combination of RAID 1 and 0; At least 4 disks are used. Striping + Mirroring. Even number of disks.

<sup>\*</sup>Exam tips: Hardware disks are more reliable & expensive.

Hot Swap: Replacing Faulty disk without power down

Cold Swap: Need to power down the system to replace faulty system

Power Back up: UPS, Generators

Spike: Sudden rise in voltage

Sag: Sudden reduction in voltage Surge: High Voltage for long time Brownout: prolonged low voltage

Transient: Power Noise

Trusted Recovery: Assurance that system is as secure as it was before disaster.

Manual Recovery: Manual intervention is required

Automated recovery: Systems which performs trusted recovery itself.

Automated recovery with undue loss: Similar to automated recovery. Additionally, specific

objects are protected to prevent their loss.

Functional Recovery: Automatic recovery of a specific function. Or the system will be able to

roll back to secure state

Fail Secure: After failure, system secures itself. (Blue screen of death)--- where security is im-

portant

Fail Open: System will grant access to all after failure--- Where Availability is important

Fail Safe-- Human Safety

Fail Secure-- System safety and doors of server room

Recovery Strategy: Actual Cash Value (ACV) = compensation on the market value on the day of loss (minus) Depreciated value since the time of purchase.

Actual Loss: Loss of data

Potential Loss: Loss of opportunity & future business.

Best Practice: Try to restore 50% of highest priority systems and then move on to lower priority units to achieve minimum operating capacity.

Crisis Management: Continuous training. Should know how to handle situation at the time of emergency.

Emergency Communication: Should be prepared with alternate communication links.

### Off sites

- 1. Cold Site: Low in cost. No actual systems, just the basic infrastructure e.g. building, air conditioning etc. takes weeks to activate.
- 2. Hot Sites: Most expensive. Very quickly available (within hours). Same level of protection as primary sites. People just needs to be moved along with data restoration is required.
- 3. Warm site: Available within 12 hours. Transportation of backup media is required.
- 4. Mobile Sites: Easily relocated units.
- 5. Service Bearers: Company that leases computer time. Owns large server farms and workstations.
- 6. Mutual Assistance Agreement/ Reciprocal Agreement: 2 organizations share computing facilities.

Characteristics: a. Hardware and software compatibility is an issue

- b. Non-enforceable
- c. Cost-effective
- 7. Redundant site: 2 sites running in parallel. Highly expensive. Majorly for organizations with ZERO downtime.

<sup>\*</sup>Exam tip: Always make sure your off site is at an optimum distance so that any disaster should not affect both the sites.

### **Database Recovery:**

- a. Electronic Vaulting---> Transfer data in bulk. Not real time transfers.
- b. Remote Journaling---> Transaction logs are being transferred. Frequent transfers.
- c. Remote Mirroring: Real time data is transferred. Exact data sync is there. Very expensive.

### **Backups:**

Archive Bit: If it has any value, it means archive of the file is due or backup is not yet taken. Once the backup is done, archive bit is reset or made to 0 (zero).

- 1. Full Backup: Complete Back up. Archive bit is set to 0.
- 2. Incremental Back up: Backs up only files which have changed after full backup. Archive bit is set to 0.
- 3. Differential Backup: Backs up everything after last full backup.

_	Mon.	Tues.	Wed.	Thurs.	Fri.
Changed File	Α	В	С	D	E
Full Backup	Α	Α	Α	Α	Α
	В	В	В	В	В
	C	C	C	C	C
	D	D	D	D	D
	E	E	E	E	E
	Α	Α	Α	Α	Α
		В	В	В	В
Differential Backup			C	C	C
SCALE-SCOOL COLOR DE DE DES CARROS - LE				D	D
l.				10,000	E
Incremental Backup	Α	В	C	D	E

<sup>\*</sup>Exam tip: A disaster plan should contain a call tree (list of the people to be contacted) handy. Once the disaster team reaches at site, first task is to assess the situation.

	Full	Incremental	Differential
Backup Time	3	1	2
Restoration Time	2	3	1

- 3 Highest
- 2 Medium
- 1 Lowest

**Software Escrow**: If a vendor who has developed the software goes out of the business, it gives the source code to 3rd Party which can be accessed by the client.

**Recovery Team**: Which moves to the alternate site. Most critical data are moved first. Salvage team: Which moves to the primary site. Least critical data is moved first.

**Recovery**: Bringing back business operation to working state Restoration: Bringing back business facility to workable state.

Exam tip: Disaster Recovery plan should be classified as extremely sensitive document. Should have only one copy.

### **Testing of Disaster Recovery Plan:**

- 1. Read through test: Copies of the DR plan is distributed.
- 2. Structured walkthrough: aka Table Top; scenario is discussed in a room over a table
- 3. Simulation Test: Scenarios are performed and responses are developed.
- 4. Parallel test: Conducted at offsite but primary site is still operational
- 5. Full interruption test: Main site is shut down.

<sup>\*</sup>Exam tip: Back up should be done during low peak time. You should always test the restoration of the backups to avoid last minute surprises.

#### **Incidents and Ethics**

### **Investigation Types**

- 1. Operational: Resolving operational issues. Conduct RCA
- 2. Criminal: Conducted by law enforcement. Murder, kidnapping, terrorism
- a. Evidence: Beyond a reasonable doubt. (Making it concrete for conviction)
- 3. Civil: Legal team (issues inside and outside company), family matter, real estate etc.
- a. Evidence: Preponderance of evidence (convincing enough to justify the claim)
- 4. Regulatory: Violation of administrative law (staying in a country despite of expiration of Visa). It is conducted by regulators.

e-Discovery: Evidence extraction from electronic media. Following are the steps for e-Discovery:

- 1. Information Governance
- 2. Identification
- 3. Preservation---> preserving the evidence is must to avoid any deviation
- 4. Collection---> collection of evidence should be done by the trained professional
- 5. Processing
- 6. Review
- 7. Analysis
- 8. Production--->
- 9. Presentation

### **Evidence**

Admissible: Relevant, material to the case, must be obtained legally

# **Domain 7: Security Operations**

### Types:

- 1. Real Evidence: Which can be brought into court. (murder weapon)
- 2. Documentary: Written evidence (agreements etc.)
- a. Best---> Original copy of document. (copies of the original document are called secondary evidence)
- b. Parol---> Written agreement between parties.
- 3. Testimonial: verbal witness (Gawaah ;-))
- 4. Hearsay: Indirect (Whispers)

Chain of custody: proper chain of evidence collection should be maintained. Who handles evidence at what moment should be properly documented. Any break in COC makes the evidence inadmissible. (Very Important)

<u>Evidence Collection and Forensic Procedure</u> (International Organization on Computer Evidence) IOCE

- 1. Action taken on evidence should not change evidence
- 2. Person should be trained for this purpose
- 3. All activity must be documented, preserved, and reviewed.
- 4. An individual is responsible while evidence is in its possession
- 5. Agency seizing the evidence is responsible for compliance.

### \*Exam tip: Best method is to work on the copy of the evidence

Media Analysis: Involves identification and extraction of information from storage media Network Analysis: Activity took on the network during the incident.

Software Analysis: Looking for logic bombs, back doors etc.

Hardware Analysis: PC, smartphones etc.

Investigation Process: Clearly outline the scope of investigation. Roles, responsibilities and Rule of engagement (Different phases of investigation)

# **Domain 7: Security Operations**

### **Phases:**

- 1. Calling Law enforcement
- 2. Interrogating suspects
- 3. Collecting evidence
- 4. Disrupting access.

\*Exam tip: Never hack back the attacker.

### **Major Attacks**

- 1. Military & Intelligence: Obtain classified data (APT)
- 2. Business Attacks: Corporate espionage
- 3. Financial attacks: Obtain financial gain
- 4. Terrorist attack: Disrupt normal life
- 5. Grudge attack: Personal attack against individual or organization (Employee is the biggest threat)
- 6. Thrill Attack: Attack for fun (script kiddies). Hacktivist (political belief, thrill of hacking)

#### **Common Incidents**

- 1. Scanning: Very common form of incident. It allows us to buy some time for investigation.
- 2. Compromise: Hardest to detect
- 3. Malicious code: Reported by users
- 4. DDoS: Easiest to detect

### **Incident Response (As per NIST)**

- 1. Detection and Identification
- 2. Response and Report
  - a. Isolation & Containment
  - b. Evidence Gather
- 3. Recover & Remediate
  - a. Restoration
  - b. Lesson Learned

# **Domain 7: Security Operations**

Interview: Gather information to assist with investigation

Interrogate: Question the suspect

### Gather Evidence:

- 1. Search warrant
- 2. Surrender
- 3. Subpoena

\*Exam tip: All evidence must be secured. Remote login to preserve any evidence. Incidents should be properly reported and documented.

Ethics (Personal Conduct): These rules are not laws. Minimum standards for personal behavior.

ISC2 code of Ethics: (Very Important)

Preamble: Safety. Welfare of society common good

#### Cannons:

- 1. Social Responsibility
- 2. Maintain Integrity (Act Honestly)
- 3. Protect organization you are working for
- 4. Advance and protect profession (Don't share exam questions)

Ethics & Internet: Internet Advisory Board (IAB) RFC 1087

- 1. Unauthorized access
- 2. Disrupts the internet
- 3. Wastes resources
- 4. Destroys integrity
- 5. Compromise privacy

Security should be considered at every phase of system development.

0,1 : Machine Language (Low Level)

C, C++: High level Language (Programming)

1st Gen: All Machine Language
2nd Gen: All Assembly Language
3rd Gen: All Compiled Language
4th Gen: Natural Language like SQL

5th Gen: Allows programmer to create own visual interface

#### **OBJECT ORIENTED PROGRAMMING:**

Object: Accounts, Account holder, employee

Method: Actions on Object (Add Fund)

**Sub Class**: Saving account, Current account **Behavior**: Result exhibited by an Object

Class: Collection of common methods from a set of Object

**Polymorphism**: Object that responds with different behavior to same message

**Cohesion**: Strength of relationship between methods of same class (HIGH)

**Coupling:** Interaction between Objects (LOW)

**Assurance**: Degree of confidence that security control mechanism built in the system will work

effectively throughout the life cycle (TCB)

**Fail Secure**: Disaster happen, System secure itself (Confidentiality Important) **Fail Open**: Disaster happen, access is allowed to system (Availability Important)

#### SYSTEM DEVELOPMENT LIFECYCLE (SDLC)

- 1. Conceptual Definition: High level statement agreed by all stake holders
- 2. Functional Requirement: Specific functionalities are used and how parts will inter operate
- 3. Control Specification Development: Security in the system is designed (Access Control, ensuring CIA)

- 4. Design Review: How various parts of system will inter operate (Architecture)
- 5. Code Review: Once the code is written, peer review should happen with different individuals.
- 6. UAT: End users tests if the product meets the given requirement.
- 7. Maintenance and Change Management: Any further change in the system should go through change management process.

#### SOFTWARE DEVELOPMENT LIFECYCLE

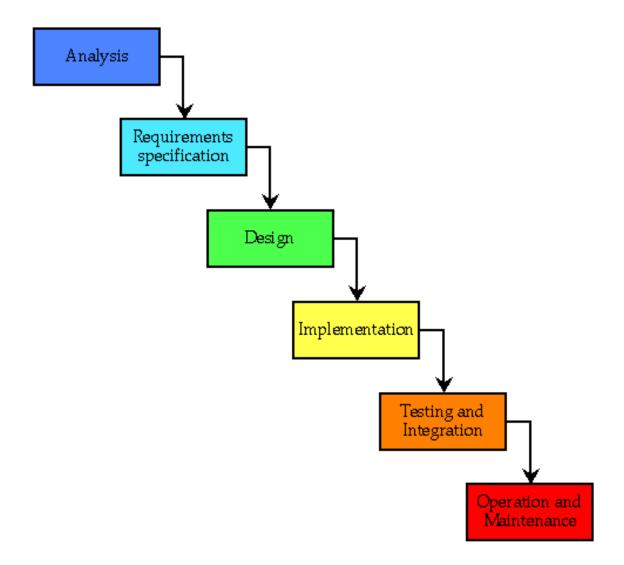
- 1. **Requirement Gathering**: Functional requirements are gathered. Security and Privacy risk assessments are performed.
- 2. **Design**: Various components of application are defined which will be used. Attack surface Analysis and Threat Modelling is performed in this phase.
- 3. **Develop**: Codes are written and a peer review is done.
- 4. **Test**: Various testing and validation are performed. Unit (done by developers), integration (combining the modules), regression (when code is tested after changes have been performed) and UAT (performed by end users to test the functionality).
- 5. **Operation** and Maintenance: Once the code is deployed, production support is given and further changes are done through change management process.

### **LIFE CYCLE MODELS:**

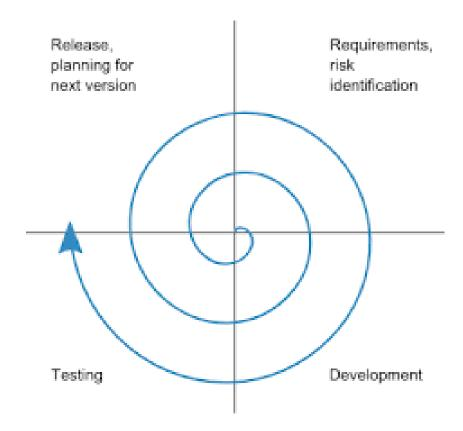
1. Waterfall: 7 Stages. Also called Feedback Loop. Allow one step back.

Verification – Evaluates against specification

Validation – Evaluates if the product meets the real world requirements.



2. Spiral Model: Prototype is created, tested, and then re-created. Matures as it gets feedback by end user.



Agile: Very popular, scalable, flexible
 Business developers work together.
 Customer satisfaction is topmost priority.
 Scrum, AUP, XP, DSDM

### S/W CMM (IRDMO)

Initial: Disorganized, no process

**Repeatable**: Life cycle management process is introduced, Repeatable results. S/W project planning, tracking, Quality Assurance etc.

**Defined**: S/W developers operates with formal procedure. More organized.

**Managed**: Detailed understanding of development. Quantitative process & Quality Management.

**Optimized**: Sophisticated S/W development process is there. Feedback oriented. Change Management.

#### **IDEAL MODELS**

**Initiating**: Business reason for the change is defined.

Diagnosing: Analyze current state of organization

Establishing: Takes general recommendation from diagnosing phase

**Acting**: Develops solution, test and refine them.

**Learning**: Must continue to improve

**GANTT CHART**: Project scheduling is done

**PERT CHART** (Project Evaluation Review Technique): Size of the product and standard deviation of Risk assessment is calculated.

#### **CHANGE & CONFIGURATION MANAGEMENT:**

- (1) Request Control: Users request modification
- (2) Change Control: Developers create code, testing happens & sent for manager's approval
- (3) Release Control: Once UAT is complete & manager has approved, code is deployed

CONFIGURATION IDENTIFICATION: Document the configuration of covered software.

CONFIGURATION CONTROL: Ensures changes are done as per change management

CONFIGURATION STATUS ACCOUNTING: Keeps track of all authorized changes

CONFIGURATION AUDIT: Ensures no unauthorized changes have taken place

**DEVOPS APPROACH**: Combines development, operations & quality assurance Based on Agile, deploy codes several times a day.

**APPLICATION PROGRAMMING INTERFACE** (API) : Social media API. Post Status, Follow user, like Post.

Web Service interacts with other web services.

Developers should protect API Keys (similar to password)

### **SOFTWARE TESTING**

White Box: Have full access to code & system. AKA Crystal Box

Black Box: No access to code & system Grey Box: Partial knowledge of code

Static Testing: Code Review (Buffer Overflow)

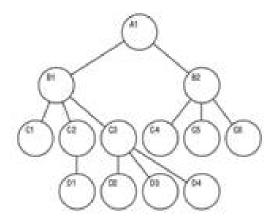
Dynamic Testing: Testing on runtime (XSS, SQL Injection)

CODE REPOSITORIES: Place to keep code, make sure it is protected SERVICE LEVEL AGREEMENT (SLA): Whenever an agreed service is not provided, financial & contractual remedies are invoked

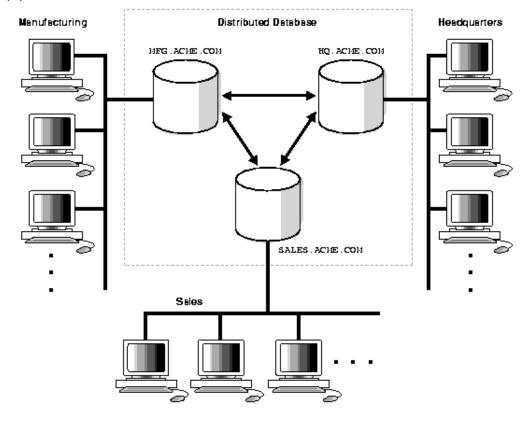
SAAS: Most of the responsibility is with service providers.

### DATABASES (DBMS or RDBMS)

(1) Hierarchical: One to Many



(2) Distributed: Data stored in more than one databases



(3) Relational: 2D (Rows & Column)

 ${\sf Row-Tuple}\ , {\sf Cardinality}$ 

Column - Attribute, Degree

PRIMARY KEY: Value which can be used to uniquely identify a record in table

**CANDIDATE KEY**: Uniquely identify any record in table

FOREIGN KEY: Referential Integrity. Enforce relationships between two tables

Table1

Company ID	Name	City	Sale Representative
1	ABC	Delhi	26
2	DEF	Mumbai	30
3	GHI	Hyderabad	08

1

Table2

Sale Representative	Name	Age	Profession
26	Radhika	30	Marketing
30	Beast	28	Sales
08	Kyra	21	HR

Candidate Key
Primary Key
Foreign Key

**NORMALIZATION**: Making Data Base into normal forms

1st Normal Form

2nd Normal Form

3rd Normal Form

Reduce redundancy, housekeeping activity

Before DB become 2nd Normal Form, it has to be compliant with 1st Normal Form (cumulative)

#### **DATABASE TRANSACTION**

Committed: Once a transaction is successfully completed

Rollback: If a transaction fails, must be rolled back to previous state.

### **ACID**

**Atomic**: All or nothing. Either every transaction is completed or nothing.

Consistency: Transaction should be consistent to database rules

**Isolation**: Should not affect other transactions

**Durability**: Once its committed, it should be preserved

**Database Contamination**: Mixing data with different classification

**Database Views**: Way to restrict access to database. Classified information

Concurrency: Preventive mechanism. Protects integrity & availability. Uses lock & unlock fea-

ture.

Cell Suppression: Way of hiding a cell

**Polyinstantiation**: Two or more rows in same relational table have identical primary keys. De-

fense against Inference attack.

**Perturbation** (Noise): Meaningless data to protect confidentiality

**ODBC**: Dictates how application communicate with databases. Act as proxy.

**Expert Systems**: Knowledge Base + Inference Engines

Knowledge Base: If/Else, Set of rules

Inference Engine: Judgement of previous experience. Useful in Emergency Solution. Doesn't

effect emotion.

\*Exam tip: Expert Systems are as good as the data in the Knowledge Base.

**NEURAL NETWORK**: Chain of computational units used to imitate human brain.

Benefits – Linearity, I/O Adaptivity & mapping

Voice recognition, weather prediction

Delta rule, Learning rule

**DECISION SUPPORT SYSTEM** (DSS): Knowledge base application that analyses business data & present in a way to make business decision easier.

N IDES: Next Generation Intrusion Detection Expert System

#### **MALICIOUS CODES:**

### Virus:

- Propagation Technique
- Destruction

### **PROPAGATION TECHNIQUES:**

- (1) Master Boot Record Virus (MBR): Affects boot sector
- (2) File Infection: Replaces original file with corrupted
- (3) Macro Virus: Easy to write(VBA), very lethal Ex. I Love you
- (4) Service Injection: Injecting into trusted runtime process.

### **ANTIVIRUS**: Signature Based

- (1) Disinfect
- (2) Quarantine
- (3) Delete

**Tripwire**: Integrity check (Defacement attacks)

#### **VIRUS TECHNOLOGIES:**

- (1) Multipartite Viruses: More than one propagation technique
- (2) Stealth Viruses: Hide themselves from getting detected
- (3) Polymorphic Viruses: Modify their own code as they travel from system to system
- (4) Encrypted Viruses: Use cryptographic techniques

Short segment code – decryption routine

- (5) Hoax: Circulating misleading information.
- (6) Logic Bomb: Triggers on a logic (time based or event based)
- (7) Trojan Horse: S/W that appears legitimate but carries malicious payload
- (8) Ransomware: Encrypts documents & asks for ransom to decrypt it

WORMS: Spread without human intervention

### (1) Code red:

Step1- Select IP range to target

Step2- Deface web pages

Step3- Places logic bomb

(Specially on Microsoft IIS)

### (2) Robert Tappan Morris (RTM):

- Send email
- Password attack
- Finger vulnerability
- Trust relationship

### (3) Stuxnet

- Zero day
- Windows service
- Spread through USB
- Causes physical damage. Targets siemens products

**(4) Spyware & Adware**: Spyware monitors your actions and transmits important details to a remote system that spies on your activity. Adware uses a variety of techniques to display advertisements on infected computers.

### **COUNTER MEASURE**

(1) Client System: Updated antivirus

(2) Server System: Updated antivirus

(3) Content Filters: Should be able to read SMTP traffic (mails)

Tripwire: Integrity check

Sandbox: Isolates java application ActiveX: Uses digital signature

Whitelisting of apps used in organization

#### **PASSWORD ATTACK**

- Password guessing
- Dictionary attacks
- Social Engineering

Counter Measure: Training & Awareness UNIX: Password shadowing / etc / shadow

#### **APPLICATION ATTACKS:**

- Buffer Overflow (Bound Check)
- Time of Check to Time of Use
- Back door
- Rootkit and Escalation of Privilege

#### **WEB APPLICATION SECURITY**

- XSS (Persistent, Non-persistent, DOM based) {Input Validation}
- SQL Injection (Input Validation, Limit Access Privileges, use stored procedures)

#### **RECONNAISSANCE ATTACKS**

- IP Probes
- Port Scans (Nmap)
- Vulnerability Scan (Nessus)
- Dumpster Diving

### MASQUARADING ATTACK

- IP Spoofing
- Session High jacking

### **Copyright Credits**

Digital Signature: https://medium.com/@meruja/digital-signature-generation-75cc63b7e1b4

Access Control Matrix: https://prosuncsedu.wordpress.com/2014/08/21/comparing-object-centric-access-control-mechanisms-acl-capability-list-attribute-based-access-control/

Protection Ring Model: https://asmed.com/cissp-security-mechanisms/

Process state: http://www.hexainclude.com/process-state-diagram-and-pcb/

OSI Model: https://community.arubanetworks.com/t5/Mobility-Hero-Tutorials/OSI-Layers/ta-p/178558

Topology: https://www.ianswer4u.com/

TCP/IP Model: https://clinetworking.wordpress.com/2018/06/09/1-1-compare-and-contrast-osi-and-tcp-ip-models/

NAT: https://en.wikibooks.org/wiki/A-level\_Computing/AQA/Paper\_2/Fundamentals\_of\_communication\_and\_networking/Network\_Address\_Translation\_(NAT)

VPN: https://netbeez.net/blog/monitoring-vpn-connections/

CER: https://pen-testing.sans.org/blog/2015/10/08/whats-the-deal-with-mobile-device-pass-codes-biometrics-part-1-of-2

Kerberos: https://www.infotechno.net/kerberos

SDN: http://www.thetech.in/2012/12/sdn-architecture.html

Cloud Responsibilities: http://www.bigdatapump.com/blogs/2016/4/4/cloud-services-trend-in-2016

### Copyright Credits (Continued)

MTBF: https://blog.fosketts.net/2011/07/06/defining-failure-mttr-mttf-mtbf/

SYN flood attack: https://www.cloudflare.com/learning/ddos/syn-flood-ddos-attack/

Smurf Attack: https://www.thesecuritybuddy.com/dos-ddos-prevention/what-is-smurf-attack/

Tear Drop: https://www.researchgate.net/figure/An-example-of-Teardrop-attack-packets\_fig7\_271497120

Land Attack: https://docstore.mik.ua/orelly/networking\_2ndEd/fire/ch04\_08.htm

Cybrary.it

Back up methods: https://www.electronicdiscoveryblog.com/data-backup-systems/

Waterfall Model: http://fseassignments.blogspot.com/2011/06/waterfall-model.html

Spiral Model: https://mixmastamyk.bitbucket.io/pro\_soft\_dev/models.html

Hierarchical Database: https://mariadb.com/kb/en/library/understanding-the-hierarchical-database-model/

Distributed Database: https://docs.oracle.com/cd/B10501\_01/server.920/a96521/ds\_concepts.htm

CISSP Official Study Guide - Sybex 8th Edition

CISSP All In One -Exam Guide 8th edition