

Time Series Analysis With CryptoCurrency

Analysis of Crypto Currency

Overall Analysis



Current Price

67.57K

Maximum Open

67.55K

Maximum High

68.79K

Maximum Low

66.38K

Analysis of Cryptocurrency

Date

17-09-2014



26-06-2022



Symbol

BTC-USD



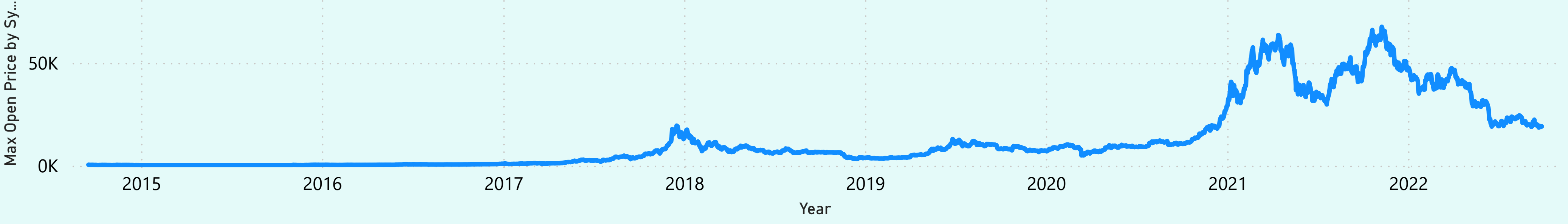
latestlow, Max of high and Max of close by Year, Quarter, Month, Day and Symbol

Symbol ● BTC-USD



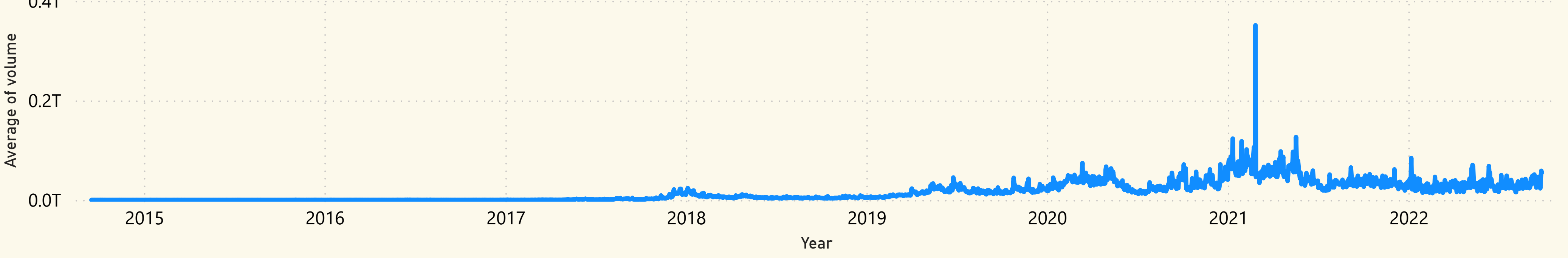
Max Open price by Symbol

Symbol ● BTC-USD



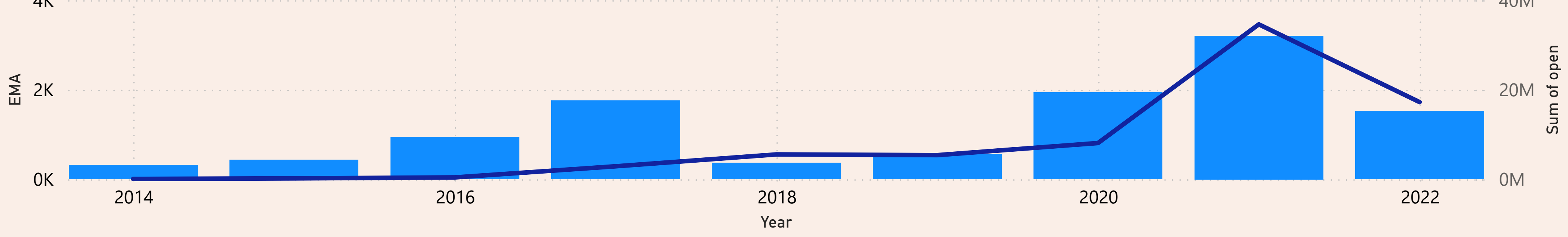
Average of volume

Symbol ● BTC-USD



EMA and Sum of open by Year

● EMA ● Sum of open



Symbol

■ Select all

■ BTC-USD

□ DGB-USD

□ DOGE-USD

□ EURS-USD

□ FIRO-USD

□ FORTH-USD

□ IDEX-USD

□ KMD-USD

□ SERO-USD

□ TRX-USD

□ UPP-USD

□ USDT-USD

□ VERI-USD

□ WEMIX-USD

□ ZEN-USD