



SUMMARY

OVERVIEW

DETAILS

grade

A	B	C
D	E	F
G		

purpose

car
credit card
Debt consolidation
educational
home improvement
house
major purchase
medical

BANK LOAN PORTFOLIO | SUMMARY

Total Loan Applications

38.6K

MTD

4.3K

MoD

6.9%

Total Funded Amount

\$435.8M

MTD

\$54.0M

MoD

13.0%

Total Amount Recieved

\$473.1M

MTD

\$58.1M

MoD

15.8%

Avg Interest Rate

12.05%

MTD

12.36%

MoD

3.5%

Avg DTI

13.33%

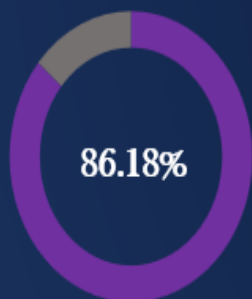
MTD

13.67%

MoD

2.7%

GOOD LOAN ISSUED



Good Loan Applications

33.2K

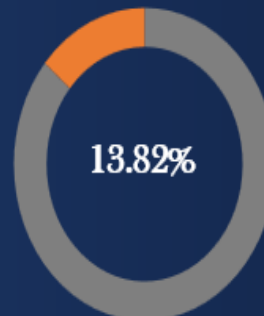
Good Loan Funded Amount

\$370.2M

Good Loan Amount Recieved

\$435.8M

BAD LOAN ISSUED



Bad Loan Applications

5.3K

Bad Loan Funded Amount

\$65.5M

Bad Loan Amount Recieved

\$37.3M

Loan Applications

Fully Paid 32.1K

Charged Off 5.3K

Current 1.1K

Funded Amount

Fully Paid \$351.4M

Charged Off \$65.5M

Current \$18.9M

Amount Received

Fully Paid \$411.6M

Charged Off \$37.3M

Current \$24.2M

Interest Rate

Fully Paid 11.64%

Charged Off 13.88%

Current 15.10%

Average DTI

Fully Paid 13.17%

Charged Off 14.00%

Current 14.72%



SUMMARY

OVERVIEW

DETAILS

grade

A	B	C
D	E	F
G		

purpose

car
credit card
Debt consolidation
educational
home improvement
house
major purchase
medical

BANK LOAN PORTFOLIO | OVERVIEW

Total Loan Applications

38.6K

MTD

4.3K

MoD

6.9%

Total Funded Amount

\$435.8M

MTD

\$54.0M

MoD

13.0%

Total Amount Received

\$473.1M

MTD

\$58.1M

MoD

15.8%

Avg Interest Rate

12.05%

MTD

12.36%

MoD

3.5%

Avg DTI

13.33%

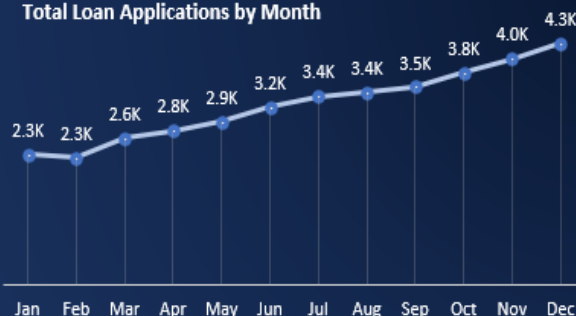
MTD

13.67%

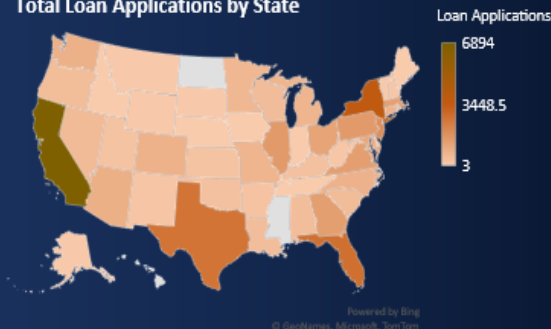
MoD

2.7%

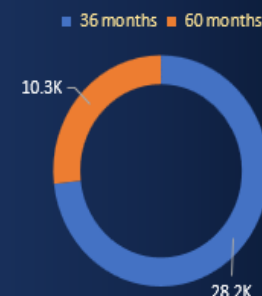
Total Loan Applications by Month



Total Loan Applications by State



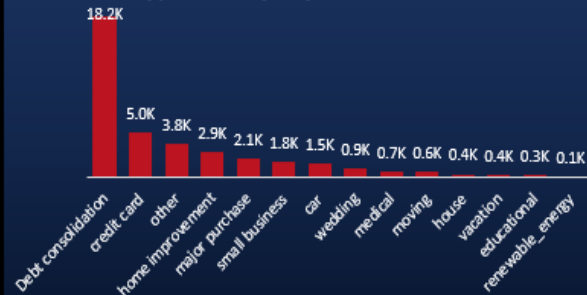
Total Loan Applications by Term



Total Loan Applications by Emp Length



Total Loan Applications by Purpose



Total Loan Application by Home Ownership

