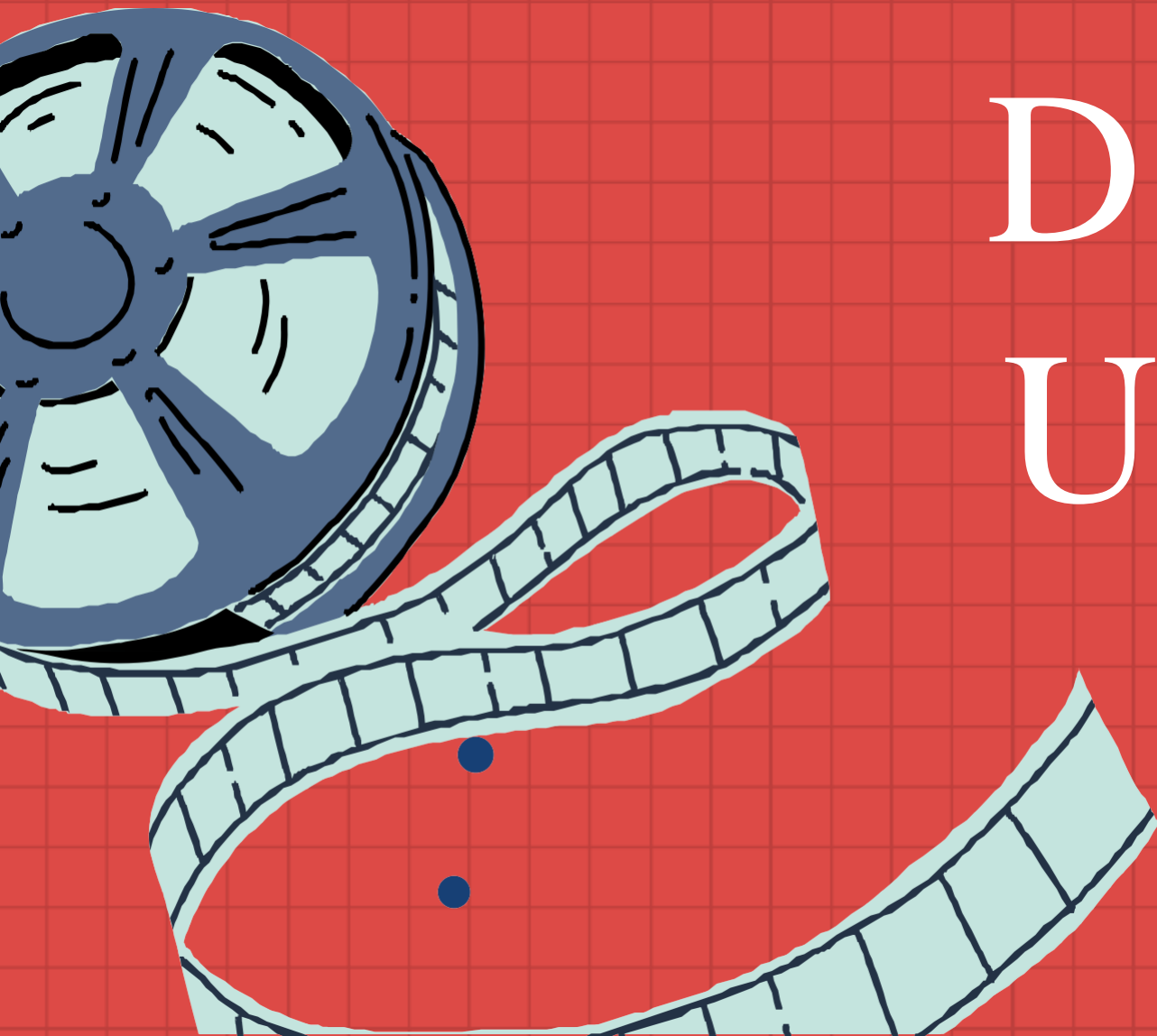


Movies Director Data Analysis Using Python





By – Amar Hadke



www.linkedin.com/in/amarhadke





Objective of the Project

1

"Identify the top-grossing and top-rated movies."

2

"Explore trends in directors' contributions."

3

Analyze gender representation among directors."

Dataset of movies

Analysis project on movies and directors.ipynb

File Edit View Insert Runtime Tools Help

+ Code + Text

✓ [1] import pandas as pd

[4] movies = pd.read_csv('movies.csv')
movies # Replace with your movies file path
directors = pd.read_csv('directors.csv') # Replace with your directors file path

✓

RAM

Disk

◆ Gemini

⋮

🔍

{x}

🔑

📁

↔

<>

☰

📄

	Unnamed: 0	id	budget	popularity	revenue	title	vote_average	vote_count	director_id	year	month	day
0	0	43597	237000000	150	2787965087	Avatar	7.2	11800	4762	2009	Dec	Thursday
1	1	43598	300000000	139	961000000	Pirates of the Caribbean: At World's End	6.9	4500	4763	2007	May	Saturday
2	2	43599	245000000	107	880674609	Spectre	6.3	4466	4764	2015	Oct	Monday
3	3	43600	250000000	112	1084939099	The Dark Knight Rises	7.6	9106	4765	2012	Jul	Monday
4	5	43602	258000000	115	890871626	Spider-Man 3	5.9	3576	4767	2007	May	Tuesday
...
1460	4736	48363	0	3	321952	The Last Waltz	7.9	64	4809	1978	May	Monday
1461	4743	48370	27000	19	3151130	Clerks	7.4	755	5369	1994	Sep	Tuesday
1462	4748	48375	0	7	0	Rampage	6.0	131	5148	2009	Aug	Friday
1463	4749	48376	0	3	0	Slacker	6.4	77	5535	1990	Jul	Friday
1464	4768	48395	220000	14	2040920	El Mariachi	6.6	238	5097	1992	Sep	Friday

1465 rows × 12 columns



Dataset of Directors

File Edit View Insert Runtime Tools Help All changes saved

+ Code + Text

✓ 0s

▶

directors = pd.read_csv('directors.csv') # Replace with your directors file path

directors

↕

Unnamed: 0 director_name id gender

0

0

James Cameron

4762

Male

1

1

Gore Verbinski

4763

Male

2

2

Sam Mendes

4764

Male

3

3

Christopher Nolan

4765

Male

4

4

Andrew Stanton

4766

Male

...

...

...

...

...

2344

2344

Shane Carruth

7106

Male

2345

2345

Neill Dela Llana

7107

NaN

2346

2346

Scott Smith

7108

NaN

2347

2347

Daniel Hsia

7109

Male

2348

2348

Brian Herzlinger

7110

Male

2349 rows × 4 columns

✓ 0s

[8] # Merge datasets on director_id and id

merged_data = pd.merge(movies, directors, left_on='director_id', right_on='id', how='inner')

merged_data

✓ Connected to Python 3 Google Compute Engine backend

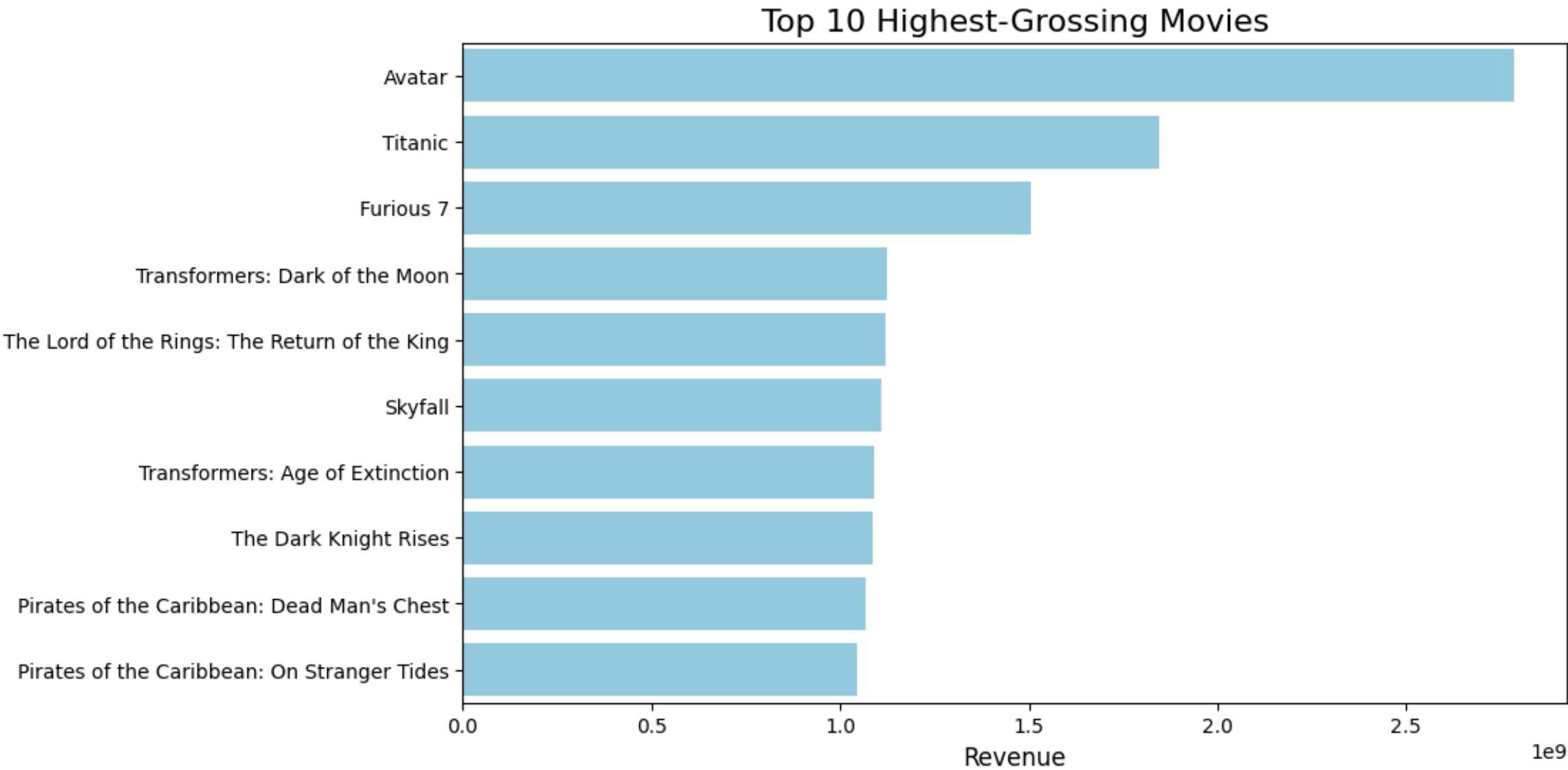
✕



Top-Grossing Movies

```
# Top 10 highest-grossing movies
top_grossing_movies = merged_data.nlargest(10, 'revenue')[['title', 'revenue']]
top_grossing_movies
```

	title	revenue
0	Avatar	2787965087
19	Titanic	1845034188
30	Furious 7	1506249360
36	Transformers: Dark of the Moon	1123746996
199	The Lord of the Rings: The Return of the King	1118888979
21	Skyfall	1108561013
26	Transformers: Age of Extinction	1091405097
3	The Dark Knight Rises	1084939099
8	Pirates of the Caribbean: Dead Man's Chest	1065659812
12	Pirates of the Caribbean: On Stranger Tides	1045713802



"Gender Distribution Among Directors"

[+ Code](#)[+ Text](#)

```
[13] # Gender-based analysis
gender_analysis = merged_data.groupby('gender').agg({
    'title': 'count',
    'revenue': 'mean',
    'vote_average': 'mean'
}).rename(columns={'title': 'movie_count'})
gender_analysis
```



	movie_count	revenue	vote_average
gender			
Female	32	1.384982e+08	6.262500
Male	1309	1.480160e+08	6.381742

"Top-Rated Movies"

```
topRated_movies.to_csv('topRated_movies.csv', index=False)
topRated_movies
```

	title	vote_average
383	Fight Club	8.3
901	Schindler's List	8.3
1284	Pulp Fiction	8.3
45	The Dark Knight	8.2
459	Forrest Gump	8.2
917	GoodFellas	8.2
58	Interstellar	8.1
59	Inception	8.1
199	The Lord of the Rings: The Return of the King	8.1
785	Se7en	8.1

Most Popular Directors

```
# Most popular directors
popular_directors = merged_data.groupby('director_name')['popularity'].mean().nlargest(10)
popular_directors
```

director_name	popularity
Christopher Nolan	185.000000
Francis Lawrence	99.000000
Gore Verbinski	95.428571
Peter Jackson	87.444444
George Miller	86.428571
James Cameron	79.142857
David Fincher	75.500000
Quentin Tarantino	72.250000
Zack Snyder	71.857143
Guillermo del Toro	63.600000


dtype: float64

Movies with highest vote average


```
[10] # Movies with highest vote average
topRated_movies = merged_data.nlargest(10, 'vote_average')[['title', 'vote_average']]
topRated_movies
```



	title	vote_average
383	Fight Club	8.3
901	Schindler's List	8.3
1284	Pulp Fiction	8.3
45	The Dark Knight	8.2
459	Forrest Gump	8.2
917	GoodFellas	8.2
58	Interstellar	8.1
59	Inception	8.1
199	The Lord of the Rings: The Return of the King	8.1
785	Se7en	8.1



Thank you!



By – Amar Hadke



www.linkedin.com/in/amarhadke

