

# Credit Card Transaction Report

Revenue

55M

Transaction  
Amount

45M

Interest

8M

Transaction  
Count

656K

Silver

Blue

Gold

Platinum

week\_start\_d...

All

Q3

Q1

Q2

Q4

Low

Medium

High

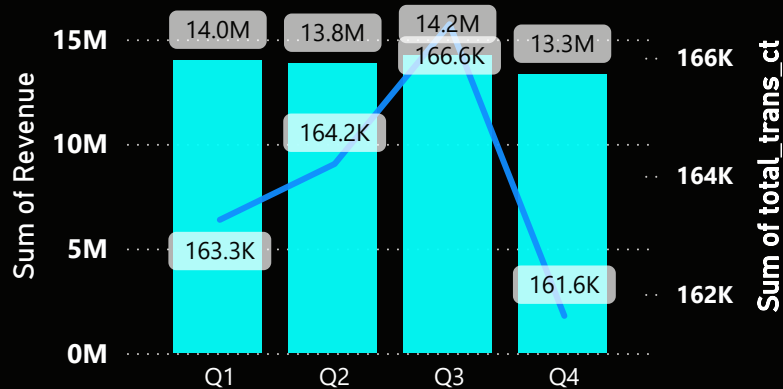
M

F


card_category	Sum of Revenue	Sum of total_trans_amt	Sum of interest_earned
Blue	46139398	36957875	6495888
Gold	2454072	2024078	373784
Platinum	1135608	953314	161629
Silver	5586332	4586746	812081
Total	55315410	44522013	7843382

QTR Revenue and Total Transaction Count


Sum of Revenue Sum of total\_trans\_ct



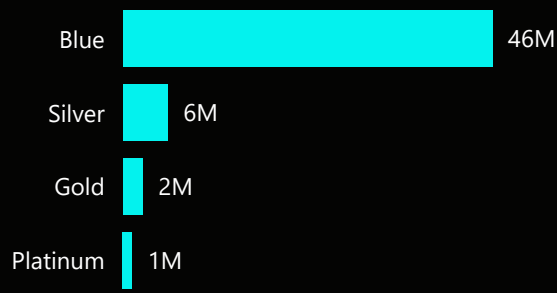
Revenue by Expenditure Type



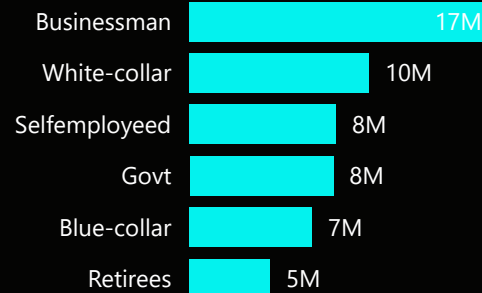
Revenue by Education level



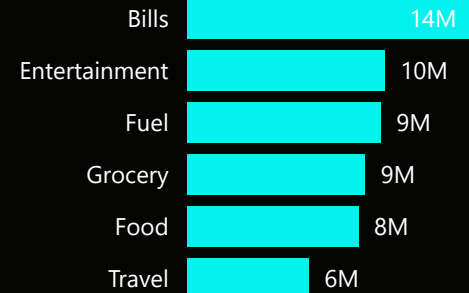
Revenue by Card Category



Revenue by Job



Revenue by Expenditure Type



# Credit Card Transaction Report

M  
30M

F  
25M

Q2

Q3

Q1

Q4

Income  
576M

CSS  
3.19

Silver

Blue

Gold

Platinum

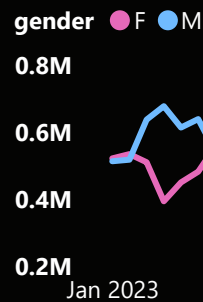
Swipe

Online

Chip

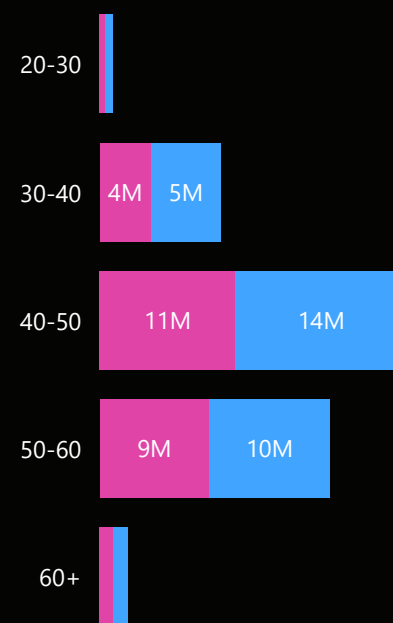
customer_job	Sum of Revenue	Sum of interest_earned	Sum of income
Blue-collar	6904279	952801	72262158
Businessman	17387832	2539390	186959919
Govt	8111701	1160016	88773989
Retirees	4535184	630359	48675030
Selfemployed	8261758	1119742	75313288
White-collar	10114656	1441074	103930055
Total	55315410	7843382	575914439

## Revenue by Week



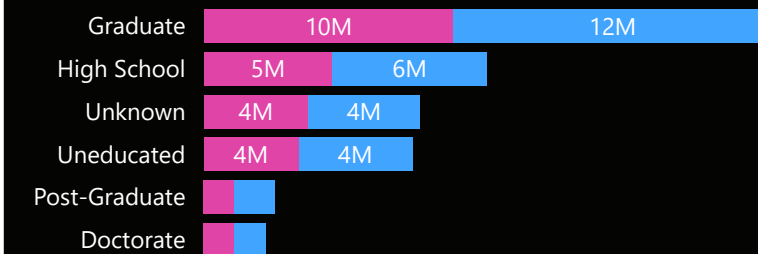
## Revenue by Age Group

● F ● M



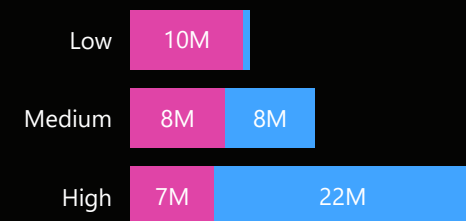
## Revenue by Education level

● F ● M



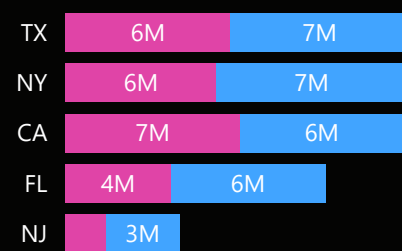
## Revenue by Income Group

● F ● M



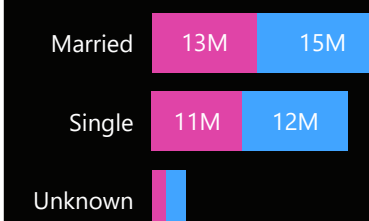
## Top 5 States by Revenue

● F ● M



## Revenue by Marital Status

● F ● M



## Revenue by Dependent

● F ● M

