
















Kitchen Type : L shaped Kitchen

Rs. 1.696 million  
(Standard HPL)

FRONT FINISHES

												
Basalt Grey NEO	Cashmere NEO	White NEO	Magnolia NEO	Basalt Grey UNO	Cashmere UNO	White UNO	Magnolia UNO	Orient Red UNO	Light Grey UNO	Pearl Grey UNO	Taupe UNO	Golden Yellow UNO

WORKTOP FINISHES

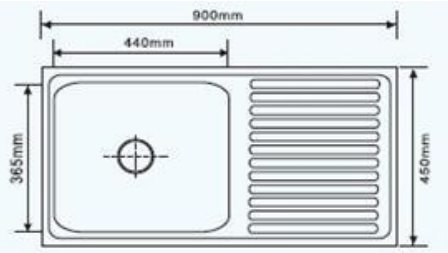
HPL

									
Core Oak	Dark Concrete	Dark Vesuv	Light Vesuv	Light Accacia Effect	Mountain Spruce Effect	Black Marble	Natural Oak Rough Cut	Metallo	Silk Grey Oak Effect

HANDLES

		
Code: 348 Height: 27 mm	Code: 430 Height: 30 mm	Code: 495 Height: 25 mm

RECOMMENDED SINK SIZE



WORKTOP FINISHES - QUARTZ

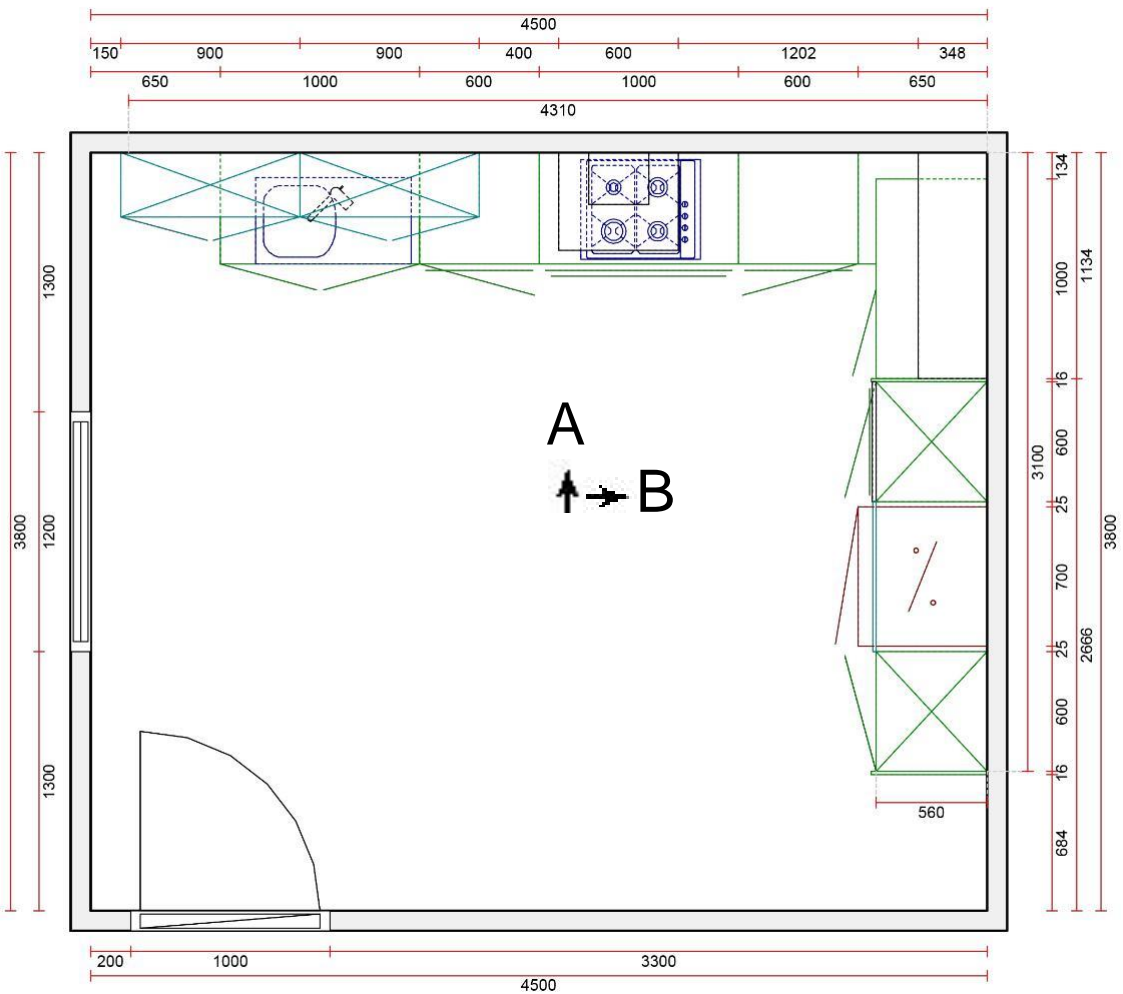
QJ 102	QJ 103	QJ 104
QJ 113	QJ 108	

Rs. 000,000/-  
(By arrangement at  
additional charge)

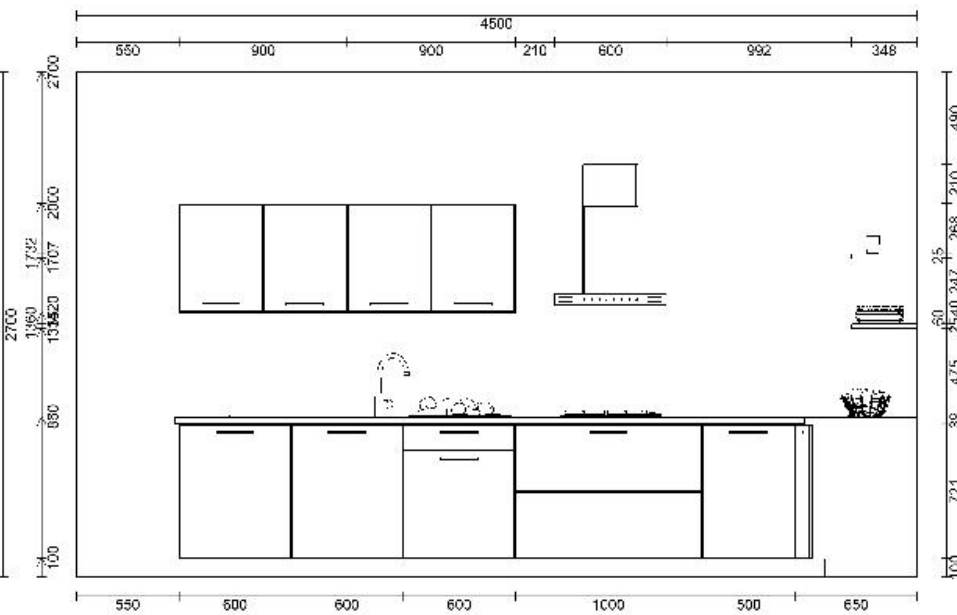
# Pearl Space Requirement



PLAN



ELEVATION A



ELEVATION B

