

Game Theory and Vaccination

Seminar: Epidemics, Infodemics and Mobility

Julia Plaumann, Sima Hashemi, Nuttakrit Onuthai, Marie Tersteegen

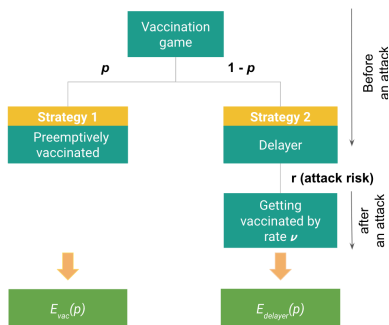
Group 1

18.07.2022

Vaccination Game

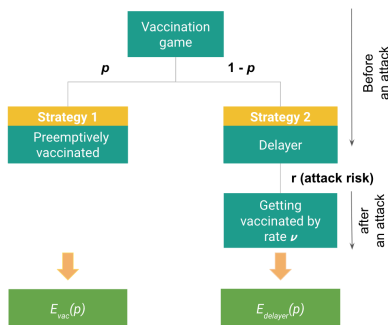
Group interest versus self-interest in smallpox vaccination policy

Chris T. Bauch and Alison P. Galvani and David J. D. Earn , 2003



Group interest versus self-interest in smallpox vaccination policy

Chris T. Bauch and Alison P. Galvani and David J. D. Earn , 2003



- Individual Equilibrium ($p = p_{ind}$):

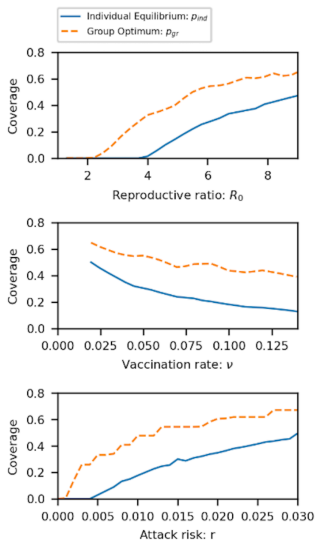
$$E_{vac}(p_{ind}) = E_{delayer}(p_{ind})$$

- Group optimum ($p = p_{gr}$):

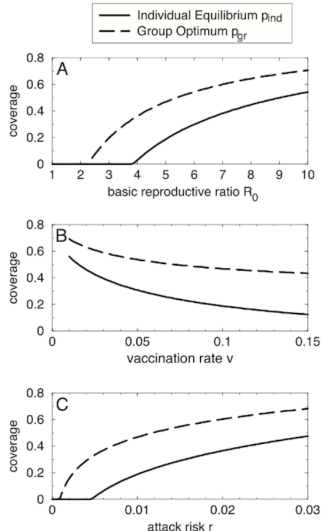
$$C(p) = -pE_{vac}(p) - (1 - p)E_{delayer}(p)$$

$$\left. \frac{dC(p)}{dp} \right|_{p=p_{gr}} = 0$$

Recreation the paper's plots



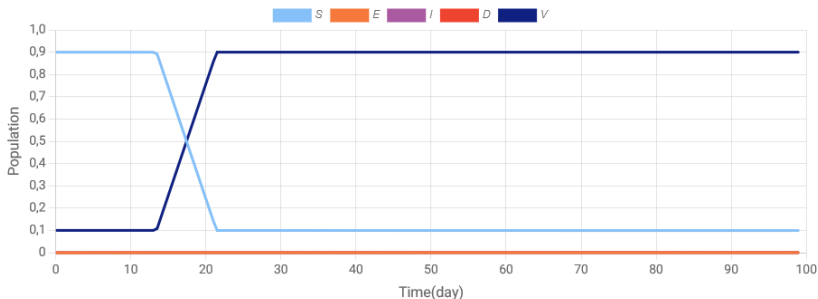
a) Our results



b) Paper's results

The SEIDV Model

- S: susceptible
- E: infected but not yet infectious
- I: infectious
- D: removed (dead/immune) due to smallpox
- V: removed (dead/immune) due to vaccination



Website with SEIDV model



The SEIDV Epidemic Model

The SEIDV model is a compartmental epidemic model in which compartments reflect infection status and the rate of emergence of new cases is proportional to the product of the densities of susceptible and infectious individuals. It tracks the time evolution of the densities of individuals who are **susceptible (S)**, **infected but not yet infectious (E)**, **infectious (I)**, **removed (dead/immune) due to smallpox infection (D)**, and **removed (dead/immune) due to vaccination (V)**.

Basic reproductive ratio (R_0): 5.00

Mean latent period (α): 11

Mean infectious period (γ): 3

Vaccinator response time (t_{res}): 14

Vaccination rate (ω): 0.1

Probability of death from vaccine (d_v): 0.000001

Probability of death from smallpox (d_s): 0.3

Attack risk (r): 0.01

Attack size (α): 1.72e-5

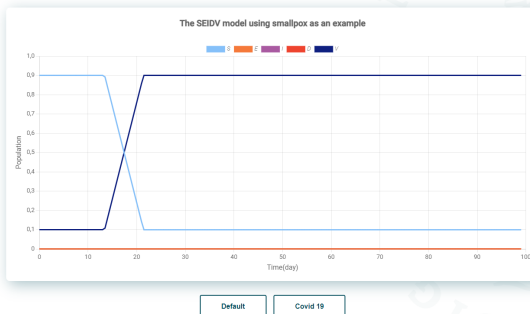


Figure: Link to the website: <https://seidv-model.web.app>

Payoff Functions for Corona Vaccination

Strategy for Vaccination:

$$E_{vac} = -d_v$$

Strategy for no Vaccination:

$$E_{unvac} = -d_{cov} \cdot \frac{(I(T_2, age) - I(T_1, age))}{N(age)}$$

Payoff Functions for Corona Vaccination

Strategy for Vaccination:

$$E_{vac} = -d_v$$

Strategy for no Vaccination:

$$E_{unvac} = -d_{cov} \cdot \frac{(I(T_2, age) - I(T_1, age))}{N(age)}$$

- **How does age affect vaccination decision?**
- Risk of death for Corona is age dependent
 $d_{cov} = d_{cov}(age)$
- Infection fatality rate
 $(d_{cov}(age) = \text{IFR})$

Payoff Functions for Corona Vaccination

Strategy for Vaccination:

$$E_{vac} = -d_v$$

Strategy for no Vaccination:

$$E_{unvac} = -d_{cov} \cdot \frac{(I(T_2, age) - I(T_1, age))}{N(age)}$$

- **How does age affect vaccination decision?**
- Risk of death for Corona is age dependent
 $d_{cov} = d_{cov}(age)$
- Infection fatality rate
($d_{cov}(age) = IFR$)

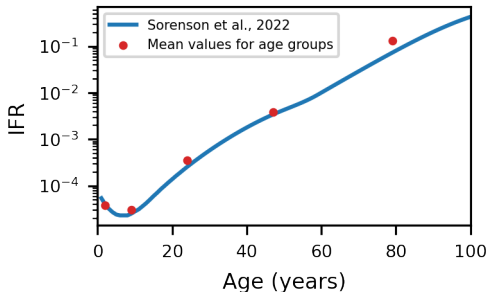


Figure: Infection fatality rate for different ages groups from [Sorensen, Reed JD et al., 2022] and calculated mean for age groups

Calculating critical age for covid vaccination

Strategy for Vaccination:

$$E_{vac} = -d_v$$

Strategy for no Vaccination:

$$E_{unvac} = -d_{cov} \cdot \frac{(I(T_2, age) - I(T_1, age))}{N(age)}$$

- Age groups:
 - 0-4
 - 5-14
 - 15-34
 - 35-59
 - ≥ 60
- critical age: $E_{vac} = E_{unvac}$

Calculating critical age for covid vaccination

Strategy for Vaccination:

$$E_{vac} = -d_v$$

Strategy for no Vaccination:

$$E_{unvac} = -d_{cov} \cdot \frac{(I(T_2, age) - I(T_1, age))}{N(age)}$$

- Age groups:

- 0-4
- 5-14
- 15-34
- 35-59
- ≥ 60

- critical age: $E_{vac} = E_{unvac}$

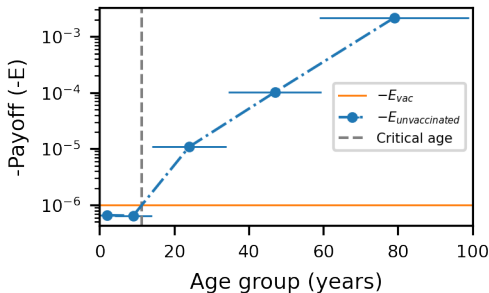
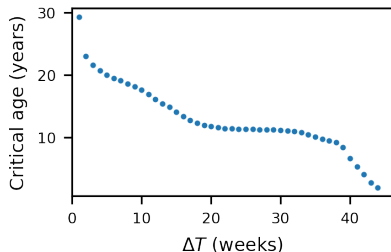


Figure: finding critical age for Covid19 vaccination from T_1 = January 2021 to T_2 = July 2021

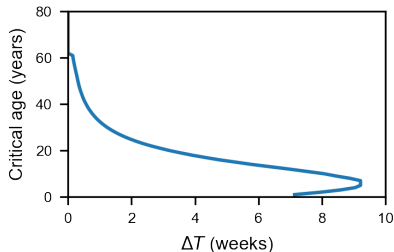
Result: Critical age depends on time period of planning

Critical age:

Probability of dying from vaccination = probability of dying due to Covid-19 during period of time ΔT



(a) Real data¹



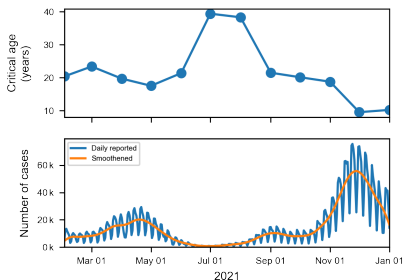
(b) SEIDV prediction

Figure: Critical age $E_{vac} = E_{unvac}$ for Covid19 vaccination as a function of time period of planning, simulated on (a) real data (b) data from the SEIDV prediction with Covid19 data² for T_1

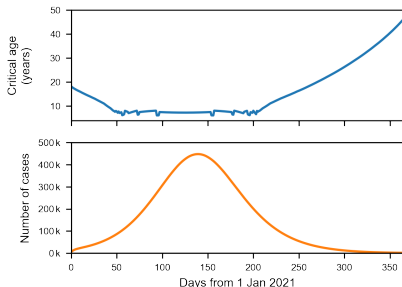
¹ Population size: [Statista Research Department, 21.06.2022] , Covid19: [Kaggle, 01.07.2022] .

Result: Critical age over the course of the pandemic

Fixed the time period $\Delta T = 1$ month



(a) Real data



(b) SEIDV prediction

Figure: Critical age for decision time period $\Delta T = 1$ month over one year (2021) of the pandemic, simulated on (a) real data (b) data from the SEIDV prediction Covid19 data³ for T_1

³[Our World in Data, 2020].

Conclusion

- Time period of decision decreases for the elderly people. They need to get vaccination as soon as possible.
- Low infectious rate extends the range of age not to get vaccination within the fixed period of time.

Conclusion and Outlook

Conclusion

- Time period of decision decreases for the elderly people. They need to get vaccination as soon as possible.
- Low infectious rate extends the range of age not to get vaccination within the fixed period of time.

Limitation

- Not all people can decide rationally.
- SEIDV is not good enough for real pandemic.
- Assumption on vaccination efficiency

Conclusion and Outlook

Conclusion

- Time period of decision decreases for the elderly people. They need to get vaccination as soon as possible.
- Low infectious rate extends the range of age not to get vaccination within the fixed period of time.

Limitation

- Not all people can decide rationally.
- SEIDV is not good enough for real pandemic.
- Assumption on vaccination efficiency

Outlook

- Feedback loop: decision based on game theory also affects the vaccination rate

References



Chris T. Bauch and Alison P. Galvani and David J. D. Earn (2003)
Group interest versus self-interest in smallpox vaccination policy
Proceedings of the National Academy of Sciences 100(18), 10564 – 10567.



Sorensen, Reed JD and Barber, Ryan M and Pigott, David M and Carter, Austin and Spencer, Cory N and Ostroff, Samuel M and Reiner Jr, Robert C and Abbafati, Cristiana and Adolph, Christopher and Allorant, Adrien and others (2022)
Group interest versus self-interest in smallpox vaccination policy
Lancet 399(10334), 1469–1488.



Martin Henze
COVID-19 Tracking Germany
<https://www.kaggle.com/datasets/headsortails/covid19-tracking-germany/metadata>
(01.07.2022)

References



Statista Research Department

Bevölkerung - Zahl der Einwohner in Deutschland nach relevanten Altersgruppen am 31. Dezember 2021

<https://de.statista.com/statistik/daten/studie/1365/umfrage/bevoelkerung-deutschlands-nach-altersgruppen/>
(01.07.2022)



Hannah Ritchie, Edouard Mathieu, Lucas Rods-Guirao, Cameron Appel, Charlie Giattino, Esteban Ortiz-Ospina, Joe Hasell, Bobbie Macdonald, Diana Beltekian and Max Roser (2020)

Coronavirus Pandemic (COVID-19).

Published online at OurWorldInData.org. Retrieved from:
<https://ourworldindata.org/coronavirus> (02.07.2022)