

# Food Concepts Training Report

Comprehensive Training Analytics  
Generated: October 30, 2025

## Executive Summary

Metric	Value
Report Year	2025
Total Trainings	1090
Total Staff (All)	8423
Active Staff	7293
Staff Trained (Active)	841
Stores Trained	313
Pending Trainings	7293

## Training Frequency

Training Title	Times Held	First Date	Last Date
Food Safety	306	2025-02-13	2025-09-30
Occupational Health And Safety	224	2025-02-05	2025-10-23
First Aid	201	2025-02-04	2025-10-15
Pest Control	127	2025-02-18	2025-09-18
Fires Safety	108	2025-01-30	2025-09-09
Water Treatment	99	2025-02-19	2025-04-29
Food Handlers Workshop	11	2025-03-21	2025-03-21
Frozen Pie Handling And Baking Process	9	2025-06-16	2025-06-16
Energy Conservation	3	2025-06-16	2025-06-16
Preventive Maintenance Workshop	1	2025-06-16	2025-06-16
Effective Restaurant Management Workshop	1	2025-06-16	2025-06-16

## Stores Training Coverage

Metric	Value
Total Stores	612
Stores Trained	313 (51.1%)
Stores Pending	299 (48.9%)

## Staff Participation Analysis

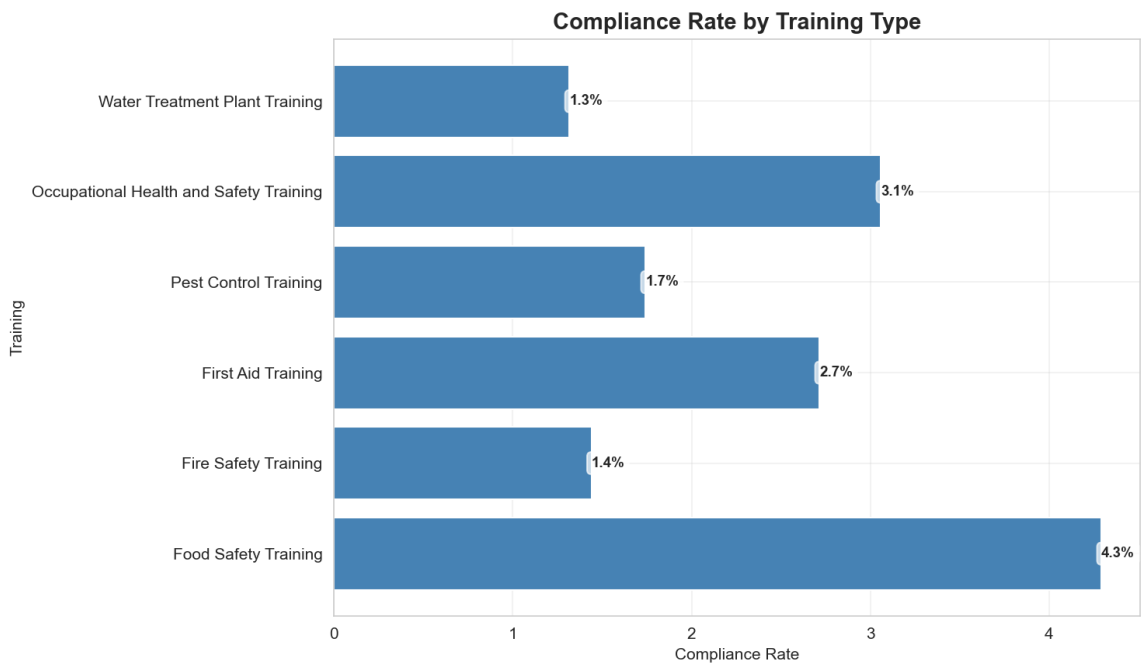
Metric	Value
Eligible Staff	7293
Participated	841 (11.5%)
Not Participated	6452
Participation Rate	11.5%

# Food Safety Compliance Report

Metric	Value
Required to be Tested	7293
Already Tested	313 (4.3%)
Never Tested	6980
Due for Testing	6980

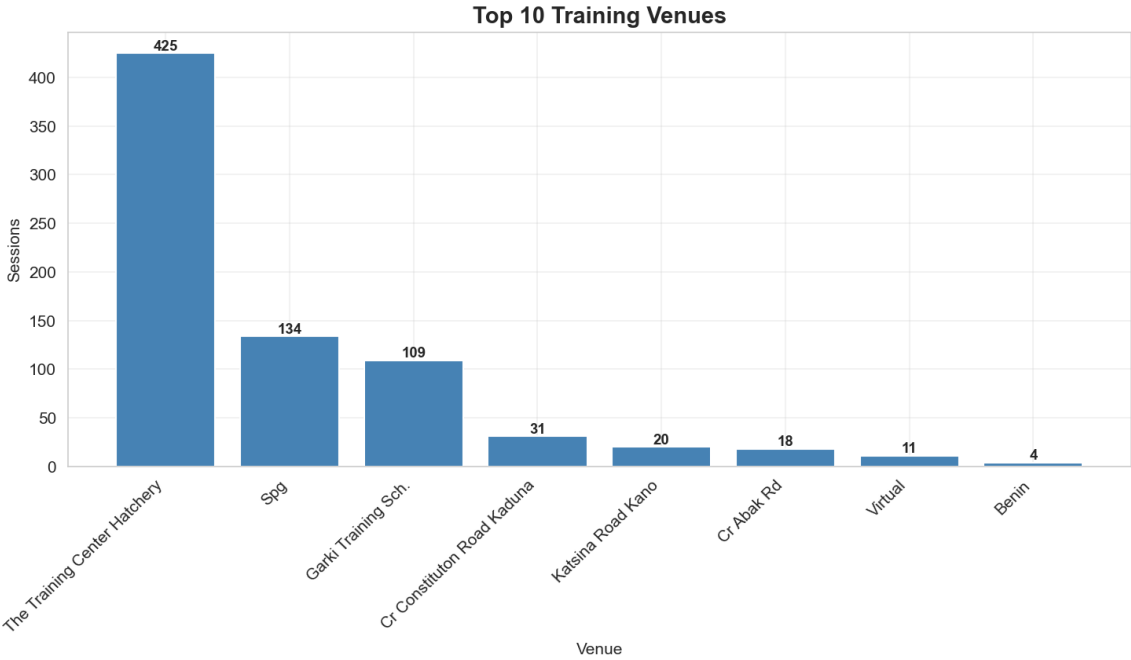
# Compliance Dashboard - All Required Trainings

Training	Trained Staff	Compliance Rate (%)	Overdue
Food Safety Training	313	4.3	0
Fire Safety Training	105	1.4	0
First Aid Training	198	2.7	0
Pest Control Training	127	1.7	0
Occupational Health and Safety Training	223	3.1	0
Water Treatment Plant Training	96	1.3	0



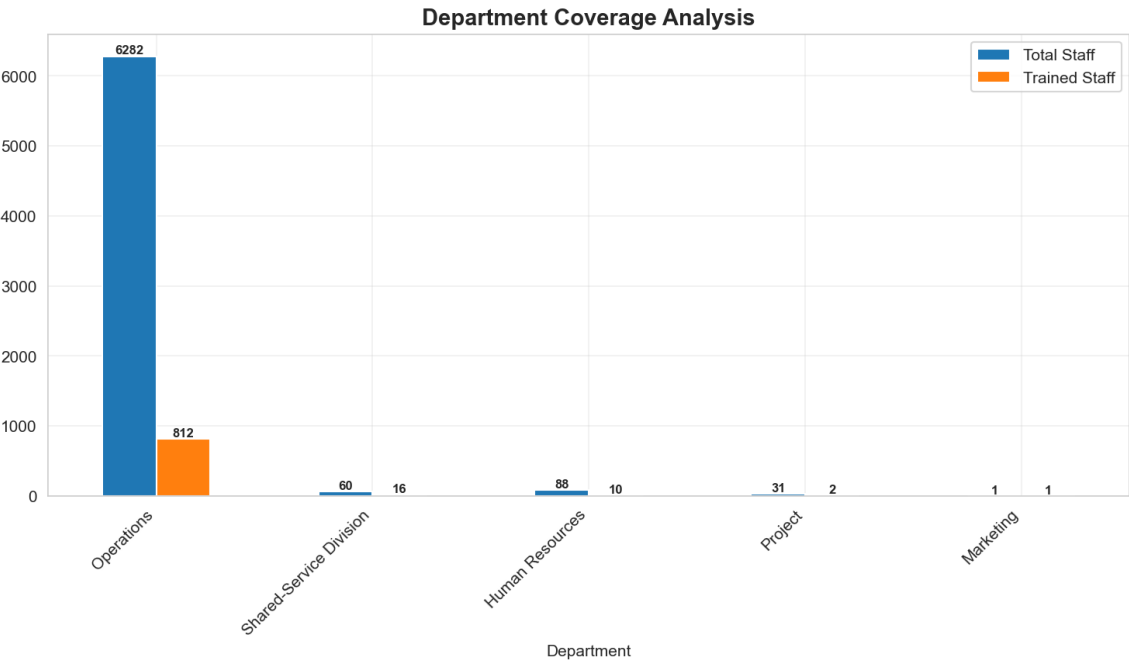
# Training by Venue Analysis

Venue	Sessions	Unique Staff
The Training Center Hatchery	425	276
Spg	134	110
Garki Training Sch.	109	94
Cr Constituton Road Kaduna	31	21
Katsina Road Kano	20	19
Cr Abak Rd	18	18
Virtual	11	11
Benin	4	4

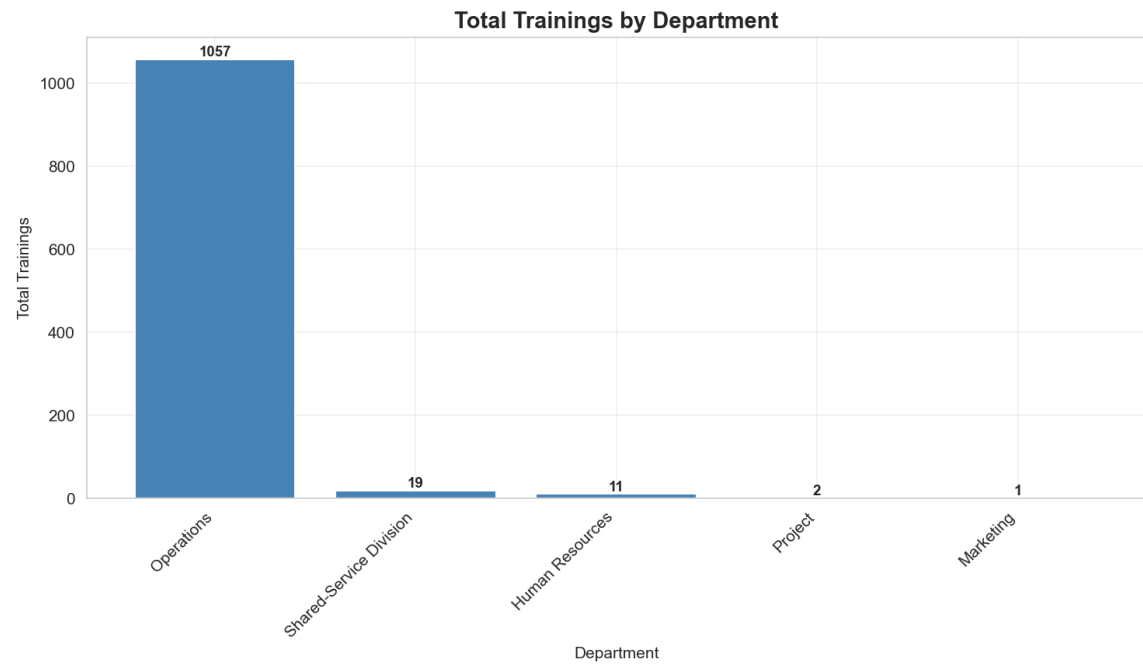


## Department Training Coverage

Department	Total Staff	Trained Staff	Coverage Rate (%)
Operations	6282	812	12.9
Shared-Service Division	60	16	26.7
Human Resources	88	10	11.4
Project	31	2	6.5
Marketing	1	1	100.0



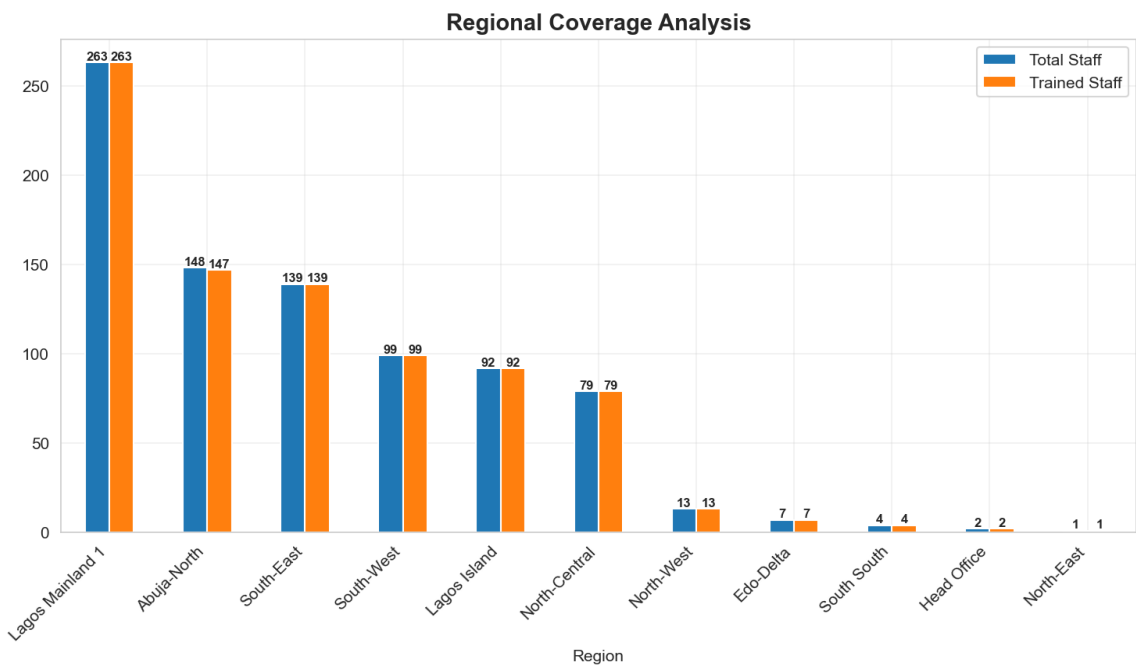
## Trainings by Department



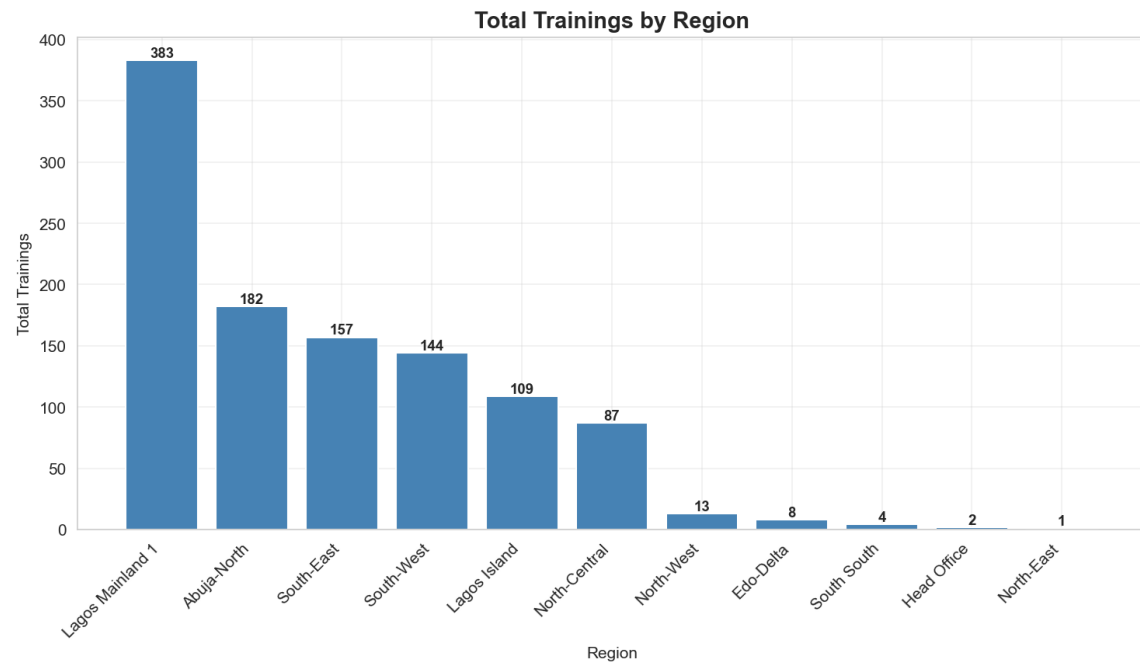


# Regional Training Coverage

Region	Total Staff	Trained Staff
Lagos Mainland 1	263	263
Abuja-North	148	147
South-East	139	139
South-West	99	99
Lagos Island	92	92
North-Central	79	79
North-West	13	13
Edo-Delta	7	7
South South	4	4
Head Office	2	2
North-East	1	1

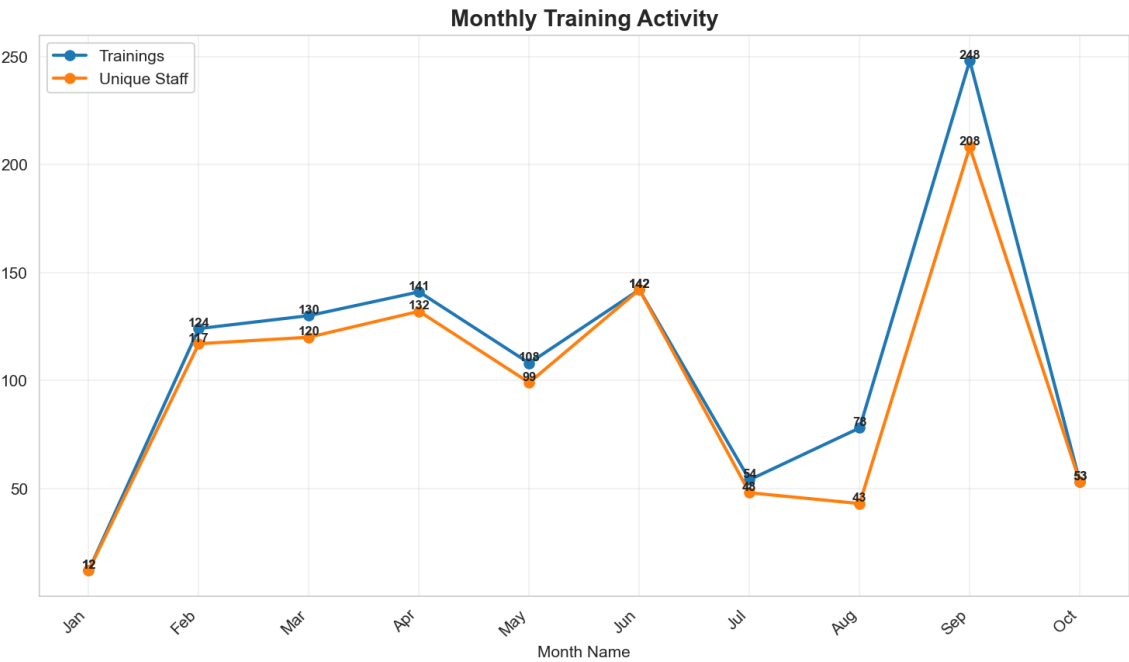


# Trainings by Region



## Monthly Training Trends (2025)

Month	Trainings	Unique Staff
Jan	12	12
Feb	124	117
Mar	130	120
Apr	141	132
May	108	99
Jun	142	142
Jul	54	48
Aug	78	43
Sep	248	208
Oct	53	53



## Staff Yet to be Trained

Total Staff Needing Training: 7293

### *Top Departments Needing Training:*

Department	Staff Count
Operations	6282
CR STORES	384
Human Resources	88
Shared-Service Division	60
PIE EXPRESS KIOSKS	33