

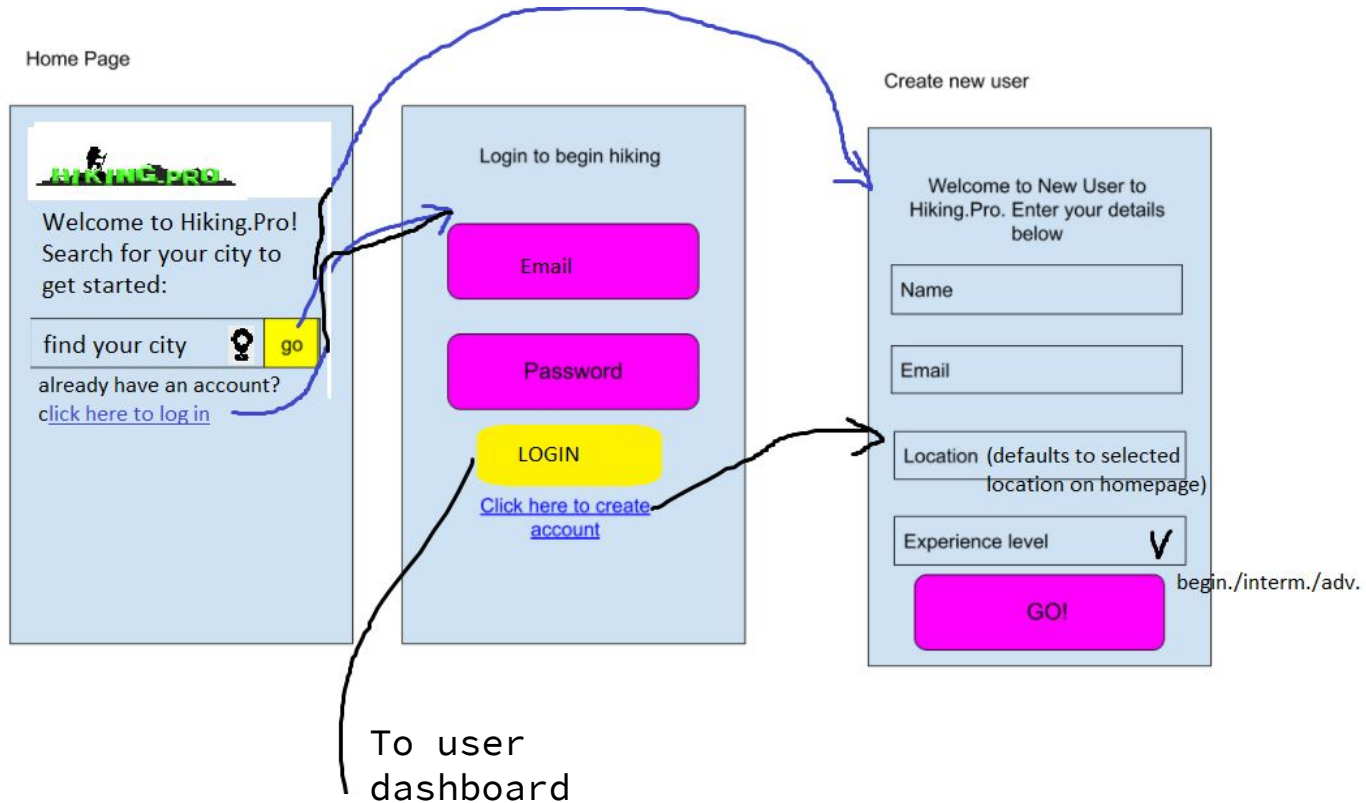
HIKING.PRO PLAN

HIKING.PRO OVERVIEW

In a post quarantine world many of us would like to start exploring again. Hiking.Pro is a hiking app built for users who want to expand their hiking game and explore new trails. It gives you recommendations for nearby trails based off of your location and user recommendations. The more you interact with Hiking.Pro the more points you can earn to compete with other users. Earn enough points and join the ranks of other elite hikers.

Hiking.Pro is more than an app, it's a community where we can meet other hikers and explore new places.

UX/UI WIRE FRAME



UX/UI WIRE FRAME PT 2



Sidebar on
desktop/menu on
mobile

User Dashboard

STATS

Hiking.pro level

amateur hiker

534/1200

Points Earned 534

Completed Trails 78

Hello user!

Search Bar

Suggested trails

Trail 1

Trail 2

Trail 3

Hello user!

Search Bar

Suggested trails

Trail 1 add to favs

location: rate: ★★★★★

difficulty: interactive map

length: COMPLETE

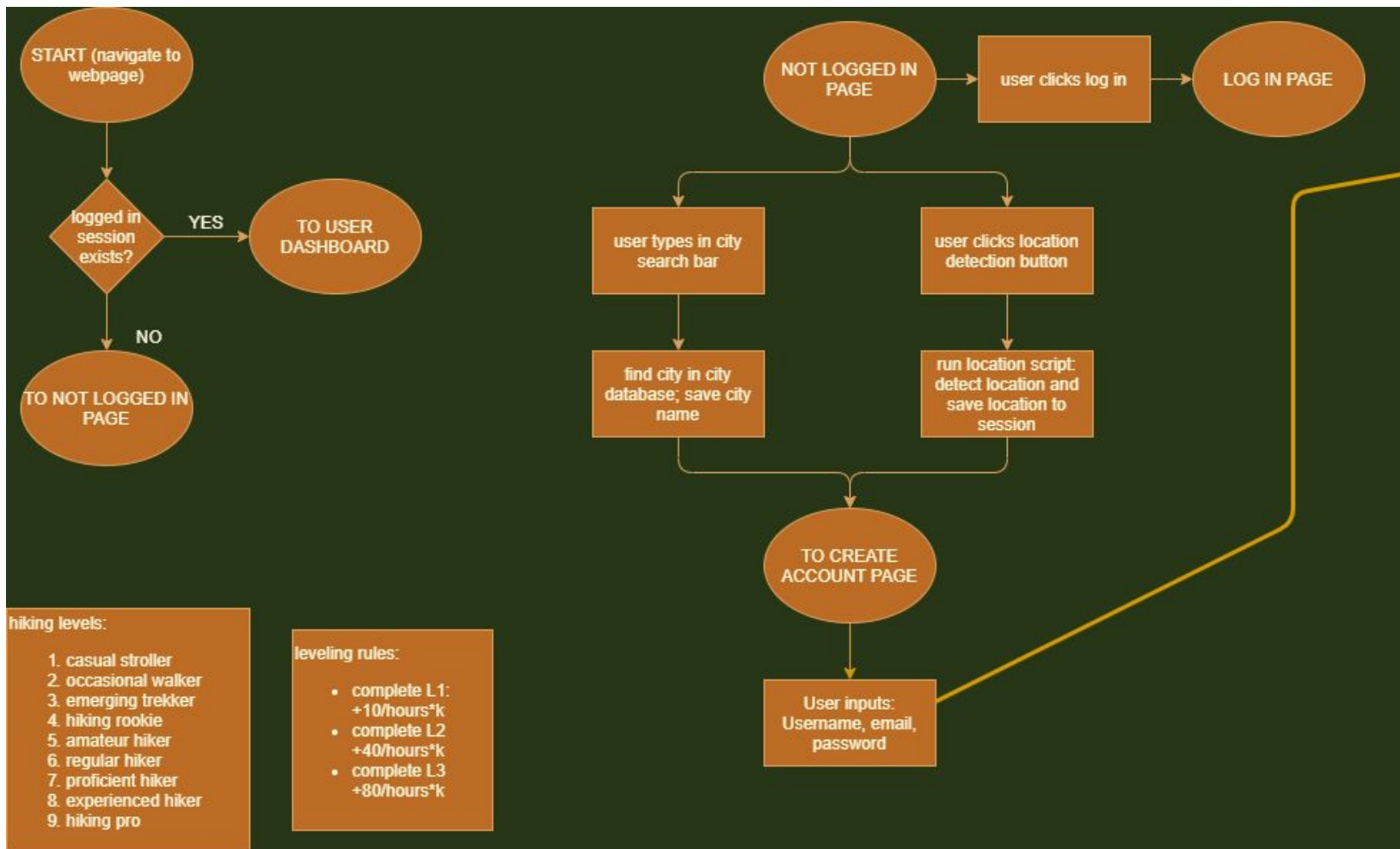
etc. weather forecast

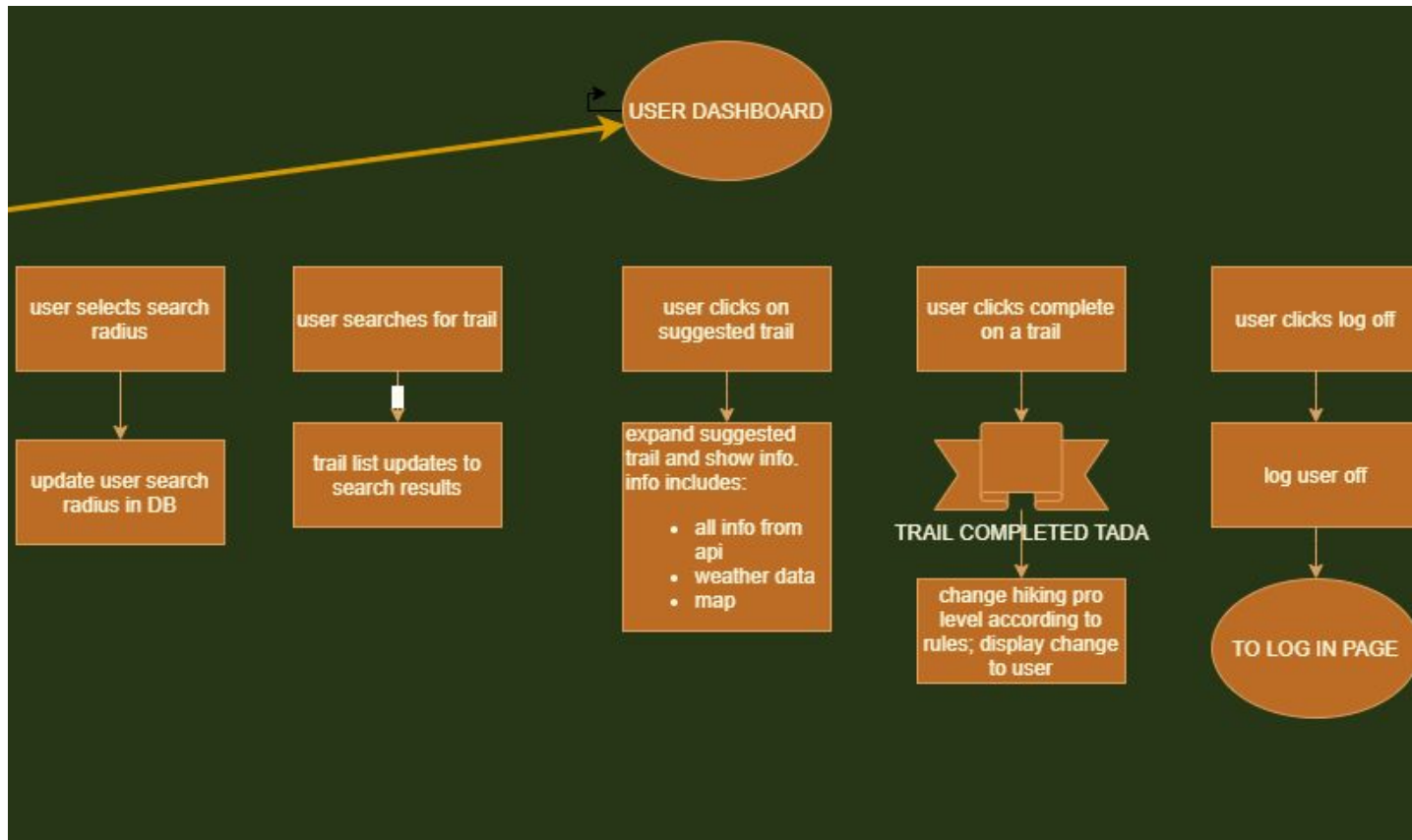
click to
expand

clickable

triggers tada popup modal with
stars and confetti; shows points
change; asks for completion
time and tells if PR is broken

DATA FLOW





HIKING.PRO KANBAN BOARD

The screenshot shows the 'Hiking.Pro Kanban' board within the 'amcourson / Hiking.Pro' repository on GitHub. The board is organized into three columns: 'To do' (2 items), 'In progress' (4 items), and 'Done' (7 items). Each item is a card with a title, a list of tasks, and an assignee. The board is updated yesterday.

Repository: amcourson / Hiking.Pro

Navigation: Code, Issues, Pull requests, Actions, **Projects 1**, Wiki, Security, Insights

Hiking.Pro Kanban
Updated yesterday

Filter cards: [Search bar]

Column	Count	Item	Assignee
To do	2	Build out Trail API calls:	wmccone
		Design Database Structure:	
In progress	4	Keep Kanban up to date -Angelica	amcourson
		Create and keep ReadMe up to date - Angelica	amcourson
		Build React Directory	wmccone
		Look up Google API and work on installation -Angelica	amcourson
Done	7	Hike.pro Overview -Walter	wmccone
		Wireframes- Angelica	wmccone
		Data Flow Chart- Ivan	wmccone
		Breakdown of Roles - Ivan	wmccone
		Deploy initial React app to Heroku - Walter	

WEEK 1: SCHEDULE & TASK BREAKDOWN

	Monday	Tuesday	Wednesday	Thursday	Friday	Saturday	Sunday
Angelica	Research Google Maps API	Test API call	Build out location model	configure API with Trail locations & add to trail search page	API routes / trail search page	Build out Nav	
Ivan	Research API	Build and test trail API	Decide if we need to pivot	Design point structure	Points model	API routes w/ user dashboard	
Walter	Heroku Deployment	Initial User Model Design	API routes & profile page	Research User Authentication	Build out User Authentication	Deploy User Authentication	

WEEK 2: SCHEDULE & TASK BREAKDOWN

	Monday	Tuesday	Wednesday	Thursday	Friday	Saturday	Sunday
			MVP Due			Have functional components completed	
Angelica	Memorial Day	Test map configuration		CSS plan and layout	CSS files for all pages	Apply the CSS to the site	
Ivan	Memorial Day	Test location search page		Search radius functionality	Connect saved trail data to User model	Have the trail search system locked down	
Walter	Memorial Day	Test profile & user Auth		Manifest and caching	Create indexedDB	Have the PWA built out for offline interaction	

WEEK 3: GENERAL SCHEDULE & TASK BREAKDOWN

	Monday	Tuesday	Wednesday	Thursday	Friday	Saturday	Sunday
			Application is ready to present			Have presentation materials ready	
Angelica			Site is fully functional and ready to present			Demo Practice	
Ivan			Gamification system fully built			Breakdown of features and overall design	
Walter			Leaderboard built out			PPT, Elevator pitch	