

Retail Supermarket Analysis

Retail Supermarket Introduction	Year wise sales and profit	Analysis by Region	Top Segments and Subcategories	Geographic presentation of sales ..	Linear and cluster Analysis	Conclusions and Recommendations
---------------------------------	----------------------------	--------------------	--------------------------------	-------------------------------------	-----------------------------	---------------------------------



Project Goals:

- 1) Identify key variables that affect the sales and profit of the Supermarket.
- 2) Give Conclusions/Recommendations to improve the Sales and Profit of the Supermarket.

Info: The Superstore dataset contains the details of sales and profits of the states of the United States.

Analysis on Retail Supermarket

With growing demands and cut-throat competitions in the market, a Retail Supermarket is seeking the knowledge in understanding what works best for them. They would like to understand which products, regions, categories and customer segments they should target or avoid so that their business has more profits.

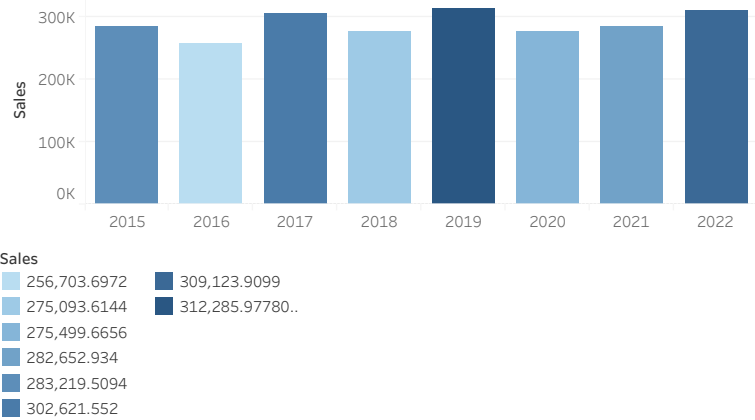
Questions to explore

- How does the sales change during the year?
- How's the sale distribution per region?
- Which segment provides the biggest profit?
- Which type of product (category/subcategory) provides the most profit?

Retail Supermarket Analysis

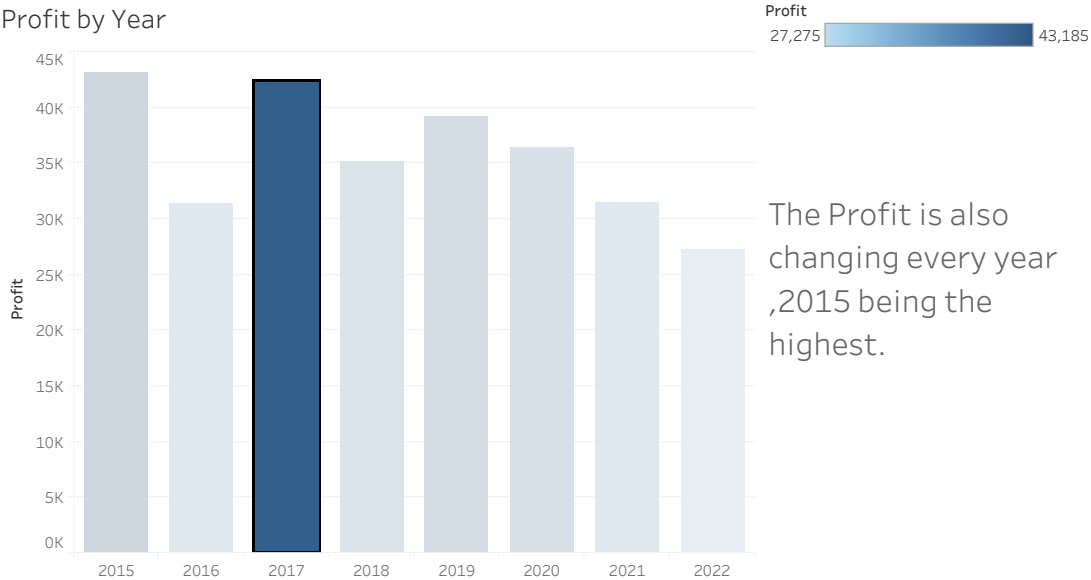
Retail Spuer market Introduction	Year wise sales and profit	Analysis by Region	Top Segments and Subcategories	Geographic presentaion of sales ..	Linear and cluster Analysis	Conclusions and Recommendations
-------------------------------------	-------------------------------	--------------------	-----------------------------------	---------------------------------------	--------------------------------	------------------------------------

Sales by Year



The Sales is changing every year .It doesn't have an inclining pattern.

Profit by Year

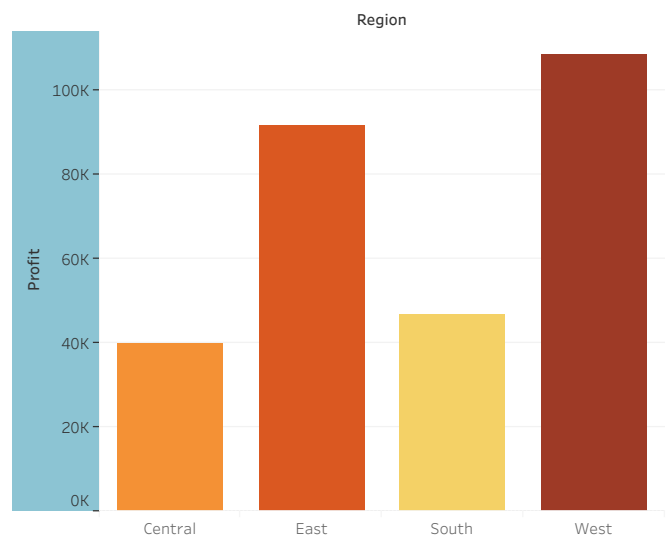


The Profit is also changing every year ,2015 being the highest.

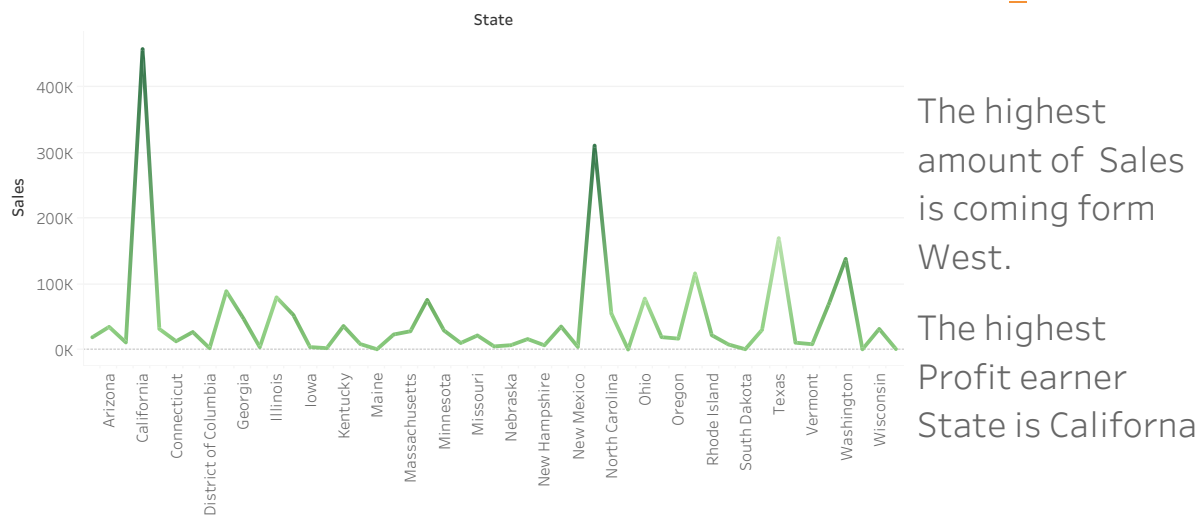
Retail Supermarket Analysis

Retail Spuer market Introduction	Year wise sales and profit	Analysis by Region	Top Segments and Subcategories	Geographic presentaion of sales ..	Linear and cluster Analysis	Conclusions and Recommendations
-------------------------------------	-------------------------------	--------------------	-----------------------------------	---------------------------------------	--------------------------------	------------------------------------

Region wise sales



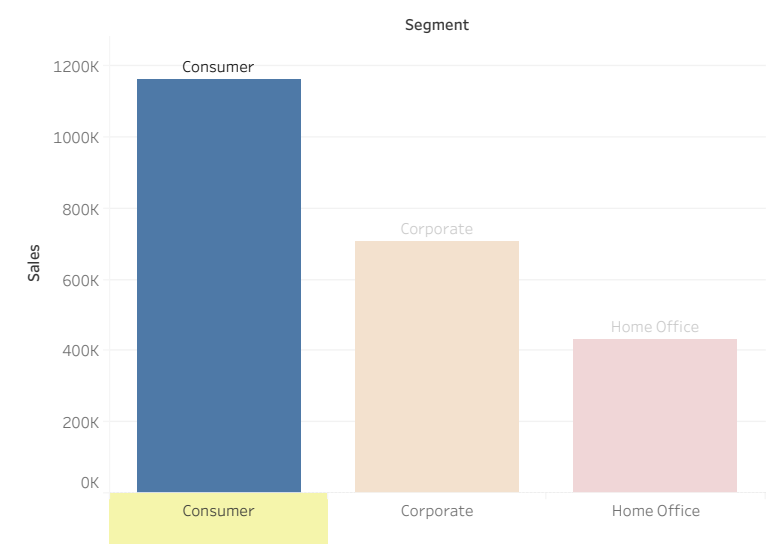
State wise Sales & Profit



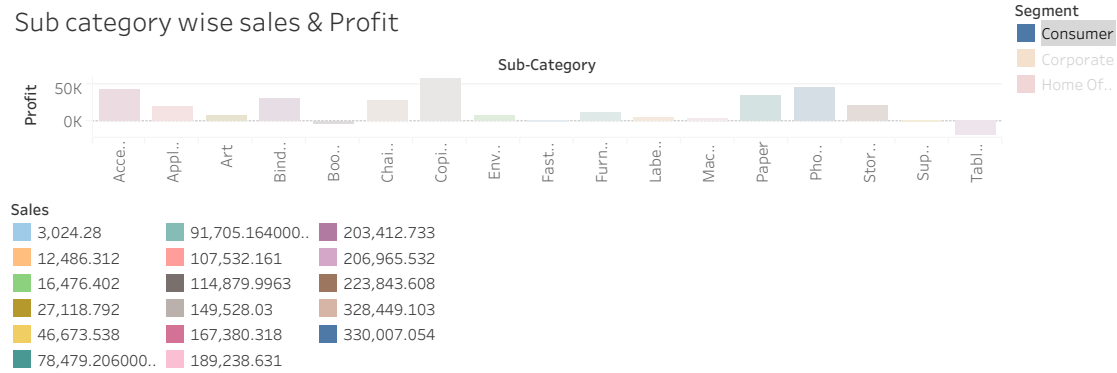
Retail Supermarket Analysis

Retail Spuer market Introduction	Year wise sales and profit	Analysis by Region	Top Segments and Subcategories	Geographic presentaion of sales ..	Linear and cluster Analysis	Conclusions and Recommendations
----------------------------------	----------------------------	--------------------	--------------------------------	------------------------------------	-----------------------------	---------------------------------

Segment Wise Sales



Sub category wise sales & Profit



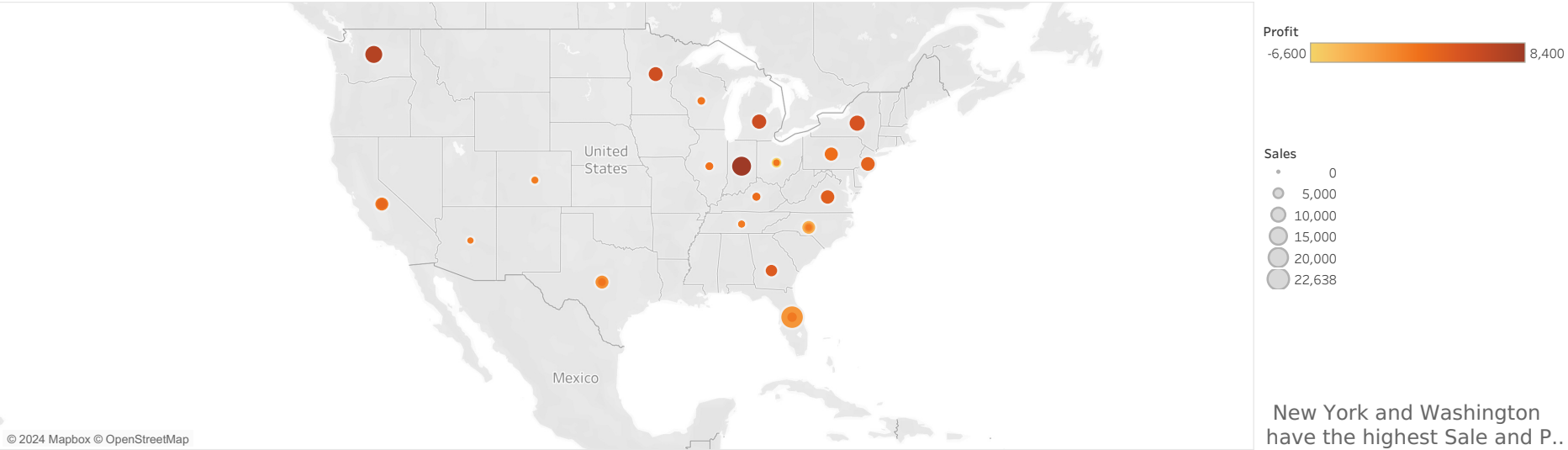
The biggest contibutor segment wise is Consumer Segement .

The highest contributor from Sub category to Sales is Copiers .But there are products like Bookcases,Supplies and Tables that are havi..

Retail Supermarket Analysis

Retail Spuer market Introduction	Year wise sales and profit	Analysis by Region	Top Segments and Subcategories	Geographic presentaion of sales ..	Linear and cluster Analysis	Conclusions and Recommendations
-------------------------------------	-------------------------------	--------------------	-----------------------------------	---------------------------------------	--------------------------------	------------------------------------

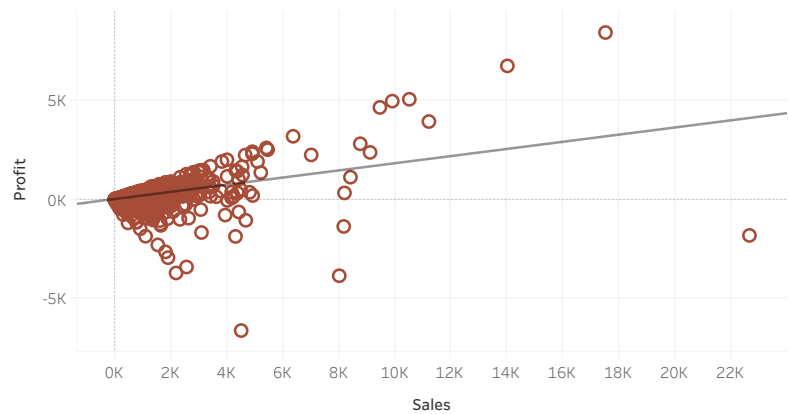
State wise Sale and Profit



Retail Supermarket Analysis

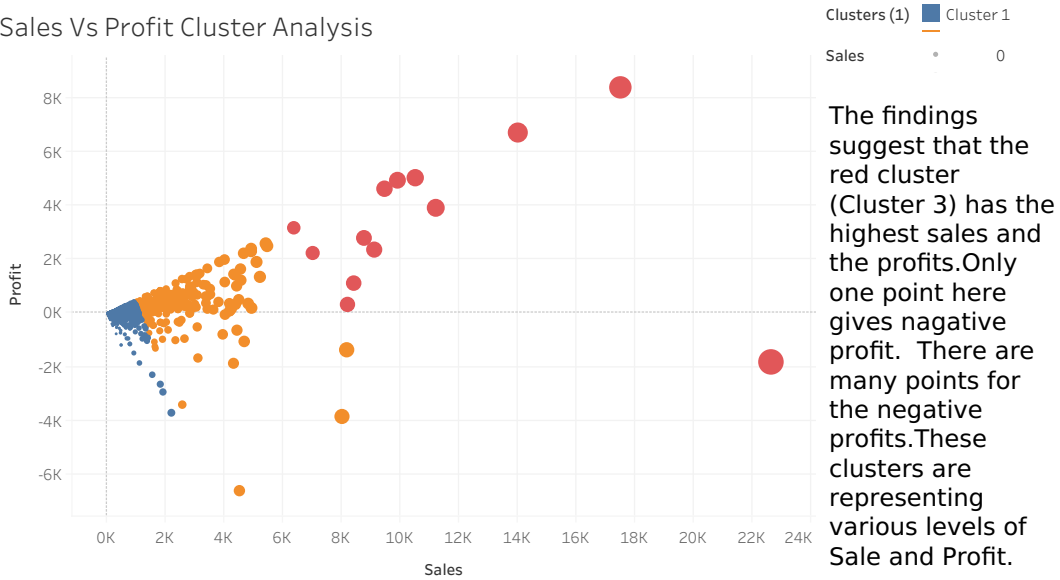
Retail Spuer market Introduction	Year wise sales and profit	Analysis by Region	Top Segments and Subcategories	Geographic presentaion of sales ..	Linear and cluster Analysis	Conclusions and Recommendations
-------------------------------------	-------------------------------	--------------------	-----------------------------------	---------------------------------------	--------------------------------	------------------------------------

Sales Vs Profit



As the sale increases, profit also increases even though there are negative profits.

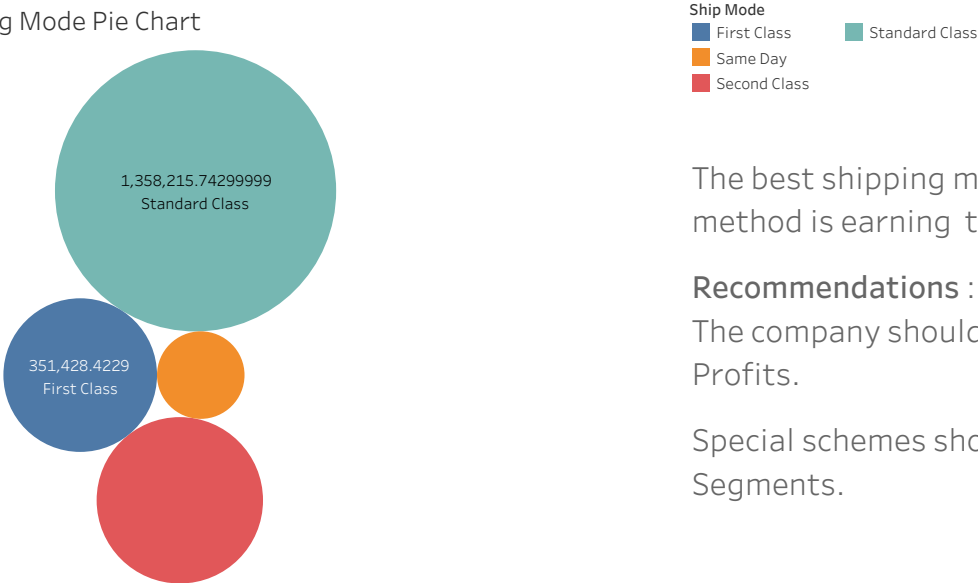
Sales Vs Profit Cluster Analysis



Retail Supermarket Analysis

Retail Spuer market Introduction	Year wise sales and profit	Analysis by Region	Top Segments and Subcategories	Geographic presentaion of sales ..	Linear and cluster Analysis	Conclusions and Recommendations
-------------------------------------	-------------------------------	--------------------	-----------------------------------	---------------------------------------	--------------------------------	------------------------------------

Shipping Mode Pie Chart



The best shipping mode is the Standard Class shipping mode and this method is earning the highest profits.

Recommendations :

The company should focus more of turning the negative Profits to positive Profits.

Special schemes should be brought up to push sales for under performing Segments.