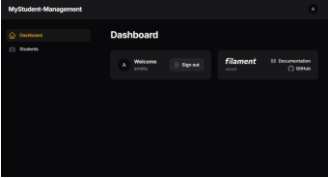
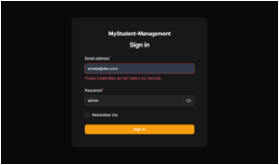
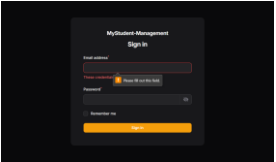
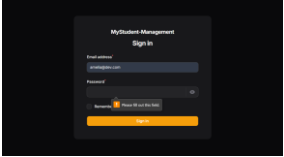
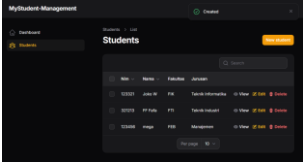
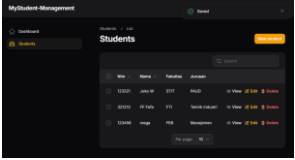
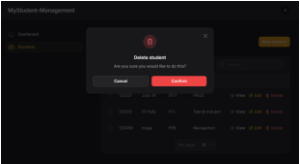
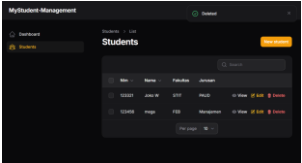


STORY	TC_ID	TEST SUMMARY	ACTION STEP	EXPECTED RESULT	ACTUAL RESULT	STATUS
LOGIN					As a expected	
	LG_001	As a user i want to login with valid credentials	1. Open web app 2. Input username "amelia@dev.com" 3. And Input password "admin123321" 4. User click login button	1. Navigate to Account dashboard 2. Successfully login 3. Showing menu page		PASSED
	LG_002	As a user i want to login with invalid credentials	1. Open web app 2. Input username "amelia@dev.com" 3. And Input password "admin" 4. User click login button	1. Failed login 2. Showing error message "These credentials do not match our records."		PASSED
	LG_003	As a user i want to login without input credentials	1. Open web app 2. Without Input username 3. And Without Input password 4. User click login button	1. Failed login 2. And showing error message "Please fill out this field!"		PASSED
	LG_004	As a user i want to login without input password	1. Open web app 2. Input username "amelia@dev.com" 3. And Without Input password 4. User click login button	1. Failed login 2. And showing error message "Please fill out this field!"		PASSED
CREATE, EDIT, AND DELETE DATA					As a expected	
	DT_001	As a user I want to input data into the website	1. Open web app 2. Login Open Menu Students > And Click Button New Students 3. User add data 4. User click button Create	1.Succes login 2. Add data at menu Students >New Students > Create 3. And showing message "Created."		PASSED
	DT_002	As a user I want to update data into the website	1. Open web app 2. Login Open Menu Students > And Click Edit at menu Action 4. User edit data and click button Save Change	1.Succes login 2. Edit data at menu Students > Click Icon edit > Save Change 3. And showing message "Saved."		PASSED
	DT_003	As a user I want to delete data into the website	1. Open web app 2. Login Open Menu Students > And Click Delete 4. User Confirm delete data and click button Confirm	1.Succes login 2. Delete data at menu Students >Click Icon Delete > Confirm Delete Data Click button Confirm 3. And showing message "Deleted."	 	PASSED