

# SUMMARY

Archive\_Date

31-01-2018

31-03-2021

Case\_Type

All

Specialty\_Name

All



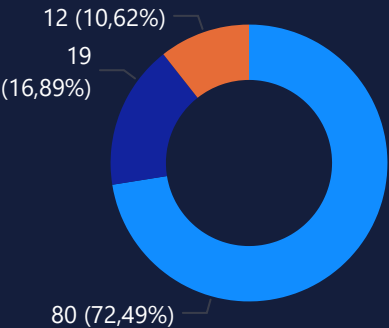
709K

Latest Month Wait List

640K

PY Latest Month Wait List

## Case Type Split

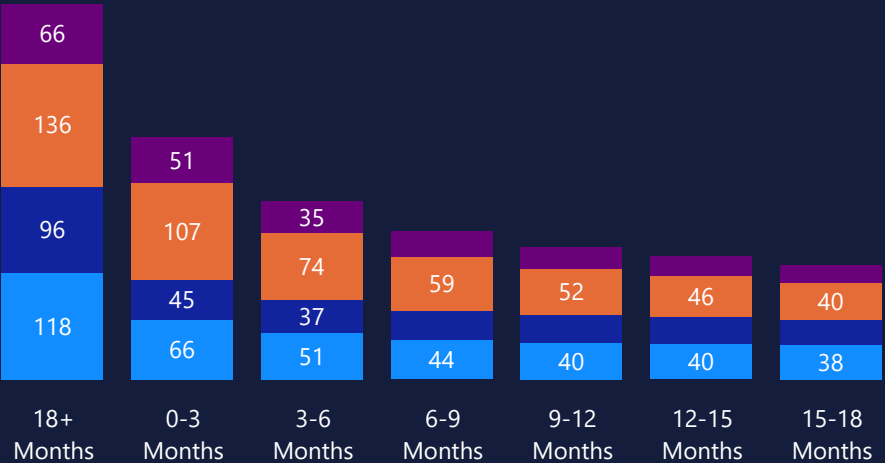


### Case\_Type

- Outpatient
- Day Case
- Inpatient

## Time Band vs Age Profile

Age\_Profile ● 0-15 ● 0-15 ● 16-64 ● 65+



Average

Median

## Top 5 Specialty

Otolaryngology (ENT)

159,44

Paed Orthopaedic

264,45

Paediatric Dermatology

233,15

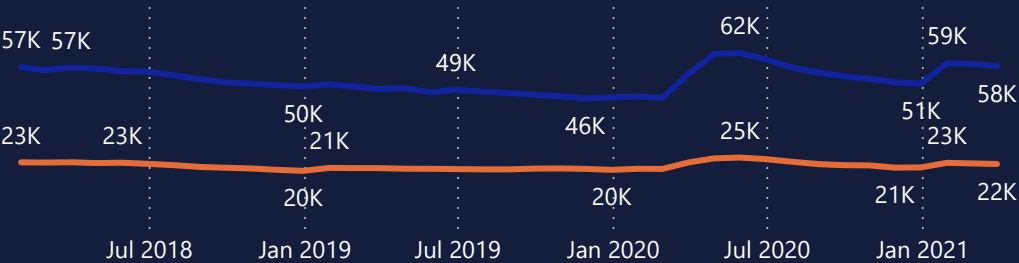
Paediatric ENT

272,15

Paediatric Surgery

163,21

Case\_Type ● Day Case ● Inpatient



## Trend Analysis - Inpatient vs Outpatient

Case\_Type ● Outpatient



# DETAILED VIEW



Archive\_Date

31-01-2018

31-03-2021

Case\_Type

All

Specialty\_Name

All

Age\_Profile

All

Time\_Bands

All

Archive_Date	Day Case	Inpatient	Outpatient	Total
31 de Janeiro de 2018	57267	22937	502482	582686
	57267	22937		80204
0-15	4225	2933		7158
0-3 Months	1378	911		2289
12-15 Months	310	218		528
15-18 Months	253	113		366
18+ Months	338	201		539
3-6 Months	852	732		1584
6-9 Months	617	445		1062
9-12 Months	477	313		790
16-64	32650	13445		46095
0-3 Months	11591	3760		15351
12-15 Months	2063	942		3005
15-18 Months	1459	808		2267
18+ Months	1656	1522		3178
3-6 Months	7239	2824		10063
6-9 Months	4987	2046		7033
Total	2059882	845348	21735739	24640969