

# Credit Card Transition Report

Week\_Start\_Date

All

Sum of Revenue by Qtr

Q3

Q1

Q2

Q4

Interest

7.84M

Amount

45M

Revenue

55M

Count

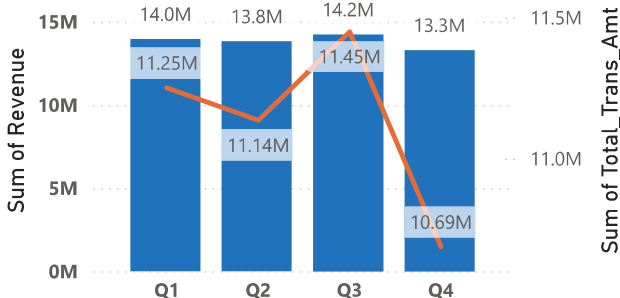
656K

Card_Category	Sum of Revenue	Sum of Total_Trans_Vol	Sum of Interest_Earned
---------------	----------------	------------------------	------------------------

Blue	46139398	581338	64,95,887.74
Gold	2454072	18224	3,73,784.16
Platinum	1135608	7490	1,61,629.05
Silver	5586332	48599	8,12,081.28
Total	55315410	655651	78,43,382.23

Sum of Revenue and Sum of Total\_Trans\_Amt by Qtr

Sum of Revenue Sum of Total\_Trans\_Amt



Count of Client\_Num by Gender

F

M

Average of Client\_Num by Card\_Category

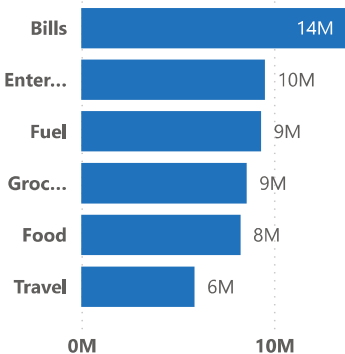
Silver

Blue

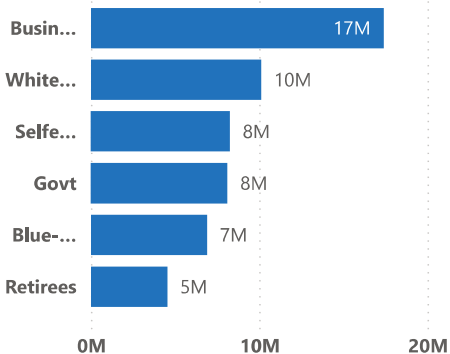
Gold

Platinum

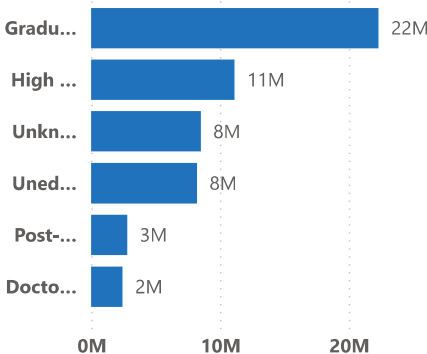
Revenue by Exp Type




Revenue by JobsType



Revenue by EducationType



Revenue by EducationType



Revenue by EducationType

