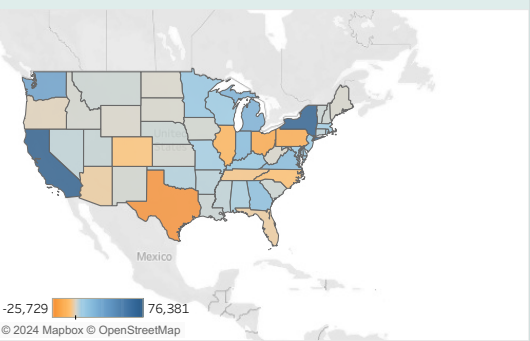


Superstore Dashboard

Total Profit (2014-2017) - \$2,86,397.02

Total Sales (2014-2017) - \$22,97,200.86

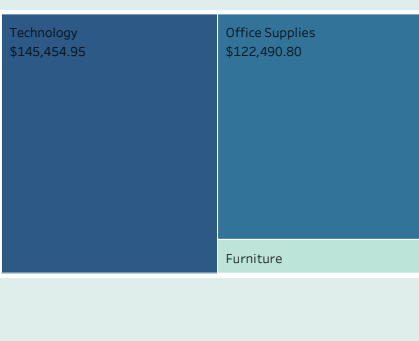
Total Profit per state (2014-2017)



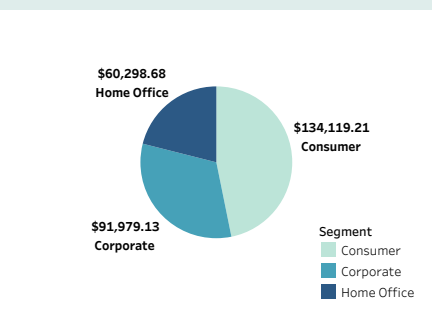
Profit by Region (2014-2017)

Region	Profit
West	108,418
East	91,523
South	46,749
Central	39,706

Profit by Categories



Profit by Segment



Top Most Profitable Products

Product Name	Profit
Canon imageCLASS 2200 ..	\$25,199.93
Fellowes PB500 Electric P..	\$7,753.04
Hewlett Packard LaserJet ..	\$6,983.88
Canon PC1060 Personal L..	\$4,570.93
HP Designjet T520 Inkjet ..	\$4,094.98

Top less Profitable Products

Product Name	Profit
Cubify CubeX 3D Printer D..	-\$8,879.97
Lexmark MX611dhe Mono...	-\$4,589.97
Cubify CubeX 3D Printer T..	-\$3,839.99
Chromcraft Bull-Nose Wo..	-\$2,876.12

Profit by Sub-Categories

