

## Sparkathon 2021 Video Pitch Guidelines

### Purpose:

During the 48-hour Sparkathon, each team will create a short video of their project and upload it to their idea on the website <https://nice.brightidea.com/Sparkathon2021>

At the end of the Sparkathon, the judges will review the videos and decide on the finalists and the winning teams.

This is **your pitch** - you have **maximum 3 minutes** to present:

1. Your team
2. Challenge/need
3. Solution
4. Impact
5. Demo

The videos should be in English.

TIP: Assign 1 team member who will be responsible for the team video.

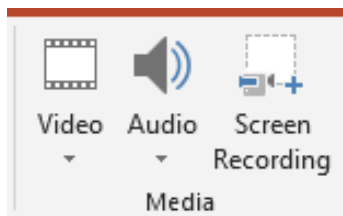
**Only projects with a 3 min video, using the Sparkathon 2021 PPT template, will be considered as completed, and reviewed by the judges.**

**Deadline for submitting videos is Thu July 8<sup>th</sup> (11:59 pm local time)**

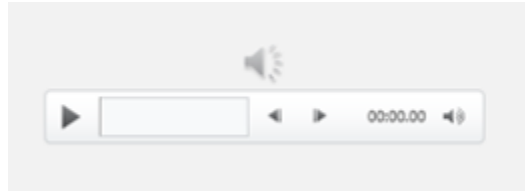
### How to create your video:

Use the **Sparkathon 2021 PowerPoint template** to create your video:

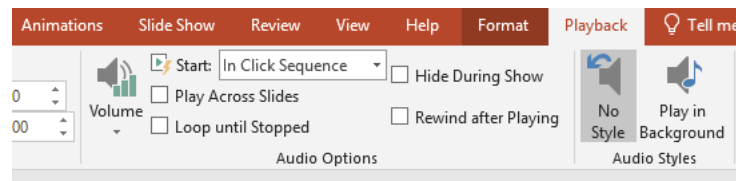
1. The detailed Video Pitch Guidelines and PowerPoint template are attached to the email from July 6<sup>th</sup> - this template is mandatory for all teams.
2. Create your PPT presentation:
  - You need to follow the framework (team, challenge, solution, impact, demo)
  - For your demo, you can record with your phone, or use the Screen Recording option. Go to **Insert** and click on **Screen Recording**:



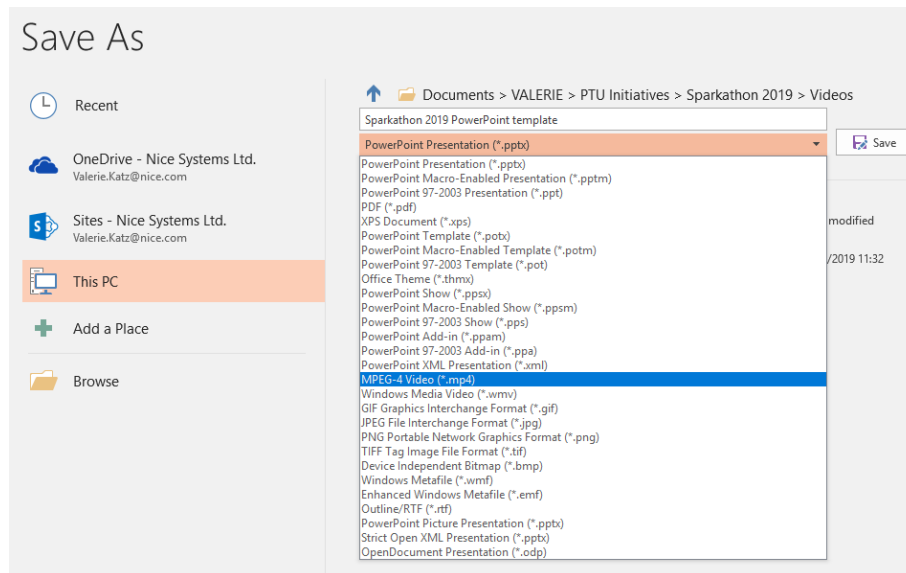
- To add audio/music, go to **Audio** and upload a mp3 file. When uploaded, you should see this image on your slide:



Click on it and go to **Playback** then choose the audio options (for example Start Automatically, Play Across Slides, etc.):



3. When you're done, go to **Save As** and save your PPT as a **mp4** video file:



4. Check the sound of your video.

## How to upload and embed your video:

1. Take your video file (mp4) and go to **Vimeo**: <https://vimeo.com/upload>
2. Log in
3. Email address: **nicesparks@nice.com**
4. Password: **Sparkon2021!**  
TIP: for the password, Copy it here and Paste it in Vimeo
5. Log in with email
6. Click on **Or choose files** (keep the privacy setting as the default):



Drag and drop anywhere to  
upload

 Or choose files

Privacy

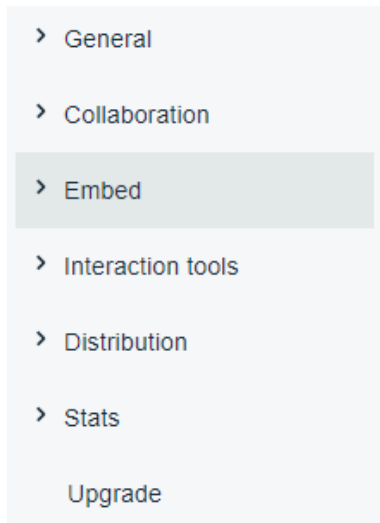
Hide this video from Vimeo



7. Upload your video
8. Once your video is uploaded click on **Upload complete! Go to video**
9. Go to **Settings**:

 **Settings**

10. Choose **Embed** from the left menu:



11. Then **Embed code** from the top right:

**Embed code**

12. **Copy** the Embed code - it should be in the following format:

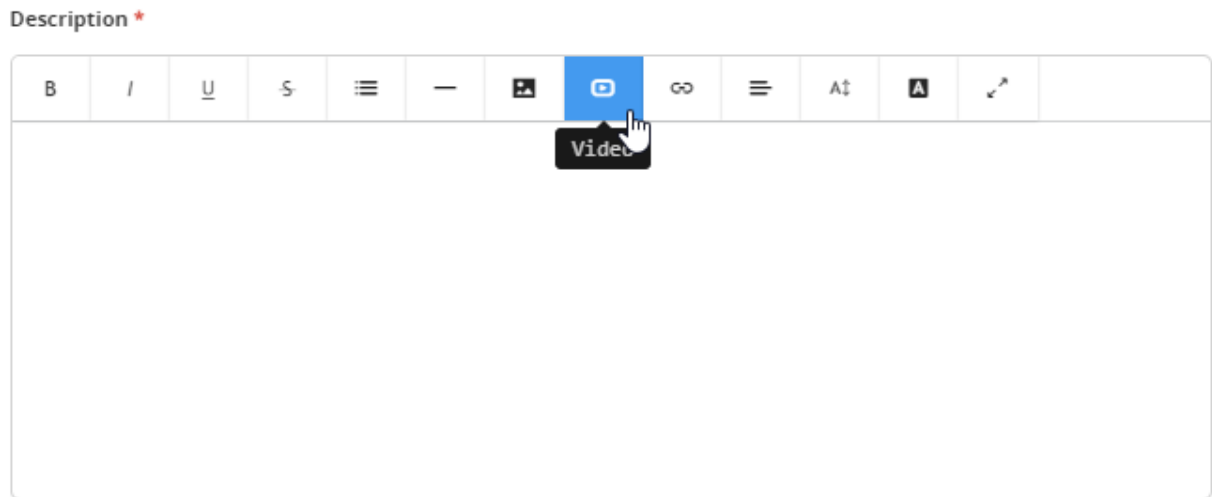
```
<iframe src="https://player.vimeo.com/video/344489057" width="640" height="360"
frameborder="0" allow="autoplay; fullscreen" allowfullscreen></iframe>
```

**Make sure your embedded code contains the phrase “allowfullscreen”**

13. Log out from Vimeo

14. Open your idea in Brightidea <https://nice.brightidea.com/Sparkathon2021>

15. In the **Description**, click on the edit button (little blue pencil on the right) and go to **Video**:



16. **Paste** the embedded code and click on **Insert**:

**Video**✕

---

Video Embed Code or Youtube/Vimeo Link

Insert

Cancel

17. You should be able to see your embedded video

18. Finally, in the **Attachments**, please upload your **team photo**

Questions? [nicesparks@nice.com](mailto:nicesparks@nice.com)

Looking forward to seeing your videos!

Spark On,  
The Sparkathon Team